

Prepared by:

GKI Economic Research Co.

Telephone: +36-1-318-1868

Fax: +36-1-318-4023 E-mail: gki@gki.hu Webpage: www.gki.hu

PO box: 1461, Budapest, Pf. 232.

Prepared by:

Dr. László Molnár Attila Udvardi

Edited by:

Attila Udvardi

Published by:

China-CEE Institute Nonprofit Ltd.

Telephone: +36-1-5858-690 E-mail: office@china-cee.eu Webpage: www.china-cee.eu

Address: 1052, Budapest, Petőfi Sándor utca 11.

Chief Editor:

Dr. Chen Xin

ISBN 978-615-6124-79-1 (pdf)

Cover design:

Brád Grafika

Copyright: China-CEE Institute Nonprofit Ltd.

The reproduction of the study or parts of the study are prohibited.

The findings of the study may only be cited if the source is acknowledged.



HOW THE CEE CITIZENS VIEW CHINA'S DEVELOPMENT IN 2022

-BASED ON HOUSHOLD SURVEYS-

Chief Editor: Chen Xin

CHINA-CEE INSTITUTE

Budapest, December 2022

Contents

Background and key findings	2
2. Survey method	8
3. Changes in China's importance in the world over the last 5 years (Q1)	9
4. The strength of relationship between China and the CEE countries (Q2)	15
5. The evaluation of the possible impact of the Belt and Road Initiative (Q3)	19
6. Contribution of China's influence on Russia-Ukraine peace negotiations (Q4) 24
7. Contribution of China's economic construction capability to the reconstruction	tion of
the war-torn areas (Q5)	29
8. Cross-examination of opinions	34
9. Nonparametric evaluation of relationships	39
10. Grouping countries with cluster analysis	40
11. Country profiles	44
Albania	44
Bosnia-Herzegovina	49
Bulgaria	54
Croatia	59
Czechia	64
Estonia	69
Greece	74
Hungary	79
Latvia	84
Lithuania	89
North Macedonia	94
Montenegro	99
Poland	104
Romania	109
Serbia	114
Slovakia	119
Slovenia	124
Belorussia	129
Appendix Nr. 1. – Technical reports	134
Appendix Nr. 2. – Measuring changes in 2022	149
Appendix Nr. 3. – Comparing the answers of the under 30 years old age	group 153

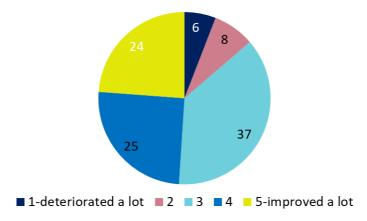
1. Background and key findings

China's trade relations play an increasing role in the Central and Eastern European countries. Citizens of the region's countries are also aware of this fact, but until 2017 there were no available research that reflects the public's views on economic and trade development of the Central and Eastern European countries in connection with China. To bridge over this gap, we and China-CEE Institute Nonprofit Ltd. prepared a study based on household surveys, conducted in 16 countries in the CEE region. After 2017 2018, 2019, 2020 and 2021, this is the 6th time we survey the 16 countries. In April 2019 Greece also joined this cooperation, with increasing the number of countries to 17. Besides that, we also survey Belorussia, which – as an observer country – is also interesting in connection with China's trade relations. Two of the questions asked in the previous years were not asked in 2022, nevertheless, these were replaced by two new questions regarding the ongoing conflict between Ukraine and Russia.

A **substantial proportion** (forty-nine percent) of people in the CEE17 countries thinks that China's importance in the world in the last 5 years improved (according to twenty-four percent, it improved a lot), which means 15 percentage point decrease over 2021. Only fourteen percent considers that it has been deteriorating (six percent thinks that it deteriorated a lot). The remaining is neutral in this question. If the results are transferred to the -100 to +100 scale, the inhabitants of Belorussia, Serbia and Slovenia consider China's importance the most improving (+57, +50 and +46), while inhabitants of Albania and Czechia the less, but still not deteriorating (+1 and +8). The other countries are between +12 and +45. The CEE17 average value is +27, which means 18 points decrease compared to 2021, nevertheless it still indicates a very significant improvement in China's importance in the world. With Belorussia included in the survey, the average is +28 (17 points decrease compared to last year). Compared to 2021, no country could increase its average, Croatia was flat, while all the other countries decreased their values. The countries with the greatest deterioration are Greece and Romania

How has China's importance in the world changed over the last 5 years? (CEE17)

1-deteriorated a lot; 5-improved a lot (distribution of answers %)

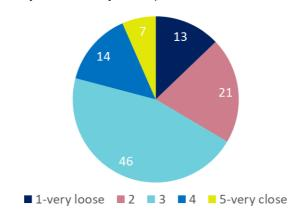


GKI - China-CEE Institute Nonprofit Ltd. survey

Twenty-one percent of people in the CEE17 countries believe that the relationship between China and the region is rather close, while a higher proportion (thirty-four percent) believe that is rather loose. The remaining is neutral in this question. Serbia remains to be the country with far the strongest (just like in 2017, 2018, 2019, 2020 and in 2021). According to the opinion of the inhabitants, in addition to Serbia, the relationship between China and Belorussia is the second, between China and Hungary is the third closest, while the Baltic states indicated the loosest connection (similarly to the last five years) together with North Macedonia. The other countries are rather neutral or negative, with averages between +1 and -20 points. Compared to 2021, the countries with the largest improvement are Belorussia and Croatia, while the countries with the largest deterioration are Hungary and Montenegro.

How strong do you think the relationship between China and your country? (CEE17)

1-very loose; 5-very close (distribution of answers %)

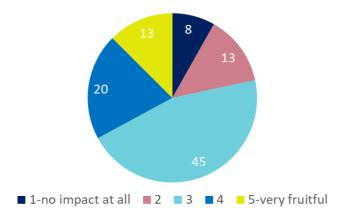


GKI - China-CEE Institute Nonprofit Ltd. survey

Thirty-three percent of people (-3 percentage-point over 2021) in the CEE17 countries (thirty-five percent in the CEE17 + BY) considers the possible impact of the Belt and Road Initiative (which aims to strengthen trade and economic relations between China and CEE countries) in the next 5 years fruitful (thirteen percent considers it very fruitful). On the other hand, thirteen percent calculates with moderate impact (+2 percentage-point over 2021), while only eight percent thinks that this Initiative will have no impact at all (+1 percentage-point over last year). The remaining is neutral in this guestion. On the -100-+100 scale the inhabitants of **Greece consider** the possible impact of the Belt and Road Initiative in the next 5 years the most fruitful (+39 vs. +41 in 2021), followed by Belorussia (+36 vs. +18 in 2021), **Serbia** (+34 vs. +47 in 2021) and **Bulgaria** (+29 vs. +25 in 2021), while inhabitants of Estonia and Lithuania are the most pessimistic in this question (just like in last year). The average value is +8 in the CEE17 (-6 points over 2021), which means a moderately positive than average consideration for the whole surveyed region. Together with Belorussia, the average is +9. Compared to 2021, the country with the greatest improvement is Belorussia, while the country with the greatest deterioration is North Macedonia.

How do you consider the possible impact of the Belt and Road Initiative in the next 5 years, which aims to strengthen trade and economic relations between China and your country?

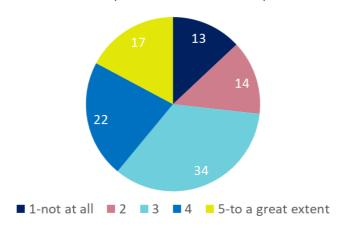
(CEE17) 1-no impact at all; 5-very fruitful (distribution of answers %)



GKI - China-CEE Institute Nonprofit Ltd. survey

Thirty-nine percent of people in the CEE17 countries (same proportion in the CEE17 + BY) considers that China's influence can contribute to Russia-Ukraine peace negotiations (seventeen percent considers it can contribute with a great extent both in the CEE17 and in the CEE17 + BY). On the other hand, twenty-seven percent rate this question negatively (thirteen percent calculates with no impact at all). The remaining is neutral in this question. On the -100-+100 scale the inhabitants of Romania consider the most significantly that China's influence can contribute to Russia-Ukraine peace negotiations (+28), followed by Serbia (+22) and Croatia (+22), while inhabitants of Hungary and Czechia considers it the less. The average value is +8 in the CEE17, which means a positive than average consideration for the whole surveyed region. Together with Belorussia, the average is also +8.

In the context of Russia-Ukraine conflict, how do you think China's influence can contribute to peace negotiations? 1-not at all; 5-to a great extent (distribution of answers %)

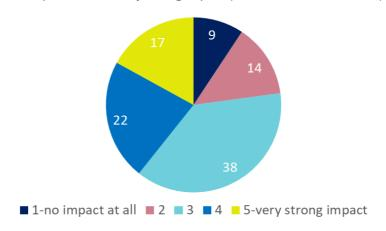


GKI - China-CEE Institute Nonprofit Ltd. survey

Seventeen percent of people in the CEE17 countries (same proportion in the CEE17 + BY) considers that China will have a very strong impact with its construction capability in the reconstruction of the war-torn areas, while other twenty-two percent considers that this impact will be also positive but moderate. On the other hand, twenty-three percent rate this question negatively (nine percent calculates with no impact at all). The remaining is neutral in this question.

After the conflict, with China's economic construction capability, how do you think China's contribution to the reconstruction of the war-torn areas?

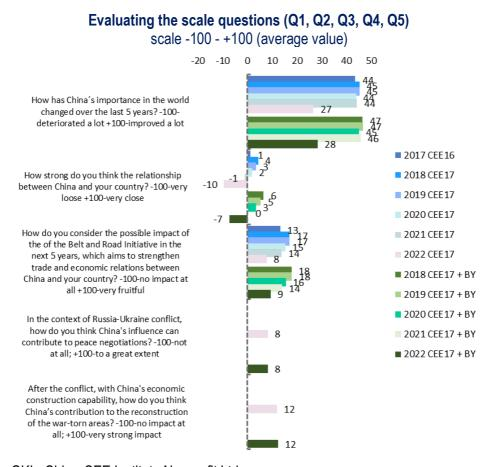
1-no impact at all; 5-very strong impact (distribution of answers %)



GKI - China-CEE Institute Nonprofit Ltd. survey

On the -100-+100 scale the inhabitants of **Slovenia** (+29) consider the strongest impact of China in the reconstruction of the war-torn areas, **followed by Romania** (+26) and **Serbia** (+25), while inhabitants of Lithuania and Albania consider the less impact. **The average value is +12 in the CEE17, which means a positive than average consideration** for the whole surveyed region (together with Belorussia, the average is also +12).

The diagram below shows the CEE averages of the five questions Q1, Q2, Q3, Q4 and Q5 in one graph, which are to be measured on a scale between -100 and +100. All the three CEE17 averages which are comparable with the previous years decreased compared to 2021.



GKI - China-CEE Institute Nonprofit Ltd. survey

2. Survey method

We have conducted primary research, a large-scale survey in the following countries:

- Poland
- Hungary
- Bulgaria
- Croatia
- Serbia
- Albania
- North Macedonia
- Montenegro
- Bosnia-Herzegovina
- Slovakia
- Romania
- Czechia
- Slovenia
- Latvia
- Estonia
- Lithuania
- Greece (participates in the cooperation since April 2019)
- Belorussia (observer country, not involved in the cooperation)

We have created two country groups to calculate averages:

- CEE17 includes the countries which are involved in the classic 17+1 cooperation.
- CEE17 + BY includes all the countries in the survey.

Due to economic considerations, we have made the survey with three different partners: Ipsos, Impetus Research (former GFK) and TNS Kantor. The sample size (1000) was the same in every country, it totalled to 18,000 for the whole region. The survey sample was representative by age, sex, and education. The characteristic of the population in the different countries and the survey possibilities of the partner companies we used 2 different survey methods: CAPI (face-to-face interview) and CAWI (on-line). The technical reports we received from our survey partners are to be found in the Appendix of this study.

We asked the households 5 closed question, all measured on Likert-scale (1-5). Three of the five questions are the same as those asked in previous years, while two questions are new. These were the followings:

- Q1. How has China's importance in the world changed over the last 5 years?
 1-deteriorated a lot; 5-improved a lot
- Q2. How strong do you think the relationship between China and your country?

1-very loose; 5-very close

 Q3. How do you consider the possible impact of the Belt and Road Initiative in the next 5 years, which aims to strengthen trade and economic relations between China and your country?

1-no impact at all; 5-very fruitful

 Q4. In the context of Russia-Ukraine conflict, how do you think China's influence can contribute to peace negotiations? (NEW QUESTION)

1-not at all; 5-to a great extent

Q5. After the conflict, with China's economic construction capability, how
do you think China's contribution to the reconstruction of the war-torn areas?
(NEW QUESTION)

1-no impact at all; 5-very strong impact

3. Changes in China's importance in the world over the last 5 years (Q1)

A substantial proportion (49% percent) of people in the CEE17 countries thinks that China's importance in the world improved in the last 5 years (according to 24%, it improved a lot), which means 15 percentage point decrease over 2021. Only 14% percent considers that it has been deteriorating (6% thinks that it deteriorated a lot). The remaining is neutral in this question.

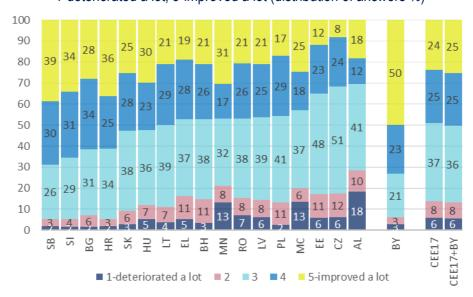
The share of "improved a lot" is the highest in the following countries:

- Serbia 39%,
- Croatia 36%,
- and Slovenia 34%,
- (calculating with 18 countries Belorussia is very significant with 50%),

while the lowest in:

- Czechia 8%,
- and Estonia 12%.

How has China's importance in the world changed over the last 5 years? 1-deteriorated a lot; 5-improved a lot (distribution of answers %)




GKI - China-CEE Institute Nonprofit Ltd. survey



If the results are transferred to the -100 to +100 scale, the inhabitants of Belorussia, Serbia and Slovenia consider China's importance the most improving (+57, +50 and +46), while inhabitants of Albania and Czechia the less, but still not deteriorating (+1 and +8). The other countries are between +12 and +45. The

CEE17

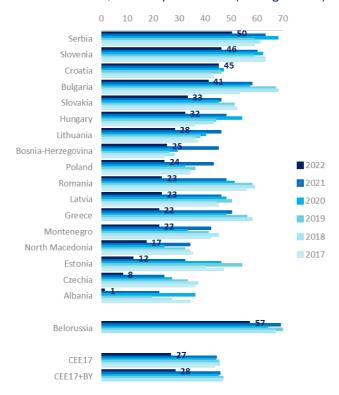


average value is +27, which means 18 points decrease compared to 2021, nevertheless it still indicates a very significant improvement in

China's importance in the world. With Belorussia included in the survey, the average is +28 (17 points decrease compared to last year). Compared to 2021, no country could increase its average, Croatia was flat, while all the other countries decreased their values. The countries with the greatest deterioration are Greece and Romania.

How has China's importance in the world changed over the last 5 years?

-100-deteriorated a lot; +100-improved a lot (average value)



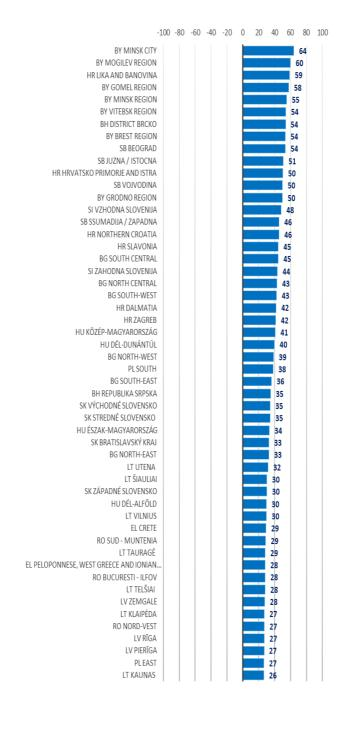
GKI - China-CEE Institute Nonprofit Ltd. survey

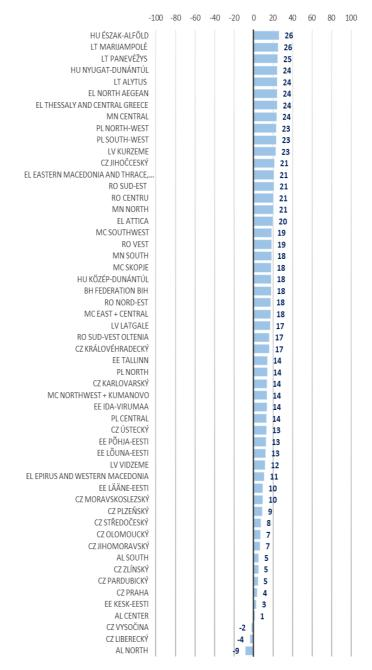
By NUTS2 regions, the TOP regions, which consider China's importance in the world the most improving (six Belorussian, two Serbian, one Bosnian and one Croatian region) are:

- BY Minsk City
- BY Mogilev Region
- HR Lika and Banovina
- BY Gomel Region
- BY Minsk Region
- BY Vitebsk Region
- BH District Brcko
- BY Brest Region
- SB Beograd
- SB Juzna / Istocna

while the lowest and negative averages are two Czech (Vysočina, Liberecký) and one Albanian (North) regions.

How has China's importance in the world changed over the last 5 years? -100-deteriorated a lot; +100-improved a lot (average value)





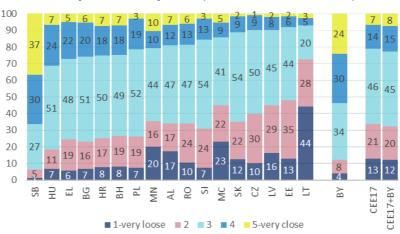
GKI - China-CEE Institute Nonprofit Ltd. survey

4. The strength of relationship between China and the CEE countries (Q2)

21% of people in the CEE17 countries believe that the relationship between China and the region is rather close, while a higher proportion (34%) believe that is rather loose (in the CEE17 + BY countries 23% of total indicated rather close, while 32% rather loose connection). Serbia remains to be the country with far the strongest (just like in 2017, 2018, 2019, 2020 and in 2021) connection. 37% indicated very close (last year 55%), while further 30% indicated close connection in this country (last year 21%).

How strong do you think the relationship between China and your country?

1-very loose; 5-very close (distribution of answers %)



GKI - China-CEE Institute Nonprofit Ltd. survey



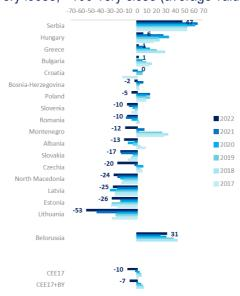
while the Baltic states indicated the loosest connection (similarly to the last five years) together with North Macedonia.

Following the method of transferring the results to a -100+-100 scale, similarly to the previous years, in addition to Serbia (+47), the relationship between China and Belorussia (+31) is the second, and between China and Hungary (+6) is the third closest,



The other countries are rather neutral or negative, with averages between +1 and -20 points. Compared to 2021, the countries with the largest improvement are Belorussia (+7) and Croatia (+4), while the countries with the largest deterioration are Hungary (-21) and Montenegro (-19).

How strong do you think the relationship between China and your country? -100-very loose; +100-very close (average value)



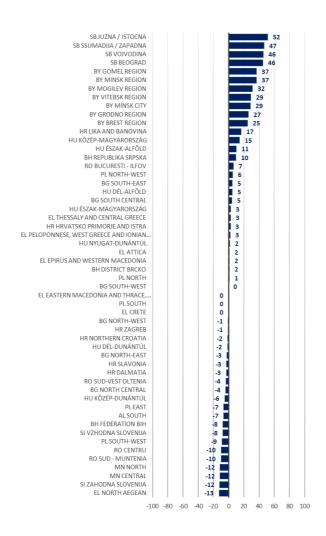
GKI - China-CEE Institute Nonprofit Ltd. survey

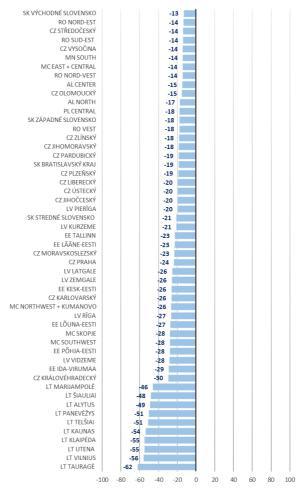
By NUTS2 regions - similarly to 2018, 2019, 2020 and 2021 - the inhabitants of the following **four Serbian regions**

- Ssumadija / Zapadna (very close with +52 on the scale of -100-+100)
- Juzna / Istocna (very close with +47)
- Vojvodina (very close with +46)
- and Beograd (very close with +46)

perceive the strongest connection with China. In addition to the above, seven Belorussian, two Hungarian, one Croatian and one Bosnian region are amongst the TOP15 region in CEE (values between +10 and +37). In the other end of the regional list, there are 10 Lithuanian regions, which indicated very loose connection (between -46 and -62 on the scale of -100-+100).

How strong do you think the relationship between China and your country? -100-very loose; +100-very close (average value)





GKI - China-CEE Institute Nonprofit Ltd. survey

5. The evaluation of the possible impact of the Belt and Road Initiative (Q3)

33% of people (-3 percentage-point over 2021) in the CEE17 countries (35% in the CEE17 + BY) considers the possible impact of the Belt and Road Initiative (which aims to strengthen trade and economic relations between China and CEE countries) in the next 5 years fruitful (13% considers it very fruitful in CEE17 and 14% in CEE17 + BY). On the other hand, 13% calculates with moderate impact (+2 percentage-point over 2021), while only 8% thinks that this Initiative will have no impact at all (+1 percentage-point over last year). The remaining is neutral in this question.

The proportion of those, who considers a very fruitful impact, is the highest in the following countries:

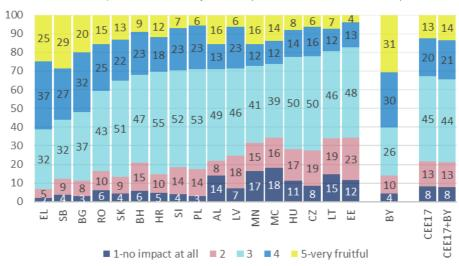
- Serbia (29%),
- Greece (25%),
- and Romania (20%),

while the highest proportion with "no impact at all" was indicated in:

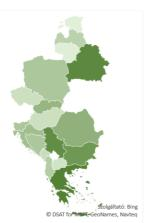
- North-Macedonia (18%),
- and Montenegro (17%).

How do you consider the possible impact of the Belt and Road Initiative in the next 5 years, which aims to strengthen trade and economic relations between China and your country?

1-no impact at all; 5-very fruitful (distribution of answers %)




GKI - China-CEE Institute Nonprofit Ltd. survey



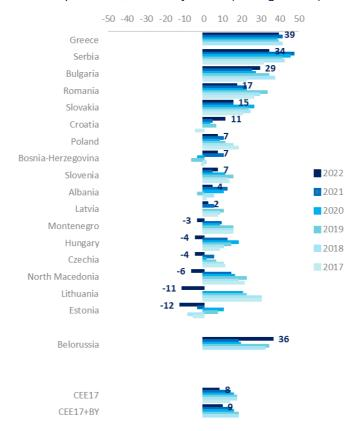
consideration for the whole surveyed region. Together with Belorussia, the average is +9. Compared to 2021, the country with the greatest improvement is Belorussia, while the country with the greatest deterioration is North Macedonia.

On the -100-+100 scale the inhabitants of **Greece consider** the possible impact of the Belt and Road Initiative in the next 5 years **the most fruitful** (+39 vs. +41 in 2021), **followed by Belorussia** (+36 vs. +18 in 2021), **Serbia** (+34 vs. +47 in 2021) and **Bulgaria** (+29 vs. +25 in 2021), while inhabitants of Estonia and Lithuania are the most pessimistic in this question (just like in last year). **The average value is +8 in the CEE17 (-6 points over 2021), which means a slightly positive than average**



How do you consider the possible impact of the Belt and Road Initiative in the next 5 years, which aims to strengthen trade and economic relations between China and your country?

-100-no impact at all; +100-very fruitful (average value)

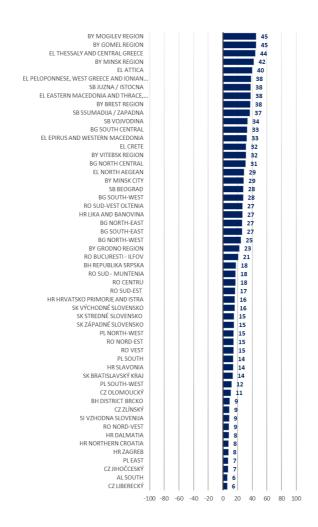


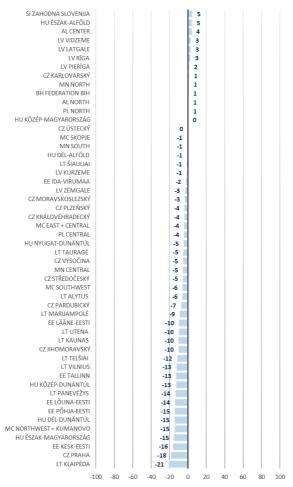
GKI - China-CEE Institute Nonprofit Ltd. survey

By NUTS2 regions, the TOP regions in the CEE countries, which consider the possible impact of the Belt and Road Initiative in the next 5 years will be outstanding fruitful are Mogilev and Gomel regions (Belorussia) with +45 and Thessaly and Central Greece (Greece), with +44 value on the scale of -100-+100. This was followed by other 3 Serbian, 3 Greek and 2 Belorussian regions, with values above +33. At the lower end of the regional list are 8 Baltic, 3 Hungarian, 1 North Macedonian and 1 Czech regions, which do not believe in any impact of this Initiative (values between -12 and -21).

How do you consider the possible impact of the Belt and Road Initiative in the next 5 years, which aims to strengthen trade and economic relations between China and your country?

-100-no impact at all; +100-very fruitful (average value)





GKI - China-CEE Institute Nonprofit Ltd. survey

6. Contribution of China's influence on Russia-Ukraine peace negotiations (Q4)

39% of people in the CEE17 countries (same proportion in the CEE17 + BY) considers that China's influence can contribute to Russia-Ukraine peace negotiations (17% percent considers it can contribute with a great extent both in the CEE17 and in the CEE17 + BY). On the other hand, 27% rate this question negatively (13% percent calculates with no impact at all). The remaining is neutral in this question.

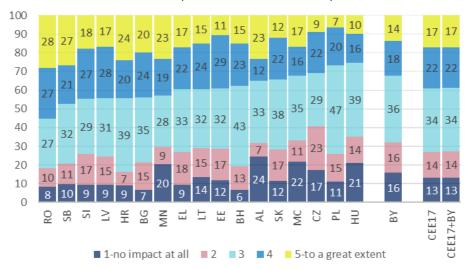
The proportion of those, who considers a great extent, is the highest in the following countries:

- Romania (28%),
- Serbia (27%),
- and Croatia (24%),

while the highest proportion with "no impact at all" was indicated in:

- Albania (24%),
- and North Macedonia (22%).


In the context of Russia-Ukraine conflict, how do you think China's influence can contribute to peace negotiations? 1-not at all; 5-to a great extent (distribution of answers %)



GKI - China-CEE Institute Nonprofit Ltd. survey

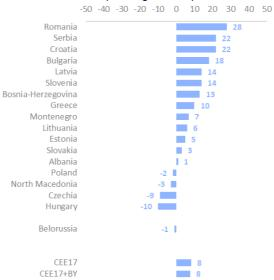


On the -100-+100 scale the inhabitants of Romania consider the most significantly that China's influence can contribute to Russia-Ukraine peace negotiations



(+28), followed by **Serbia** (+22) and **Croatia** (+22), while inhabitants of Hungary and Czechia considers it the less. **The average value is +8 in the CEE17, which means a positive than average consideration** for the whole surveyed region. Together with Belorussia, the average is also +8.

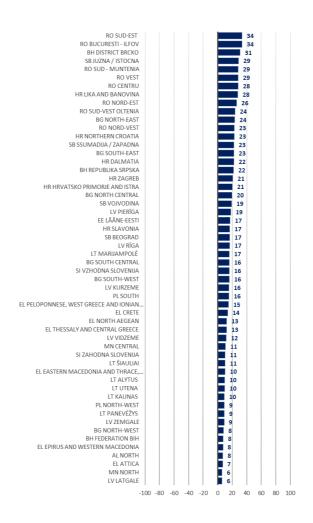
In the context of Russia-Ukraine conflict, how do you think China's influence can contribute to peace negotiations? 1-not at all; 5-to a great extent (average value)

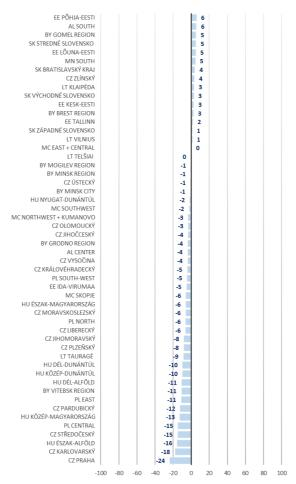


GKI - China-CEE Institute Nonprofit Ltd. survey

By NUTS2 regions, the TOP regions in the CEE countries, which consider that China's influence can contribute on Russia-Ukraine peace negotiations significantly are Sud-Est and Bucuresti – Ilfov (both Romanian) with +34 value on the scale of 100-+100. This was followed by other 4 Romanian, 1 Bosnian, 1 Serbian and 1 Croatian regions, with values above +25. At the lower end of the regional list are 4 Czech, 3 Hungarian, 2 Polish and 1 Belorussian region, which do not believe in Chinese contribution (values between -11 and -24).

In the context of Russia-Ukraine conflict, how do you think China's influence can contribute to peace negotiations? 1-not at all; 5-to a great extent (average value)





GKI - China-CEE Institute Nonprofit Ltd. survey

7. Contribution of China's economic construction capability to the reconstruction of the war-torn areas (Q5)

17% percent of people in the CEE17 countries (same proportion in the CEE17 + BY) considers that China will have a very strong impact with its construction capability in the reconstruction of the war-torn areas, while other 22% percent considers that this impact will be also positive but moderate. On the other hand, 23% percent rate this question negatively (9% percent calculates with no impact at all). The remaining is neutral in this question.

The proportion of those, who consider a very strong impact, is the highest in the following countries:

Romania (26%),

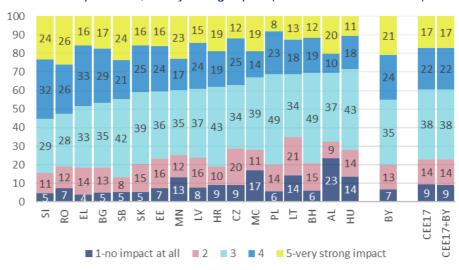
- Serbia (24%),
- and Slovenia (24%),

while the highest proportion with "no impact at all" was indicated in:

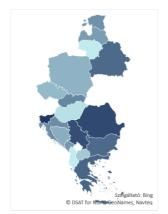
- Albania (23%),
- and North Macedonia (17%).

After the conflict, with China's economic construction capability, how do you think China's contribution to the reconstruction of the war-torn areas?

1-no impact at all; 5-very strong impact (distribution of answers %)




GKI - China-CEE Institute Nonprofit Ltd. survey



Romania (+26) and **Serbia** (+25), while inhabitants of Lithuania and Albania consider the less impact.

On the -100-+100 scale the inhabitants of **Slovenia** (+29) consider the strongest impact of China in the reconstruction of the war-torn areas, followed by



The average value is +12 in the CEE17, which means a positive than average consideration for the whole surveyed region (together with Belorussia, the average is also +12).

After the conflict, with China's economic construction capability, how do you think China's contribution to the reconstruction of the war-torn areas?

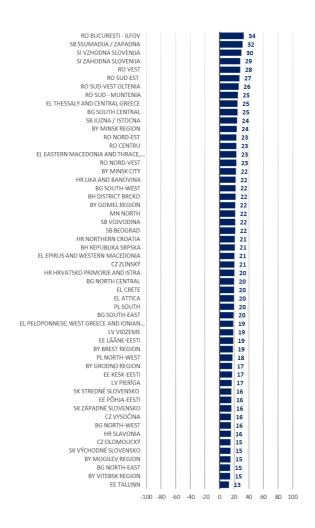
1-no impact at all; 5-very strong impact (average value)



GKI - China-CEE Institute Nonprofit Ltd. survey

By NUTS2 regions, the TOP region in the CEE countries, which considers the strongest impact of China in the reconstruction of the war-torn areas are Bucuresti – Ilfov (Romanian) with +34 and Ssumadija / Zapadna (Serbian) with +32 value on the scale of -100-+100. This was followed by 2 Slovenian and other 3 Romanian regions, with values above +25. At the lower end of the regional list are 2 Hungarian, 1 Czech, 1 Albanian and 1 Lithuanian region, which consider the less impact (values between -10 and -14).

After the conflict, with China's economic construction capability, how do you think China's contribution to the reconstruction of the war-torn areas? 1-no impact at all; 5-very strong impact (average value)





GKI - China-CEE Institute Nonprofit Ltd. survey

8. Cross-examination of opinions

The six surveys in a row makes it possible to examine the relationship between the general opinion of the certain questions, in terms of those questions, where we were able to form symmetrical indices. These are Q1, Q2 and Q3.

The "How strong do you think the relationship between China and your country?" gives us the possibility to create country groups with close, neutral, and loose relationship. Based on the six-year (in terms of Greece and Belorussia five-year) averages, all the surveyed countries were classified into these three categories as follows:

- Close connection: Q2 average is between +14 and +54. Five countries were included in this group:
 - Serbia
 - Belorussia
 - Hungary
 - Greece
 - Montenegro
- Neutral connection: Q2 average is between -5 and +8. Eight countries were included in this group:
 - Poland
 - Bulgaria
 - Bosnia-Herzegovina
 - Czechia
 - o Croatia
 - Albania
 - o Romania
 - Slovenia
- Loose connection: Q2 average is between -9 and -31. The remaining five countries were grouped here:
 - Slovakia
 - North Macedonia
 - o Estonia
 - Latvia
 - o Lithuania

The calculations clearly show that the stronger the relationship with China, the judgement of improvement of China in the world in the last 5 years is more significant (in this case the "close" group is far above the two others). The countries with close connection consider the possible impact of the Belt and Road Initiative in the next 5 years much fruitful than the representatives of the "neutral" and the "loose" groups.

Connection between the strength of relationship between China and countries and other index questions (Q1, Q3) scale -100 - +100 (average value)

Groups How strong do you think the relationship between China and your country?	How has China's importance in the world changed over the last 5 years? -100- deteriorated a lot; +100- improved a lot	How do you consider the possible impact of the new Silk Road Initiative in the next 5 years, which aims to strengthen trade and economic relations between China and your country? -100-no impact at all; +100-very fruitful
Close	50	25
Neutral	39	11
Loose	41	11

GKI - China-CEE Institute Nonprofit Ltd. survey; Notice: Based on six years data.

The above results are also confirmed by the correlation coefficient. In all cases the correlation is significant at the 0.01 level (2-tailed). Between Q2 and the examined questions, there is a medium correlation, with significant relationship.

Correlation between Q2 and Q1, Q3

		Q1	Q3
Strength of the relationship	Pearson Correlation	0,478	0,580
between China and your country	Sig. (2-tailed)	0,000	0,000

GKI - China-CEE Institute Nonprofit Ltd. survey; Notice: Based on six years data.

We have also created country groups of the question "How do you consider the possible impact of the Belt and Road Initiative in the next 5 years, which aims to strengthen trade and economic relations between China and your country?". The three groups are fruitful, slightly fruitful, and neutral. Based on the six-years average, the countries were classified into these three categories as follows:

- Fruitful: Q3 average is between +21 and +40. Six countries were included in this group:
 - Serbia
 - Greece
 - Bulgaria
 - Belorussia
 - Romania
 - Slovakia

¹ Belorussia do not participate in this cooperation, thus the question in this country was the following: "Have you ever heard about the cooperation between China and the Central and Eastern European countries (17+1)?"

- Slightly fruitful: Q3 average is between +10 and +15. Six countries were included in this group:
 - Lithuania
 - North Macedonia
 - Poland
 - Slovenia
 - Montenegro
 - Hungary
- Neutral: Q3 average is between -2 and +5. The remaining six countries were grouped here:
 - o Latvia
 - Albania
 - Czechia
 - Croatia
 - Bosnia-Herzegovina
 - Estonia

Those countries which consider the possible impact of the Belt and Road Initiative in the next 5 years fruitful, evaluate the relationship with China closer and rate China's importance in the world in the last 5 years much improving, than those countries which are in the "slightly fruitful" and in the "neutral" groups. This difference between the "fruitful" group and the other two groups (slightly fruitful and neutral) decreased in 2022 in case of every index question compared (Q1, Q2).

Connection between the consideration of the possible impact of the Silk Road Initiative and other index questions (Q1, Q2) scale -100 - +100 (average

value)						
Groups How do you consider the possible impact of the new	How has China's importance in the world changed over the last 5 years? -100- deteriorated a lot; +100- improved a lot	How strong do you think the relationship between China and your country? -100-very loose; +100-very close				
Silk Road Initiative in the next 5 years, which aims to Fruitful strengthen trade and	54	15				
economic relations between China and your country? Slightly fruitful	34	-8				
Neutral	40	-2				

GKI - China-CEE Institute Nonprofit Ltd. survey; Notice: Based on six years data.

The above results are also confirmed by the correlation coefficient. In all cases the correlation is significant at the 0.01 level (2-tailed). Between Q3 and all the examined questions, there is a medium correlation, with significant relationship.

Correlation between Q3 and Q1, Q2

		Q1	Q2
Consideration of the possible impact of the new Silk Road Initiative in the next 5 years, which	Pearson Correlation	0,596	0,580
aims to strengthen trade and economic relations between China and country	Sig. (2-tailed)	0,000	0,000

GKI - China-CEE Institute Nonprofit Ltd. survey; Notice: Based on six years data.

9. Nonparametric evaluation of relationships

To control our results, we have made a statistical test (analysis of variance) on the results of the 6-year survey. To this end, we have analysed the changes between the years in the averages. The tests confirm the robustness of the results.

Descriptives

							nfidence for Mean		
				Std.	Std.	Lower	Upper		
		N	Mean	Deviation	Error	Bound	Bound	Minimum	Maximum
q1	2017	16	43,50	10,783	2,696	37,75	49,25	24	63
	2018	18	46,50	13,268	3,127	39,90	53,10	27	68
	2019	18	46,72	14,311	3,373	39,61	53,84	19	72
	2020	18	45,06	13,068	3,080	38,56	51,55	24	68
	2021	18	45,61	12,382	2,918	39,45	51,77	22	69
	2022	18	28,28	14,950	3,524	20,84	35,71	1	57
	Total	106	42,59	14,502	1,409	39,80	45,39	1	72
q2	2017	16	1,19	20,436	5,109	-9,70	12,08	-26	52
	2018	18	6,44	22,089	5,206	-4,54	17,43	-27	51
	2019	18	5,33	20,759	4,893	-4,99	15,66	-26	52
	2020	18	3,33	21,409	5,046	-7,31	13,98	-28	61
	2021	18	,33	22,891	5,395	-11,05	11,72	-42	63
	2022	18	-7,28	21,924	5,168	-18,18	3,63	-53	47
	Total	106	1,57	21,588	2,097	-2,59	5,72	-53	63
q3	2017	16	13,31	11,609	2,902	7,13	19,50	-5	31
	2018	18	17,83	14,758	3,478	10,49	25,17	-8	42
	2019	18	17,94	14,010	3,302	10,98	24,91	-6	41
	2020	18	15,50	12,931	3,048	9,07	21,93	-3	45
	2021	18	13,89	13,132	3,095	7,36	20,42	-3	47
	2022	18	9,33	16,070	3,788	1,34	17,32	-12	39
	Total	106	14,66	13,858	1,346	11,99	17,33	-12	47

ANOVA

		Sum of		Mean		
		Squares	df	Square	F	Sig.
q1	Between Groups	4556,612	5	911,322	5,200	,000
	Within Groups	17526,944	100	175,269		
	Total	22083,557	105			
q2	Between Groups	2177,545	5	435,509	,931	,464
	Within Groups	46756,493	100	467,565		
	Total	48934,038	105			
q3	Between Groups	938,614	5	187,723	,976	,436
	Within Groups	19225,160	100	192,252		
	Total	20163,774	105			

10. Grouping countries with cluster analysis

According to the 2022 results we have grouped the countries along the five questions with the analytical method of cluster analysis. After grouping, we described each group's characteristics.

The statistical program (SPSS) created 4 country groups along the Q1-Q5 averages:

- 1. Latvia, Lithuania, Estonia, North Macedonia
- 2. Belorussia, Serbia
- 3. Albania, Montenegro, Hungary, Poland, Czechia
- 4. Romania, Bulgaria, Greece, Slovakia, Slovenia, Croatia, Bosnia-Herzegovina

Cluster memberships of CEE countries



Cluster Membership						
Case Number	country	Cluster	Distance			
1	Albania	3	19,168			
2	Belorussia	2	14,688			
3	Bosnia- Herzegovina	4	18,139			
4	Bulgaria	4	15,049			
5	Croatia	4	16,546			
6	Czechia	3	16,553			
7	Estonia	1	13,297			
8	Greece	4	25,571			
9	Hungary	3	23,022			
10	Latvia	1	15,225			
11	Lithuania	1	24,583			
12	Montenegro	3	13,907			
13	North Macedonia	1	12,442			
14	Poland	3	10,733			
15	Romania	4	18,487			
16	Serbia 2		14,688			
17	Slovakia	4	17,782			
18	Slovenia	4	19,915			

GKI - China-CEE Institute Nonprofit Ltd. survey

ANOVA

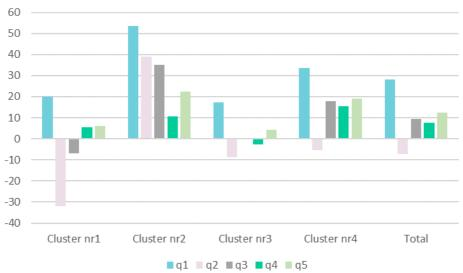
	Cluste	r	Error			
	Mean Square	df	Mean Square	df	F	Sig.
q1	778,066	3	104,672	14	7,433	,003
q2	2255,794	3	100,302	14	22,490	,000
q3	1098,798	3	78,115	14	14,066	,000
q4	327,862	3	72,172	14	4,543	,020
q5	336,326	3	45,950	14	7,319	,003

Based on the cluster averages, the following characteristics can be determined for each group:

1. **Latvia, Lithuania, Estonia, North Macedonia:** Countries that have the loosest connection with China, consider little opportunity for the Belt and Road Initiative in the next 5 years and give only a little chance of China's participating in peace negotiations and rebuilding war-torn areas.

- 2. **Belorussia, Serbia**: Countries that consider China's importance very significant in all respects: generally, Belt and Road cooperation and in connection with war issues.
- 3. Albania, Montenegro, Hungary, Poland, Czechia: Countries with slightly under the average characteristics: in respect of the importance of China, in respect of the connection with China, giving slightly less importance than average to Belt and Road cooperation and in connection with China's participating in peace negotiations and rebuilding war-torn areas.
- 4. Romania, Bulgaria, Greece, Slovakia, Slovenia, Croatia, Bosnia-Herzegovina: Countries with slightly above the average characteristics: in respect of the importance of China, in respect of the connection with China, giving slightly more importance than average to Belt and Road cooperation and in connection with China's participating in peace negotiations and rebuilding.





GKI - China-CEE Institute Nonprofit Ltd. survey

Mean

Cluster Number of Case	q1	q2	d3	q4	q5
1	20,00	-32,00	-6,75	5,50	6,00
2	53,50	39,00	35,00	10,50	22,50
3	17,40	-8,80	,00	-2,60	4,20
4	33,57	-5,29	17,86	15,43	19,00
Total	28,28	-7,28	9,33	7,67	12,39

Initial Cluster Centers

	Cluster						
	1	2	3	4			
q1	28	50	32	23			
q2	-53	47	6	-10			
q3	-11	34	-4	17			
q4	6	22	-10	28			
q5	-3	25	-1	26			

Iteration History^a

	Change in Cluster Centers					
Iteration	1 2 3 4					
1	22,274	14,688	23,022	17,845		
2	5,075	,000	,000	3,575		
3	,000	,000	,000	,000		

 a. Convergence achieved due to no or small change in cluster centers. The maximum absolute coordinate change for any center is ,000. The current iteration is 3. The minimum distance between initial centers is 54,323.

Final Cluster Centers

	Cluster					
	1	2	3	4		
q1	20	54	17	34		
q2	-32	39	-9	-5		
q3	-7	35	0	18		
q4	6	11	-3	15		
q5	6	23	4	19		

Distances between Final Cluster Centers

Cluster	1	2	3	4
1		90,574	25,679	42,082
2	90,574		72,935	51,854
3	25,679	72,935		33,717
4	42,082	51,854	33,717	

Number of Cases in each Cluster

Cluster	1	4,000				
	2	2,000				
	5,000					
	4	7,000				
Valid		18,000				
Missing		,000				

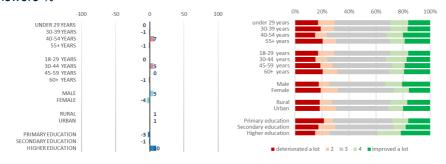
11. Country profiles

Albania

ALBANIA	2017	2018	2019	2020	2021	2022	
How has China's importance in the world changed over the last 5 years? -100-deteriorated a lot \pm 100-improved a lot	34	27	19	36	22	1	+
How strong do you think the relationship between China and your country? - 100-very loose +100-very close	8	3	-4	-9	-2	-13	+-
How do you consider the possible impact of the Belt and Road Initiative in							
the next 5 years, which aims to strengthen trade and economic relations	1	5	-3	10	12	4	++-
between China and your country? -100-no impact at all +100-very fruitful							
In the context of Russia-Ukraine conflict, how do you think China's influence							
can contribute to peace negotiations? -100-no impact at all +100-to a great						1	
extent							
After the conflict, with China's economic construction capability, how do you							
think China's contribution to the reconstruction of the war-torn areas? -100-						-3	
no impact at all +100-very strong impact							

By the opinion of the Albanian people China's importance in the world hasn't changed over the last 5 years (+1, which is under the value +22 in 2021), and it is under the CEE17 average (+27), and which is the last place in rankings of the CEE17 countries. By age groups, the 40-54 years old, by sex, the men, by the level of education, the higher educated people rated above the Albanian average.


How has China's importance in the world changed over the last 5 years? average value -100- deteriorated a lot +100- improved a lot distribution of answers %



GKI - China-CEE Institute Nonprofit Ltd. survey

Inhabitants of Albania evaluate the relationship between China and Albania - on the scale of -100 and +100 – rather loose (-13), looser than in 2021 (-2). This value is under the CEE17 average (-10), and it means the 11th place in rankings of the CEE17 countries. By age groups, the 40-54 years old, by sex, the women, by township, the people who live in rural area, by the level of education the primary and the higher educated people rated above the Albanian average.

How strong do you think the relationship between China and your country? average value -100-very loose; +100-very close distribution of answers %



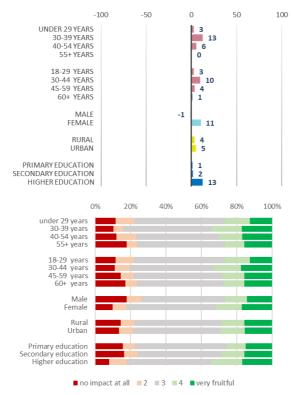
GKI - China-CEE Institute Nonprofit Ltd. survey

Albanians consider the possible impact of the Belt and Road Initiative - which aims to strengthen trade and economic relations between China and Albania - in the next 5 years slightly positive (+4), which is under the value of 2021 (+12). On the other hand, this value is under the CEE17 average (+8) and means the 10th place in rankings of the CEE17 countries. By age groups, the 30-54 years old groups, by sex, the women, by township, the people who live in urban area, by the level of education, the higher educated people rated above the Albanian average.

How do you consider the possible impact of the Belt and Road Initiative in the next 5 years, which aims to strengthen trade and economic relations between China and your country?

average value -100-no impact; +100-very fruitful answers %

distribution of

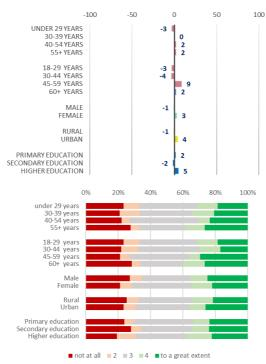


GKI - China-CEE Institute Nonprofit Ltd. survey

Albanian people are almost neutral in the question that in the context of Russia-Ukraine conflict China's influence can contribute to peace negotiations (+1). On the other hand, this value is under the CEE17 average (+8) and means the 13th place in rankings of the CEE17 countries. By age groups, the 40+ years old groups, by sex, the women, by township, the people who live in urban area, by the level of education, the primary and the higher educated people rated above the Albanian average.

In the context of Russia-Ukraine conflict, how do you think China's influence can contribute to peace negotiations?

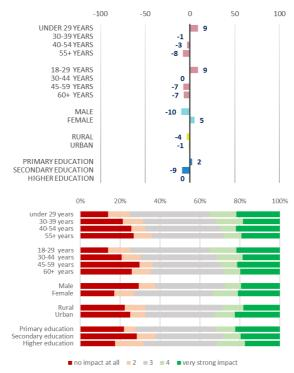
average value -100- not at all; +100- to a great extent distribution of answers %



GKI - China-CEE Institute Nonprofit Ltd. survey

After the conflict, Albanians think that China's contribution to the reconstruction of the war-torn areas with its economic construction capability might be a bit less than neutral (-3). On the other hand, this value is under the CEE17 average (+12) and means the 16th place in rankings of the CEE17 countries. By age groups, the younger than 39 years old groups, by sex, the women, by township, the people who live in urban areas, by the level of education, the primary educated people rated above the Albanian average.

After the conflict, with China's economic construction capability, how do you think China's contribution to the reconstruction of the war-torn areas? average value -100- no impact at all; +100- very strong impact distribution of answers %



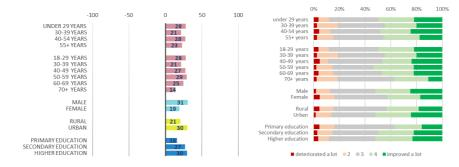
GKI - China-CEE Institute Nonprofit Ltd. survey

Bosnia-Herzegovina

BOSNIA-HERZEGOVINA	2017	2018	2019	2020	2021	2022	
How has China's importance in the world changed over the last 5 years? -100-deteriorated a lot +100-improved a lot	24	28	26	29	45	25	+-++-
How strong do you think the relationship between China and your country? - 100-very loose +100-very close	2	1	1	2	6	-2	-0++-
How do you consider the possible impact of the Belt and Road Initiative in							
the next 5 years, which aims to strengthen trade and economic relations	-1	1	-6	-3	10	7	+-++-
between China and your country? -100-no impact at all +100-very fruitful							
In the context of Russia-Ukraine conflict, how do you think China's influence							
can contribute to peace negotiations? -100-no impact at all +100-to a great						13	
extent							
After the conflict, with China's economic construction capability, how do you							
think China's contribution to the reconstruction of the war-torn areas? -100-						8	
no impact at all +100-very strong impact							

By the opinion of the Bosnian people China's importance in the world improved over the last 5 years (+25, which is under the value +45 in 2021), and it is a bit under the CEE17 average (+27), and which is the 8th place in rankings of the CEE17 countries. By age groups, the younger than 29 and the 40-54 years old, by sex, the men, by township, the people who live in urban area, by the level of education, the secondary and the higher educated people rated above the Bosnian average.

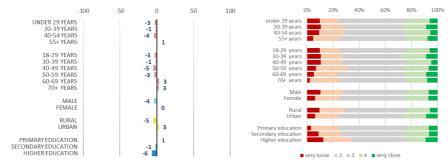
How has China's importance in the world changed over the last 5 years? average value -100- deteriorated a lot +100- improved a lot distribution of answers %



GKI - China-CEE Institute Nonprofit Ltd. survey

Inhabitants of Bosnia evaluate the relationship between China and Bosnia-Herzegovina - on the scale of -100 and +100 – slightly loose (-2), looser than in 2021 (+6). This value is above the CEE17 average (-10), and it means the 6th place in rankings of the CEE17 countries. By age groups, the 55+ years old, by sex, the women, by township, the people who live in urban area, by the level of education the primary and the secondary educated people rated above the Bosnian average.

How strong do you think the relationship between China and your country? average value -100-very loose; +100-very close distribution of answers %



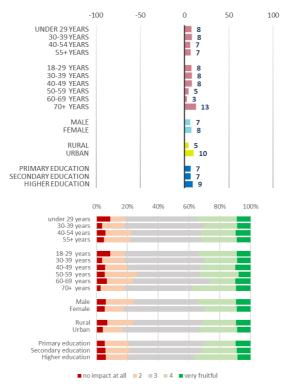
GKI - China-CEE Institute Nonprofit Ltd. survey

Bosnians consider the possible impact of the Belt and Road Initiative - which aims to strengthen trade and economic relations between China and Bosnia-Herzegovina - in the next 5 years slightly positive (+7), which is under the value of 2021 (+10). On the other hand, this value is slightly under the CEE17 average (+8) and means the 8th place in rankings of the CEE17 countries. By age groups, the under 39 years old groups, by sex, the women, by township, the people who live in urban area, by the level of education, the higher educated people rated above the Bosnian average.

How do you consider the possible impact of the Belt and Road Initiative in the next 5 years, which aims to strengthen trade and economic relations between China and your country?

average value -100-no impact; +100-very fruitful answers %

distribution of

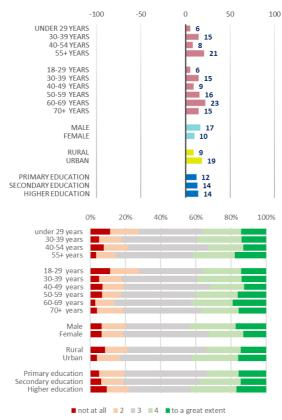


GKI - China-CEE Institute Nonprofit Ltd. survey

Bosnian people think that in the context of Russia-Ukraine conflict China's influence can contribute to peace negotiations (+13). On the other hand, this value is above the CEE17 average (+8) and means the 7th place in rankings of the CEE17 countries. By age groups, the 30-39 and the 55+ years old groups, by sex, the men, by township, the people who live in urban area, by the level of education, the secondary and the higher educated people rated above the Bosnian average.

In the context of Russia-Ukraine conflict, how do you think China's influence can contribute to peace negotiations?

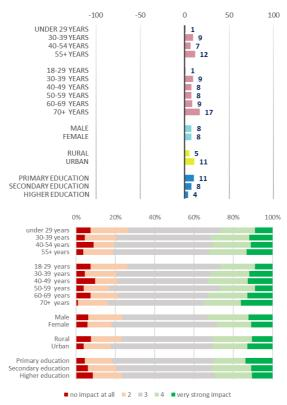
average value -100- not at all; +100- to a great extent distribution of answers %



GKI - China-CEE Institute Nonprofit Ltd. survey

After the conflict, Bosnians think that China's contribution to the reconstruction of the war-torn areas with its economic construction capability might be slightly positive (+8). On the other hand, this value is slightly under the CEE17 average (+12) and means the 11th place in rankings of the CEE17 countries. By age groups, the 30-39 and the 55+ years old groups, by township, the people who live in urban area, by the level of education, the primary educated people rated above the Bosnian average.

After the conflict, with China's economic construction capability, how do you think China's contribution to the reconstruction of the war-torn areas? average value -100- no impact at all; +100- very strong impact distribution of answers %



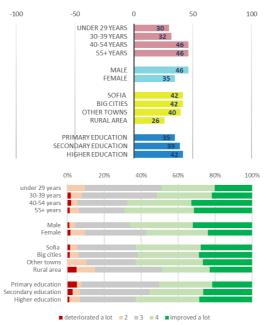
GKI - China-CEE Institute Nonprofit Ltd. survey

Bulgaria

BULGARIA	2017	2018	2019	2020	2021	2022	
How has China's importance in the world changed over the last 5 years? -100- deteriorated a lot +100-improved a lot	53	68	67	57	58	41	++-
How strong do you think the relationship between China and your country? - 100-very loose +100-very close	12	15	9	5	0	1	++
How do you consider the possible impact of the Belt and Road Initiative in the next 5 years, which aims to strengthen trade and economic relations between China and your country? -100-no impact at all +100-very fruitful	22	37	34	27	25	29	++
In the context of Russia-Ukraine conflict, how do you think China's influence can contribute to peace negotiations? -100-no impact at all +100-to a great extent						18	
After the conflict, with China's economic construction capability, how do you think China's contribution to the reconstruction of the war-torn areas? -100-no impact at all +100-very strong impact						20	

By the opinion of the Bulgarian people China's importance in the world improved over the last 5 years (+41, which is under the value +58 in 2021), and it is above the CEE17 average (+27), and which is the 4th place in rankings of the CEE17 countries. By age groups, the 40+ years old, by sex, the men, by township, the people who live in Sofia and in big cities, by the level of education, the higher educated people rated above the Bulgarian average.

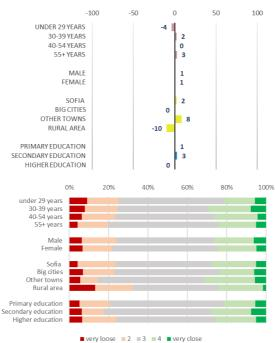
How has China's importance in the world changed over the last 5 years? average value -100- deteriorated a lot +100- improved a lot distribution of answers %



GKI - China-CEE Institute Nonprofit Ltd. survey

Inhabitants of Bulgaria evaluate the relationship between China and Bulgaria - on the scale of -100 and +100 – almost neutral (+1), but a bit closer than in 2021 (0). This value is above the CEE17 average (-10), and it means the 4th place in rankings of the CEE17 countries. By age groups, the 30-39 and the 55+ years old, by township, the people who live in smaller towns, by the level of education the secondary educated people rated above the Bulgarian average.

How strong do you think the relationship between China and your country? average value -100-very loose; +100-very close distribution of answers %



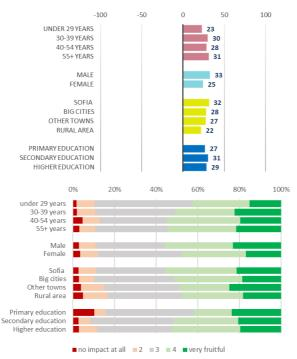
GKI - China-CEE Institute Nonprofit Ltd. survey

Bulgarians consider the possible impact of the Belt and Road Initiative - which aims to strengthen trade and economic relations between China and Bulgaria - in the next 5 years positive (+29), which is above the value of 2021 (+25). On the other hand, this value is above the CEE17 average (+8) and means the 3rd place in rankings of the CEE17 countries. By age groups, the 30-39 and the 55+ years old group, by sex, the men, by township, the people who live in Sofia, by the level of education, the secondary educated people rated above the Bulgarian average.

How do you consider the possible impact of the Belt and Road Initiative in the next 5 years, which aims to strengthen trade and economic relations between China and your country?

average value -100-no impact; +100-very fruitful answers %

distribution of

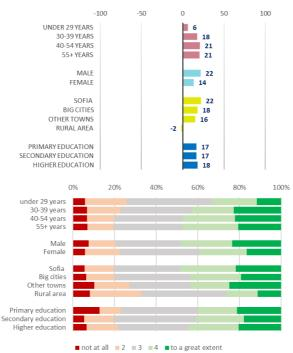


GKI - China-CEE Institute Nonprofit Ltd. survey

Bulgarian people think that in the context of Russia-Ukraine conflict China's influence can contribute to peace negotiations (+18). On the other hand, this value is above the CEE17 average (+8) and means the 4th place in rankings of the CEE17 countries. By age groups, the 40+ years old groups, by sex, the men, by township, the people who live in Sofia rated above the Bulgarian average.

In the context of Russia-Ukraine conflict, how do you think China's influence can contribute to peace negotiations?

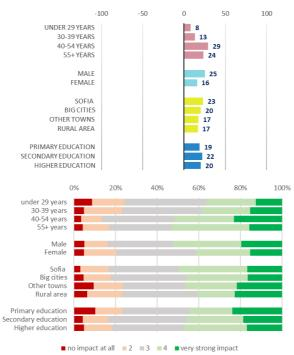
average value -100- not at all; +100- to a great extent distribution of answers %



GKI - China-CEE Institute Nonprofit Ltd. survey

After the conflict, Bulgarians think that China's contribution to the reconstruction of the war-torn areas with its economic construction capability might be strong (+20). On the other hand, this value is above the CEE17 average (+12) and means the 5th place in rankings of the CEE17 countries. By age groups, the 40+ years old groups, by sex, the men, by township, the people who live in Sofia, by the level of education, the secondary educated people rated above the Bulgarian average.

After the conflict, with China's economic construction capability, how do you think China's contribution to the reconstruction of the war-torn areas? average value -100- no impact at all; +100- very strong impact distribution of answers %



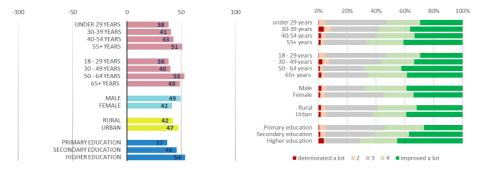
GKI - China-CEE Institute Nonprofit Ltd. survey

Croatia

CROATIA	2017	2018	2019	2020	2021	2022	
How has China's importance in the world changed over the last 5 years? -100-deteriorated a lot +100-improved a lot	43	42	46	47	45	45	-++-0
How strong do you think the relationship between China and your country? - 100-very loose +100-very close	-15	0	5	5	-4	0	++0-+
How do you consider the possible impact of the Belt and Road Initiative in the next 5 years, which aims to strengthen trade and economic relations between China and your country? -100-no impact at all +100-yery fruitful	-4	0	6	3	4	11	++-++
In the context of Russia-Ukraine conflict, how do you think China's influence can contribute to peace negotiations? -100-no impact at all +100-to a great extent						22	
After the conflict, with China's economic construction capability, how do you think China's contribution to the reconstruction of the war-torn areas? -100-no impact at all +100-very strong impact						14	

By the opinion of the Croatian people China's importance in the world improved over the last 5 years (+45, which means no change compared to 2021), and it is above the CEE17 average (+27), and which is the 3rd place in rankings of the CEE17 countries. By age groups, the 55+ years old, by sex, the men, by township, the people who live in urban area, by the level of education, the secondary and the higher educated people rated above the Croatian average.

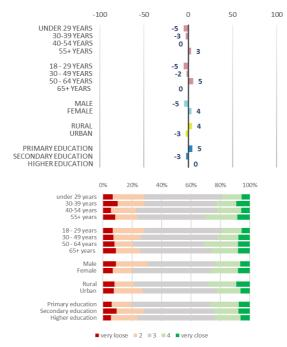
How has China's importance in the world changed over the last 5 years? average value -100- deteriorated a lot +100- improved a lot distribution of answers %



GKI - China-CEE Institute Nonprofit Ltd. survey

Inhabitants of Croatia evaluate the relationship between China and Croatia - on the scale of -100 and +100 – neutral (0), but closer than in 2021 (-4). This value is above the CEE17 average (-10), and it means the 5th place in rankings of the CEE17 countries. By age groups, the 55+ years old, by sex, the women, by township, the people who live in rural area, by the level of education the primary educated people rated above the Croatian average.

How strong do you think the relationship between China and your country? average value -100-very loose; +100-very close distribution of answers %



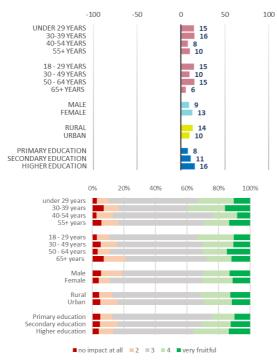
GKI - China-CEE Institute Nonprofit Ltd. survey

Croatians consider the possible impact of the Belt and Road Initiative - which aims to strengthen trade and economic relations between China and Croatia - in the next 5 years positive (+11), which is above the value of 2021 (+4). On the other hand, this value is above the CEE17 average (+8) and means the 6th place in rankings of the CEE17 countries. By age groups, the people who are younger than 40 years, by sex, the women, by township, the people who live in rural area, by the level of education, the higher educated people rated above the Croatian average.

How do you consider the possible impact of the Belt and Road Initiative in the next 5 years, which aims to strengthen trade and economic relations between China and your country?

of

average value -100-no impact; +100-very fruitful distribution answers %

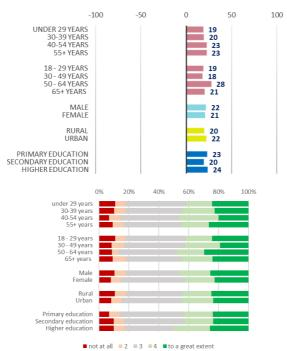


GKI - China-CEE Institute Nonprofit Ltd. survey

Croatian people think that in the context of Russia-Ukraine conflict China's influence can contribute to peace negotiations (+22). On the other hand, this value is above the CEE17 average (+8) and means the 3rd place in rankings of the CEE17 countries. By age groups, the 40+ years old group, by the level of education, the primary and the higher educated people rated above the Croatian average.

In the context of Russia-Ukraine conflict, how do you think China's influence can contribute to peace negotiations?

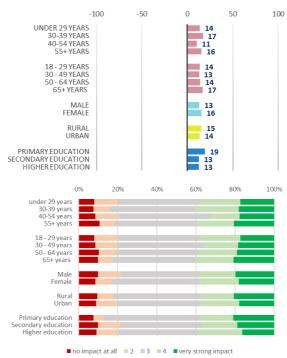
average value -100- not at all; +100- to a great extent distribution of answers %



GKI - China-CEE Institute Nonprofit Ltd. survey

After the conflict, Croatians think that China's contribution to the reconstruction of the war-torn areas with its economic construction capability might have a positive impact (+14). On the other hand, this value is slightly above the CEE17 average (+12) and means the 7th place in rankings of the CEE17 countries. By age groups, the 30-39 and 55+ years old groups, by sex the women, by township, the people who live in rural area, by the level of education, the primary educated people rated above the Croatian average.

After the conflict, with China's economic construction capability, how do you think China's contribution to the reconstruction of the war-torn areas? average value -100- no impact at all; +100- very strong impact distribution of answers %



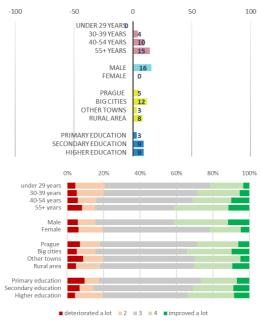
GKI - China-CEE Institute Nonprofit Ltd. survey

Czechia

CZECHIA	2017	2018	2019	2020	2021	2022	
How has China's importance in the world changed over the last 5 years? -100-deteriorated a lot +100-improved a lot	36	37	33	27	24	8	+
How strong do you think the relationship between China and your country? - 100-very loose +100-very close	5	4	2	6	-2	-20	+
How do you consider the possible impact of the Belt and Road Initiative in the next 5 years, which aims to strengthen trade and economic relations between China and your country? -100-no impact at all +100-very fruitful	11	10	6	1	5	-4	+-
In the context of Russia-Ukraine conflict, how do you think China's influence can contribute to peace negotiations? -100-no impact at all +100-to a great extent						-9	
After the conflict, with China's economic construction capability, how do you think China's contribution to the reconstruction of the war-torn areas? -100-no impact at all +100-very strong impact						6	

By the opinion of the Czech people China's importance in the world improved over the last 5 years (+8, which is under the value +24 in 2021), and it is under the CEE17 average (+27), and which is the 16th place in rankings of the CEE17 countries. By age groups, the 40+ years old groups, by sex, the men, by township, the people who live in big cities, by the level of education, the secondary and the higher educated people rated above the Czech average.

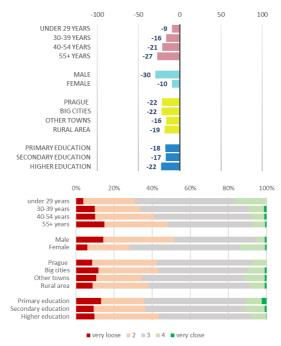
How has China's importance in the world changed over the last 5 years? average value -100- deteriorated a lot +100- improved a lot distribution of answers %



GKI - China-CEE Institute Nonprofit Ltd. survey

Inhabitants of Czechia evaluate the relationship between China and Czechia - on the scale of -100 and +100 – loose (-20), much looser than in 2021 (-2). This value is under the CEE17 average (-10), and it means the 13th place in rankings of the CEE17 countries. By age groups, those who are less than 40 years old, by sex, the women, by township, the people who live in smaller towns and in the rural area, by the level of education the primary and the secondary educated people rated above the Czech average.

How strong do you think the relationship between China and your country? average value -100-very loose; +100-very close distribution of answers %



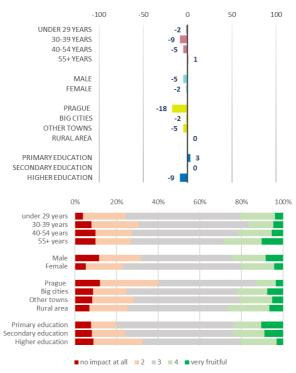
GKI - China-CEE Institute Nonprofit Ltd. survey

Czechs consider the possible impact of the Belt and Road Initiative - which aims to strengthen trade and economic relations between China and Czechia - in the next 5 years slightly negative (-4), which is under the value of 2021 (+5). On the other hand, this value is under the CEE17 average (+8) and means the 14th place in rankings of the CEE17 countries. By age groups, the younger than 29 and the 55+ years old groups, by sex, the women, by township, the people who live in big cities and in the rural area, by the level of education, the primary and the secondary educated people rated above the Czech average.

How do you consider the possible impact of the Belt and Road Initiative in the next 5 years, which aims to strengthen trade and economic relations between China and your country?

average value -100-no impact; +100-very fruitful answers %

distribution of

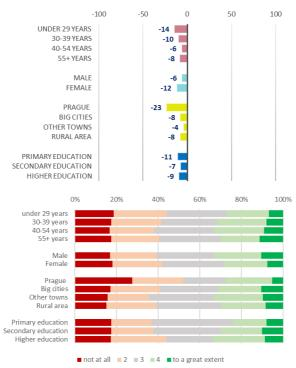


GKI - China-CEE Institute Nonprofit Ltd. survey

Czech people think that in the context of Russia-Ukraine conflict China's influence can't contribute to peace negotiations (-9). On the other hand, this value is under the CEE17 average (+8) and means the 16th place in rankings of the CEE17 countries. By age groups, the 40+ years old groups, by sex, the men, by township, the people who live in the countryside (not in the capital), by the level of education, the secondary educated people rated above the Czech average.

In the context of Russia-Ukraine conflict, how do you think China's influence can contribute to peace negotiations?

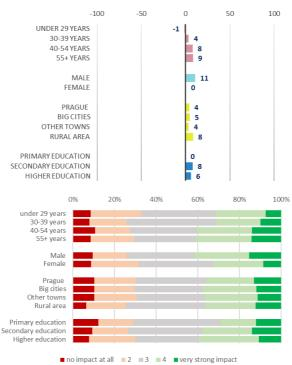
average value -100- not at all; +100- to a great extent distribution of answers %



GKI - China-CEE Institute Nonprofit Ltd. survey

After the conflict, Czechs think that China's contribution to the reconstruction of the war-torn areas with its economic construction capability might be slightly positive (+6). On the other hand, this value is under the CEE17 average (+12) and means the 13th place in rankings of the CEE17 countries. By age groups, the 40+ years old groups, by sex, the men, by township, the people who live in the rural area, by the level of education, the secondary educated people rated above the Czech average.

After the conflict, with China's economic construction capability, how do you think China's contribution to the reconstruction of the war-torn areas? average value -100- no impact at all; +100- very strong impact distribution of answers %



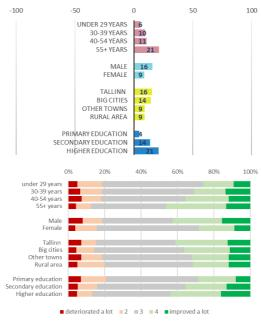
GKI - China-CEE Institute Nonprofit Ltd. survey

Estonia

ESTONIA	2017	2018	2019	2020	2021	2022	
How has China's importance in the world changed over the last 5 years? -100-deteriorated a lot +100-improved a lot	47	40	54	46	32	12	-+
How strong do you think the relationship between China and your country? - 100-very loose +100-very close	-20	-27	-26	-17	-17	-26	-++0-
How do you consider the possible impact of the Belt and Road Initiative in the next 5 years, which aims to strengthen trade and economic relations	-5	-8	7	10	-3	-12	-++
between China and your country? -100-no impact at all +100-very fruitful In the context of Russia-Ukraine conflict, how do you think China's influence						_	
can contribute to peace negotiations? -100-no impact at all +100-to a great extent						5	
After the conflict, with China's economic construction capability, how do you think China's contribution to the reconstruction of the war-torn areas? -100-no impact at all +100-very strong impact						13	

By the opinion of the Estonian people China's importance in the world improved over the last 5 years (+12, which is under the value +32 in 2021), and it is under the CEE17 average (+27), and which is the 15th place in rankings of the CEE17 countries. By age groups, the 50+ years old, by sex, the men, by township, the people who live in Tallinn and in big cities, by the level of education, the higher educated people rated above the Estonian average.

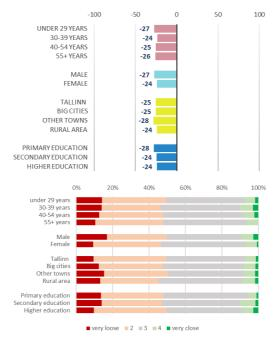
How has China's importance in the world changed over the last 5 years? average value -100- deteriorated a lot +100- improved a lot distribution of answers %



GKI - China-CEE Institute Nonprofit Ltd. survey

Inhabitants of Estonia evaluate the relationship between China and Estonia - on the scale of -100 and +100 – loose (-26), looser than in 2021 (-17). This value is under the CEE17 average (-10), and it means the 16th place in rankings of the CEE17 countries. By age groups, the 30-54 years old, by sex, the women, by township, the people who live in Tallin, in smaller towns and in the rural area, by the level of education the secondary and the higher educated people rated above the Estonian average.

How strong do you think the relationship between China and your country? average value -100-very loose; +100-very close distribution of answers %



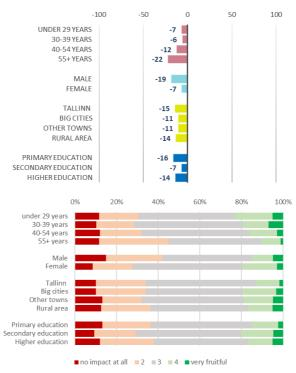
GKI - China-CEE Institute Nonprofit Ltd. survey

Estonians consider the possible impact of the Belt and Road Initiative - which aims to strengthen trade and economic relations between China and Estonia - in the next 5 years negative (-12), which is under the value of 2021 (-3). On the other hand, this value is under the CEE17 average (+8) and means the last place in rankings of the CEE17 countries. By age groups, the less than 40 years old groups, by sex, the women, by township, the people who live in big cities and in smaller towns, by the level of education, the secondary educated people rated above the Estonian average.

How do you consider the possible impact of the Belt and Road Initiative in the next 5 years, which aims to strengthen trade and economic relations between China and your country?

average value -100-no impact; +100-very fruitful answers %

distribution of

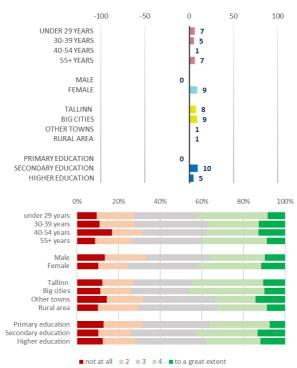


GKI - China-CEE Institute Nonprofit Ltd. survey

Estonian people think that in the context of Russia-Ukraine conflict China's influence can moderately contribute to peace negotiations (+5). On the other hand, this value is slightly under the CEE17 average (+8) and means the 11th place in rankings of the CEE17 countries. By age groups, the under 29 and above 55 years old groups, by sex, the women, by township, the people who live in Tallinn and in big cities, by the level of education, the secondary educated people rated above the Estonian average.

In the context of Russia-Ukraine conflict, how do you think China's influence can contribute to peace negotiations?

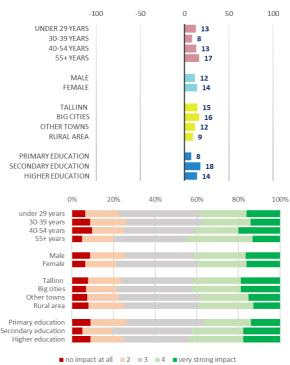
average value -100- not at all; +100- to a great extent distribution of answers %



GKI - China-CEE Institute Nonprofit Ltd. survey

After the conflict, Estonians think that China's contribution to the reconstruction of the war-torn areas with its economic construction capability might be rather positive (+13). On the other hand, this value is slightly above the CEE17 average (+12) and means the 8th place in rankings of the CEE17 countries. By age groups, the 55+ years old group, by sex the women, by township, the people who live in Tallinn and in big cities, by the level of education, the secondary and the higher educated people rated above the Estonian average.

After the conflict, with China's economic construction capability, how do you think China's contribution to the reconstruction of the war-torn areas? average value -100- no impact at all; +100- very strong impact distribution of answers %



GKI - China-CEE Institute Nonprofit Ltd. survey

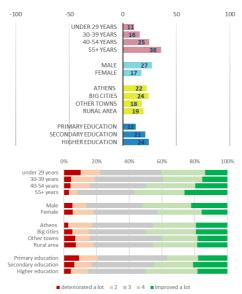
Greece

Greece joined the CEE 17+1 cooperation in April 2019.

GREECE	2017	2018	2019	2020	2021	2022	
How has China's importance in the world changed over the last 5 years? -100-deteriorated a lot \pm 100-improved a lot		58	56	48	50	22	+-
How strong do you think the relationship between China and your country? - 100-very loose +100-very close		29	20	13	8	1	
How do you consider the possible impact of the Belt and Road Initiative in the next 5 years, which aims to strengthen trade and economic relations		41	39	38	41	39	+-
between China and your country? -100-no impact at all +100-very fruitful In the context of Russia-Ukraine conflict, how do you think China's influence							
can contribute to peace negotiations? -100-no impact at all +100-to a great extent						10	
After the conflict, with China's economic construction capability, how do you think China's contribution to the reconstruction of the war-torn areas? -100-						21	
no impact at all +100-very strong impact							

By the opinion of the Greeks China's importance in the world improved over the last 5 years (+22, which is under the value +50 in 2021), and it is under the CEE17 average (+27), and which is the 12th place in rankings of the CEE17. By age groups, the 40+ years old groups, by sex, the men, by township, the people who live in big cities, by the level of education, the higher educated people rated above the Greek average.

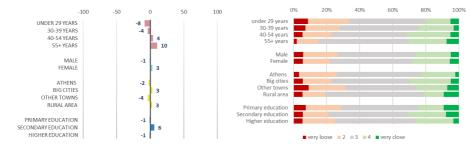
How has China's importance in the world changed over the last 5 years? average value -100- deteriorated a lot +100- improved a lot distribution of answers %



GKI - China-CEE Institute Nonprofit Ltd. survey

Inhabitants of Greece evaluate the relationship between China and Greece - on the scale of -100 and +100 – slightly close (+1), but less close than in 2021 (+8). This value is above the CEE17 average (-10), and it means the 3rd place in rankings of the CEE17 countries. By age groups, the 40+ years old groups, by sex, the women, by township, the people who live in big cities and in the rural area, by the level of education the secondary educated people rated above the Greek average.

How strong do you think the relationship between China and your country? average value -100-very loose; +100-very close distribution of answers %



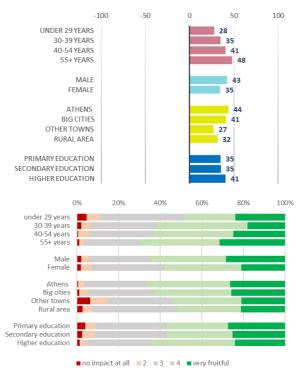
GKI - China-CEE Institute Nonprofit Ltd. survey

Greeks consider the possible impact of the Belt and Road Initiative - which aims to strengthen trade and economic relations between China and Greece - in the next 5 years very positive (+39), which is slightly under the value of 2021 (+41). On the other hand, this value is far above the CEE17 average (+8) and means the 1st place in rankings of the CEE17 countries. By age groups, the 40+ years old groups, by sex, the men, by township, the people who live in Athens and in big cities, by the level of education, the higher educated people rated above the Greek average.

How do you consider the possible impact of the Belt and Road Initiative in the next 5 years, which aims to strengthen trade and economic relations between China and your country?

average value -100-no impact; +100-very fruitful answers %

distribution of

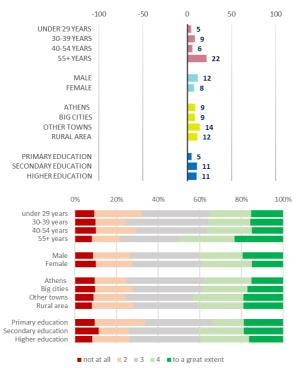


GKI - China-CEE Institute Nonprofit Ltd. survey

Greek people think that in the context of Russia-Ukraine conflict China's influence can contribute to peace negotiations (+10). On the other hand, this value is slightly above the CEE17 average (+8) and means the 8th place in rankings of the CEE17 countries. By age groups, the 55+ years old group, by sex, the men, by township, the people who live in smaller towns and in the rural area, by the level of education, the secondary and the higher educated people rated above the Greek average.

In the context of Russia-Ukraine conflict, how do you think China's influence can contribute to peace negotiations?

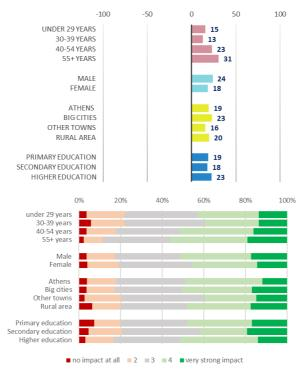
average value -100- not at all; +100- to a great extent distribution of answers %



GKI - China-CEE Institute Nonprofit Ltd. survey

After the conflict, Greeks think that China's contribution to the reconstruction of the war-torn areas with its economic construction capability might be positive (+21). On the other hand, this value is above the CEE17 average (+12) and means the 4th place in rankings of the CEE17 countries. By age groups, the 40+ years old groups, by sex, the men, by township, the people who live in big cities, by the level of education, the higher educated people rated above the Greek average.

After the conflict, with China's economic construction capability, how do you think China's contribution to the reconstruction of the war-torn areas? average value -100- no impact at all; +100- very strong impact distribution of answers %



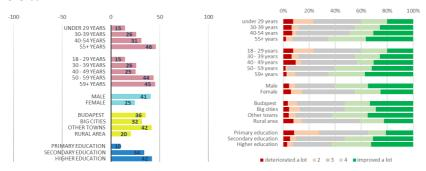
GKI - China-CEE Institute Nonprofit Ltd. survey

Hungary

HUNGARY	2017	2018	2019	2020	2021	2022	
How has China's importance in the world changed over the last 5 years? -100-deteriorated a lot +100-improved a lot	36	43	44	54	48	32	+++
How strong do you think the relationship between China and your country? - 100-very loose +100-very close	17	23	22	33	27	6	+-+
How do you consider the possible impact of the Belt and Road Initiative in							
the next 5 years, which aims to strengthen trade and economic relations	8	10	14	18	12	-4	+++
between China and your country? -100-no impact at all +100-very fruitful							
In the context of Russia-Ukraine conflict, how do you think China's influence						-10	
can contribute to peace negotiations? -100-no impact at all +100-to a great extent						-10	
After the conflict, with China's economic construction capability, how do you							
think China's contribution to the reconstruction of the war-torn areas? -100-						-1	
no impact at all +100-very strong impact							

By the opinion of the Hungarian people China's importance in the world improved over the last 5 years (+32, which is under the value +48 in 2021), and it is above the CEE17 average (+27), and which is the 6th place in rankings of the CEE17 countries. By age groups, the 55+ years old, by sex, the men, by township, the people who live in Budapest and in smaller towns, by the level of education, the secondary and the higher educated people rated above the Hungarian average.

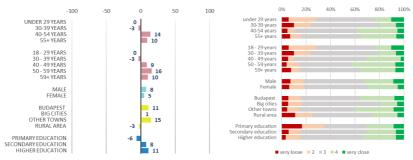
How has China's importance in the world changed over the last 5 years? average value -100- deteriorated a lot +100- improved a lot distribution of answers %



GKI - China-CEE Institute Nonprofit Ltd. survey

Inhabitants of Hungary evaluate the relationship between China and Hungary - on the scale of -100 and +100 – slightly close (+6), but less close than in 2021 (+27). This value is above the CEE17 average (-10), and it means the 2nd place in rankings of the CEE17 countries. By age groups, the 40+ years old groups, by sex, the men, by township, the people who live in Budapest and in smaller towns, by the level of education the secondary and the higher educated people rated above the Hungarian average.

How strong do you think the relationship between China and your country? average value -100-very loose; +100-very close distribution of answers %



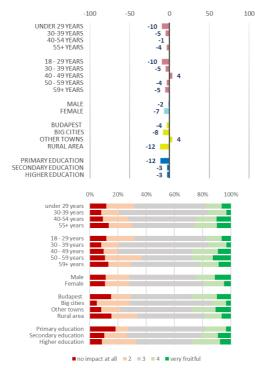
GKI - China-CEE Institute Nonprofit Ltd. survey

Hungarians consider the possible impact of the Belt and Road Initiative - which aims to strengthen trade and economic relations between China and Hungary - in the next 5 years slightly negative (-4), which is under the value of 2021 (+12). On the other hand, this value is under the CEE17 average (+8) and means the 13th place in rankings of the CEE17 countries. By age groups, the 40-54 years old group, by sex, the men, by township, the people who live in smaller towns, by the level of education, the secondary and the higher educated people rated above the Hungarian average.

How do you consider the possible impact of the Belt and Road Initiative in the next 5 years, which aims to strengthen trade and economic relations between China and your country?

average value -100-no impact; +100-very fruitful answers %

distribution of

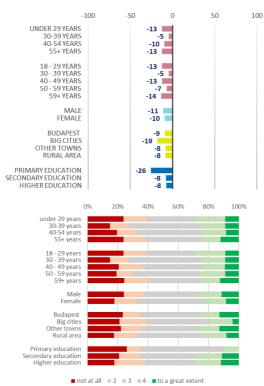


GKI - China-CEE Institute Nonprofit Ltd. survey

Hungarian people think that in the context of Russia-Ukraine conflict China's influence can't contribute to peace negotiations (-10). On the other hand, this value is under the CEE17 average (+8) and means the last place in rankings of the CEE17 countries. By age groups, the 30-39 years old group, by township, the people who live in Budapest, in smaller towns and in the rural area, by the level of education, the secondary and the higher educated people rated above the Hungarian average.

In the context of Russia-Ukraine conflict, how do you think China's influence can contribute to peace negotiations?

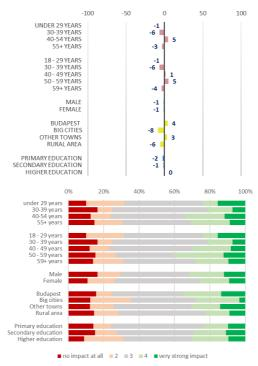
average value -100- not at all; +100- to a great extent distribution of answers %



GKI - China-CEE Institute Nonprofit Ltd. survey

After the conflict, Hungarians think that China's contribution to the reconstruction of the war-torn areas with its economic construction capability might be neutral (-1). On the other hand, this value is under the CEE17 average (+12) and means the 15th place in rankings of the CEE17 countries. By age groups, the 40-54 years old group, by township, the people who live in Budapest and in smaller towns, by the level of education, the higher educated people rated above the Hungarian average.

After the conflict, with China's economic construction capability, how do you think China's contribution to the reconstruction of the war-torn areas? average value -100- no impact at all; +100- very strong impact distribution of answers %



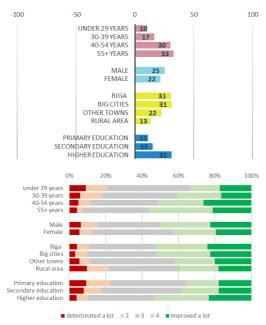
GKI - China-CEE Institute Nonprofit Ltd. survey

Latvia

LATVIA	2017	2018	2019	2020	2021	2022	'
How has China's importance in the world changed over the last 5 years? -100-deteriorated a lot +100-improved a lot	45	44	50	48	46	23	-+
How strong do you think the relationship between China and your country? - 100-very loose +100-very close	-23	-23	-22	-28	-20	-25	0+-+-
How do you consider the possible impact of the Belt and Road Initiative in the next 5 years, which aims to strengthen trade and economic relations	7	8	10	0	5	2	++-+-
between China and your country? -100-no impact at all +100-very fruitful In the context of Russia-Ukraine conflict, how do you think China's influence							
can contribute to peace negotiations? -100-no impact at all +100-to a great extent						14	
After the conflict, with China's economic construction capability, how do you							
think China's contribution to the reconstruction of the war-torn areas? -100- no impact at all +100-very strong impact						11	

By the opinion of the Latvian people China's importance in the world improved over the last 5 years (+23, which is under the value +46 in 2021), and it is under the CEE17 average (+27), and which is the 11th place in rankings of the CEE17 countries. By age groups, the 40+ years old groups, by sex, the men, by township, the people who live in Riga and in big cities, by the level of education, the higher educated people rated above the Latvian average.

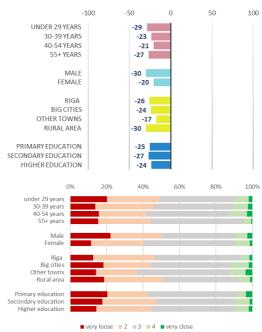
How has China's importance in the world changed over the last 5 years? average value -100- deteriorated a lot +100- improved a lot distribution of answers %



GKI - China-CEE Institute Nonprofit Ltd. survey

Inhabitants of Latvia evaluate the relationship between China and Latvia - on the scale of -100 and +100 – looser (-25), and looser than in 2021 (-20). This value is under the CEE17 average (-10), and it means the 15th place in rankings of the CEE17 countries. By age groups, the 30-54 years old groups, by sex, the women, by township, the people who live in big cities and in smaller towns, by the level of education the higher educated people rated above the Latvian average.

How strong do you think the relationship between China and your country? average value -100-very loose; +100-very close distribution of answers %



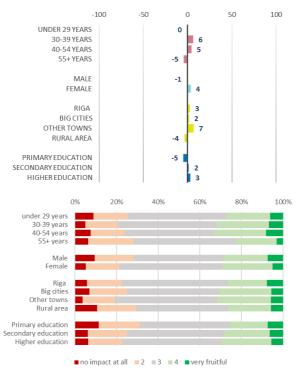
GKI - China-CEE Institute Nonprofit Ltd. survey

Latvians consider the possible impact of the Belt and Road Initiative - which aims to strengthen trade and economic relations between China and Latvia - in the next 5 years slightly positive (+2), which is under the value of 2021 (+5). On the other hand, this value is under the CEE17 average (+8) and means the 11th place in rankings of the CEE17 countries. By age groups, the 30-54 years old groups, by sex, the women, by township, the people who live in Riga and in smaller towns, by the level of education, the higher educated people rated above the Latvian average.

How do you consider the possible impact of the Belt and Road Initiative in the next 5 years, which aims to strengthen trade and economic relations between China and your country?

average value -100-no impact; +100-very fruitful answers %

distribution of

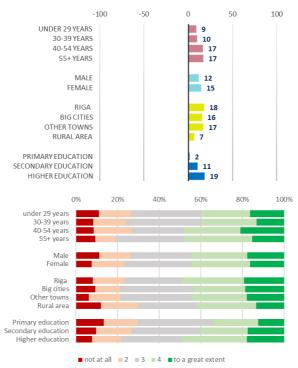


GKI - China-CEE Institute Nonprofit Ltd. survey

Latvian people think that in the context of Russia-Ukraine conflict China's influence can contribute to peace negotiations (+14). On the other hand, this value is above the CEE17 average (+8) and means the 5th place in rankings of the CEE17 countries. By age groups, the 40+ years old groups, by sex, the women, by township, the people who live in Riga, in big cities and in smaller towns, by the level of education, the higher educated people rated above the Latvian average.

In the context of Russia-Ukraine conflict, how do you think China's influence can contribute to peace negotiations?

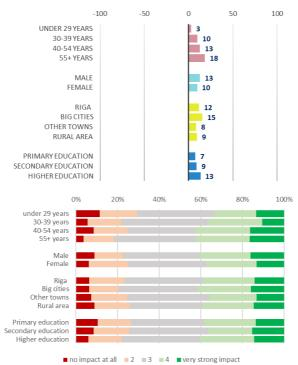
average value -100- not at all; +100- to a great extent distribution of answers %



GKI - China-CEE Institute Nonprofit Ltd. survey

After the conflict, Latvians think that China's contribution to the reconstruction of the war-torn areas with its economic construction capability might be positive (+11). On the other hand, this value is slightly under the CEE17 average (+12) and means the 10th place in rankings of the CEE17 countries. By age groups, the 40+ years old groups, by sex, the men, by township, the people who live in Riga and in big cities, by the level of education, the higher educated people rated above the Latvian average.

After the conflict, with China's economic construction capability, how do you think China's contribution to the reconstruction of the war-torn areas? average value -100- no impact at all; +100- very strong impact distribution of answers %



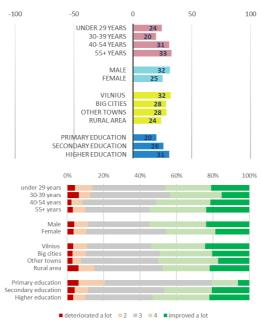
GKI - China-CEE Institute Nonprofit Ltd. survey

Lithuania

LITHUANIA	2017	2018	2019	2020	2021	2022	
How has China's importance in the world changed over the last 5 years? -100-deteriorated a lot +100-improved a lot	37	36	38	40	46	28	-+++-
How strong do you think the relationship between China and your country? - 100-very loose +100-very close	-26	-21	-22	-21	-42	-53	+-+
How do you consider the possible impact of the Belt and Road Initiative in							
the next 5 years, which aims to strengthen trade and economic relations	30	30	22	20	0	-11	0
between China and your country? -100-no impact at all +100-very fruitful							
In the context of Russia-Ukraine conflict, how do you think China's influence							
can contribute to peace negotiations? -100-no impact at all +100-to a great						6	
extent							
After the conflict, with China's economic construction capability, how do you think China's contribution to the reconstruction of the war-torn areas? -100- $$						-3	
no impact at all +100-very strong impact							

By the opinion of the Lithuanian people China's importance in the world improved over the last 5 years (+28, which is under the value +46 in 2021), and it is slightly above the CEE17 average (+27), and which is the 7th place in rankings of the CEE17 countries. By age groups, the 40+ years old groups, by sex, the men, by township, the people who live in Vilnius, by the level of education, the higher educated people rated above the Lithuanian average.

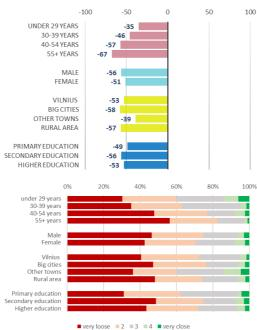
How has China's importance in the world changed over the last 5 years? average value -100- deteriorated a lot +100- improved a lot distribution of answers %



GKI - China-CEE Institute Nonprofit Ltd. survey

Inhabitants of Lithuania evaluate the relationship between China and Lithuania - on the scale of -100 and +100 – very loose (-53), and looser than in 2021 (-42). This value is far under the CEE17 average (-10), and it means the last place in rankings of the CEE17 countries. By age groups, the less than 40 years old, by sex, the women, by township, the people who live in smaller towns, by the level of education the primary educated people rated above the Lithuanian average.

How strong do you think the relationship between China and your country? average value -100-very loose; +100-very close distribution of answers %



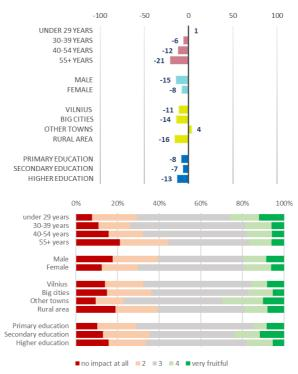
GKI - China-CEE Institute Nonprofit Ltd. survey

Lithuanians consider the possible impact of the Belt and Road Initiative - which aims to strengthen trade and economic relations between China and Lithuania - in the next 5 years negative (-11), which is under the value of 2021 (0). On the other hand, this value is under the CEE17 average (+8) and means the 16th place in rankings of the CEE17 countries. By age groups, the younger than 40 years old group, by sex, the women, by township, the people who live in smaller towns, by the level of education, the primary and the secondary educated people rated above the Lithuanian average.

How do you consider the possible impact of the Belt and Road Initiative in the next 5 years, which aims to strengthen trade and economic relations between China and your country?

average value -100-no impact; +100-very fruitful answers %

distribution of

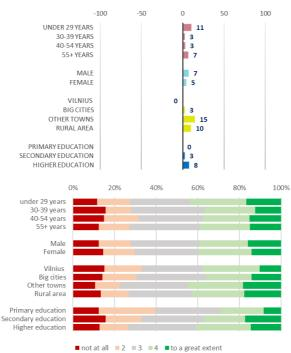


GKI - China-CEE Institute Nonprofit Ltd. survey

Lithuanian people think that in the context of Russia-Ukraine conflict China's influence can contribute to peace negotiations (+6). On the other hand, this value is slightly under the CEE17 average (+8) and means the 10th place in rankings of the CEE17 countries. By age groups, the under 29 and above 55 years old groups, by sex, the men, by township, the people who live in smaller towns and in the rural area, by the level of education, the higher educated people rated above the Lithuanian average.

In the context of Russia-Ukraine conflict, how do you think China's influence can contribute to peace negotiations?

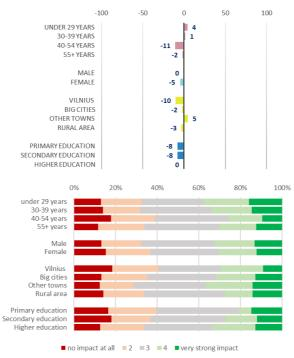
average value -100- not at all; +100- to a great extent distribution of answers %



GKI - China-CEE Institute Nonprofit Ltd. survey

After the conflict, Lithuanians think that China's contribution to the reconstruction of the war-torn areas with its economic construction capability might be slightly negative (-3). On the other hand, this value is under the CEE17 average (+12) and means the last place in rankings of the CEE17 countries. By age groups, the under 39 and above 55 years old groups, by sex, the men, by township, the people who live in big cities and in smaller towns, by the level of education, the higher educated people rated above the Lithuanian average.

After the conflict, with China's economic construction capability, how do you think China's contribution to the reconstruction of the war-torn areas? average value -100- no impact at all; +100- very strong impact distribution of answers %



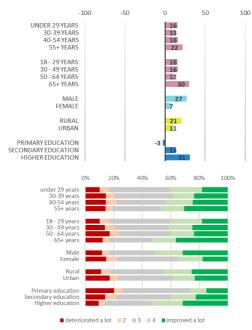
GKI - China-CEE Institute Nonprofit Ltd. survey

North Macedonia

NORTH MACEDONIA	2017	2018	2019	2020	2021	2022	
How has China's importance in the world changed over the last 5 years? -100-deteriorated a lot +100-improved a lot	35	34	32	24	34	17	+-
How strong do you think the relationship between China and your country? - 100-very loose +100-very close	-16	-15	-13	-17	-20	-24	++
How do you consider the possible impact of the Belt and Road Initiative in							
the next 5 years, which aims to strengthen trade and economic relations	21	18	22	16	14	-6	-+
between China and your country? -100-no impact at all +100-very fruitful							
In the context of Russia-Ukraine conflict, how do you think China's influence							
can contribute to peace negotiations? -100-no impact at all +100-to a great						-3	
extent							
After the conflict, with China's economic construction capability, how do you think China's contribution to the reconstruction of the war-torn areas? -100-no impact at all +100-very strong impact						3	

By the opinion of the North Macedonian people China's importance in the world improved over the last 5 years (+17, which is under the value +34 in 2021), and it is under the CEE17 average (+27), and which is the 14th place in rankings of the CEE17 countries. By age groups, the 55+ years old, by sex, the men, by township, the people who live in the rural area, by the level of education, the higher educated people rated above the North Macedonian average.

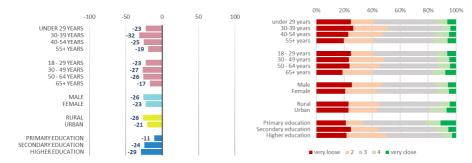
How has China's importance in the world changed over the last 5 years? average value -100- deteriorated a lot +100- improved a lot distribution of answers %



GKI - China-CEE Institute Nonprofit Ltd. survey

Inhabitants of North Macedonia evaluate the relationship between China and North Macedonia - on the scale of -100 and +100 – loose (-24), looser than in 2021 (-20). This value is under the CEE17 average (-10), and it means the 14th place in rankings of the CEE17 countries. By age groups, the under 29 and above 55 years old groups, by sex, the women, by township, the people who live in urban area, by the level of education the primary educated people rated above the North Macedonian average.

How strong do you think the relationship between China and your country? average value -100-very loose; +100-very close distribution of answers %



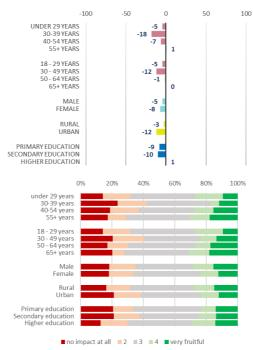
GKI - China-CEE Institute Nonprofit Ltd. survey

North Macedonians consider the possible impact of the Belt and Road Initiative - which aims to strengthen trade and economic relations between China and North Macedonia - in the next 5 years slightly negative (-6), which is under the value of 2021 (+14). On the other hand, this value is under the CEE17 average (+8) and means the 15th place in rankings of the CEE17 countries. By age groups, the under 29 and above 55 years old groups, by sex, the men, by township, the people who live in rural area, by the level of education, the higher educated people rated above the North Macedonian average.

How do you consider the possible impact of the Belt and Road Initiative in the next 5 years, which aims to strengthen trade and economic relations between China and your country?

average value -100-no impact; +100-very fruitful answers %

distribution of



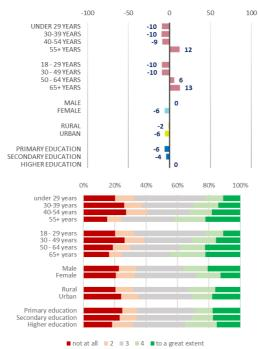
GKI - China-CEE Institute Nonprofit Ltd. survey

North Macedonian people think that in the context of Russia-Ukraine conflict China's influence rather can't contribute to peace negotiations (-3). On the other hand, this value is under the CEE17 average (+8) and means the 15th place in rankings of the CEE17 countries. By age groups, the 55+ years old group, by sex, the men, by township, the people who live in rural area, by the level of education, the higher educated people rated above the North Macedonian average.

In the context of Russia-Ukraine conflict, how do you think China's influence can contribute to peace negotiations?

average value -100- not at all; +100- to a great extent answers %

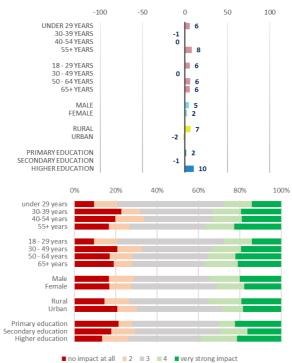
distribution of



GKI - China-CEE Institute Nonprofit Ltd. survey

After the conflict, North Macedonians think that China's contribution to the reconstruction of the war-torn areas with its economic construction capability might be slightly positive (+3). On the other hand, this value is under the CEE17 average (+12) and means the 14th place in rankings of the CEE17 countries. By age groups, the under 29 and above 55 years old groups, by sex, the men, by township, the people who live in rural area, by the level of education, the higher educated people rated above the North Macedonian average.

After the conflict, with China's economic construction capability, how do you think China's contribution to the reconstruction of the war-torn areas? average value -100- no impact at all; +100- very strong impact distribution of answers %



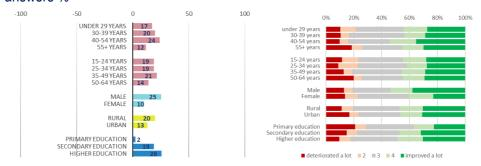
GKI - China-CEE Institute Nonprofit Ltd. survey

Montenegro

MONTENEGRO	2017	2018	2019	2020	2021	2022	
How has China's importance in the world changed over the last 5 years? -100-deteriorated a lot +100-improved a lot	42	45	41	33	42	22	++-
How strong do you think the relationship between China and your country? - 100-very loose +100-very close	28	32	26	1	7	-12	++-
How do you consider the possible impact of the Belt and Road Initiative in							
the next 5 years, which aims to strengthen trade and economic relations	15	15	15	8	9	-3	00-+-
between China and your country? -100-no impact at all +100-very fruitful							
In the context of Russia-Ukraine conflict, how do you think China's influence							
can contribute to peace negotiations? -100-no impact at all +100-to a great						7	
extent							
After the conflict, with China's economic construction capability, how do you think China's contribution to the reconstruction of the war-torn areas? -100-no impact at all +100-very strong impact						12	

By the opinion of the Montenegrin people China's importance in the world improved over the last 5 years (+22, which means a significant decrease compared to the +42 in 2021), and it is under the CEE17 average (+27), and which is the 13th place in rankings of the CEE17 countries. By age groups, the 30-54 years old groups, by sex, the men, by township, the people who live in rural area, by the level of education, the higher educated people rated above the Montenegrin average.

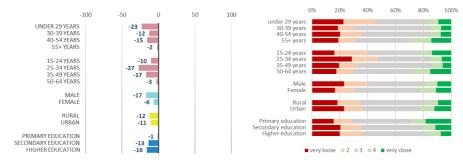
How has China's importance in the world changed over the last 5 years? average value -100- deteriorated a lot +100- improved a lot distribution of answers %



GKI - China-CEE Institute Nonprofit Ltd. survey

Inhabitants of Montenegro evaluate the relationship between China and Serbia on the scale of -100 and +100 – rather loose (-12), and looser than in 2021 (+7). This value is under the CEE17 average (-10), and it means the 10th place in rankings of the CEE17 countries. By age groups, the 55+ years old, by sex, the women, by the level of education the primary educated people rated above the Montenegrin average.

How strong do you think the relationship between China and your country? average value -100-very loose; +100-very close distribution of answers %



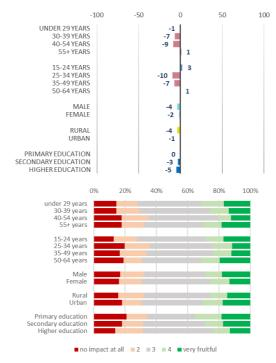
GKI - China-CEE Institute Nonprofit Ltd. survey

Montenegrin consider the possible impact of the Belt and Road Initiative - which aims to strengthen trade and economic relations between China and Montenegro - in the next 5 years a bit less than neutral (-3), and it is under the value of 2021 (+9). On the other hand, this value is under the CEE17 average (+8) and means the 12th place in rankings of the CEE17 countries. By age groups, the people who are younger than 29 or older than 55 years, by sex, the women, by township, the people who live in urban area, by the level of education, the primary educated people rated above the Montenegrin average.

How do you consider the possible impact of the Belt and Road Initiative in the next 5 years, which aims to strengthen trade and economic relations between China and your country?

average value -100-no impact; +100-very fruitful answers %

distribution of



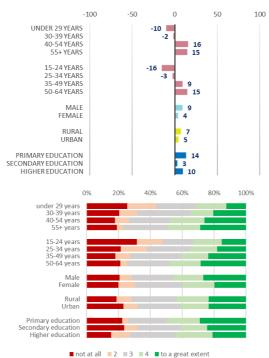
GKI - China-CEE Institute Nonprofit Ltd. survey

Montenegrin people think that in the context of Russia-Ukraine conflict China's influence can contribute to peace negotiations (+7). On the other hand, this value is slightly under the CEE17 average (+8) and means the 9th place in rankings of the CEE17 countries. By age groups, the 40+ years old groups, by sex, the men, by the level of education, the primary and the higher educated people rated above the Montenegrin average.

In the context of Russia-Ukraine conflict, how do you think China's influence can contribute to peace negotiations?

of

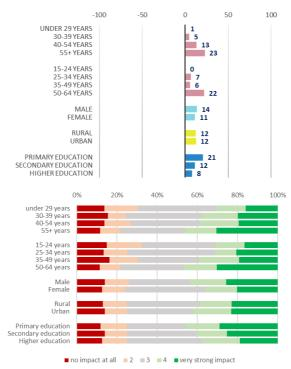
average value -100- not at all; +100- to a great extent distribution answers %



GKI - China-CEE Institute Nonprofit Ltd. survey

After the conflict, Montenegrin think that China's contribution to the reconstruction of the war-torn areas with its economic construction capability might have moderate positive impact (+12). On the other hand, this value equals the CEE17 average (+12) and means the 9th place in rankings of the CEE17 countries. By age groups, the 40+ years old groups, by sex the men, by the level of education, the primary educated people rated above the Montenegrin average.

After the conflict, with China's economic construction capability, how do you think China's contribution to the reconstruction of the war-torn areas? average value -100- no impact at all; +100- very strong impact distribution of answers %



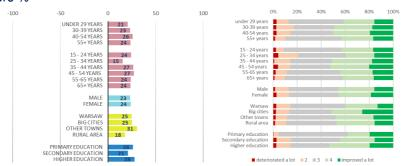
GKI - China-CEE Institute Nonprofit Ltd. survey

Poland

POLAND	2017	2018	2019	2020	2021	2022	
How has China's importance in the world changed over the last 5 years? -100- deteriorated a lot +100-improved a lot	34	34	36	32	43	24	0+-+-
How strong do you think the relationship between China and your country? - 100-very loose +100-very close	9	8	13	9	13	-5	-+-+-
How do you consider the possible impact of the Belt and Road Initiative in the next 5 years, which aims to strengthen trade and economic relations between China and your country? -100-no impact at all +100-very fruitful	18	15	11	8	10	7	+-
In the context of Russia-Ukraine conflict, how do you think China's influence can contribute to peace negotiations? -100-no impact at all +100-to a great extent						-2	
After the conflict, with China's economic construction capability, how do you think China's contribution to the reconstruction of the war-torn areas? -100-no impact at all +100-very strong impact						7	

By the opinion of the Polish people, China´s importance in the world improved over the last 5 years (+24, which is under the value +43 in 2021), and it is under the CEE17 average (+27), and which is the 9th place in rankings of the CEE17 countries. By age groups, the 40-54 years old, by township, the people who live in Warsaw, in big cities or smaller towns, by the level of education, the primary and the higher educated people rated above the Polish average.

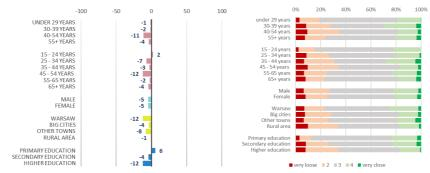
How has China's importance in the world changed over the last 5 years? average value -100- deteriorated a lot +100- improved a lot distribution of answers %



GKI - China-CEE Institute Nonprofit Ltd. survey

Inhabitants of Poland evaluate the relationship between China and Poland - on the scale of -100 and +100 – slightly loose (-5), less close than in 2021 (+13). This value is above the CEE17 average (-10), and it means the 7th place in rankings of the CEE17 countries. By age groups, the younger than 40 and older than 55 years old groups, by township, the people who live in big cities and in the rural area, by the level of education the primary and the secondary educated people rated above the Polish average.

How strong do you think the relationship between China and your country? average value -100-very loose; +100-very close distribution of answers %



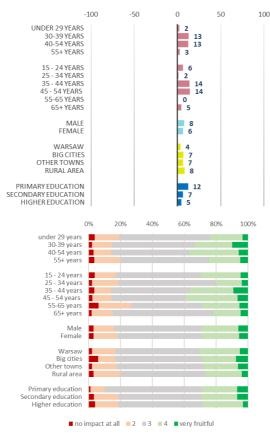
GKI - China-CEE Institute Nonprofit Ltd. survey

Polish people consider the possible impact of the Belt and Road Initiative - which aims to strengthen trade and economic relations between China and Poland - in the next 5 years slightly positive (+7), which is under the value of 2021 (+10). On the other hand, this value is slightly under the CEE17 average (+8) and means the 7th place in rankings of the CEE17 countries. By age groups, the 30-54 years old groups, by sex, the men, by township, the people who live in the rural area, by the level of education, the primary educated people rated above the Polish average.

How do you consider the possible impact of the Belt and Road Initiative in the next 5 years, which aims to strengthen trade and economic relations between China and your country?

average value -100-no impact; +100-very fruitful answers %

distribution of



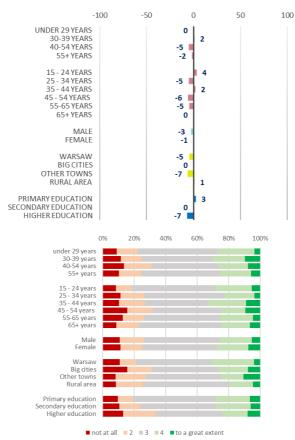
GKI - China-CEE Institute Nonprofit Ltd. survey

Polish people think that in the context of Russia-Ukraine conflict China's influence to peace negotiations is slightly worse than neutral (-2). On the other hand, this value is under the CEE17 average (+8) and means the 14th place in rankings of the CEE17 countries. By age groups, the under 39 years old groups, by sex, the women, by township, the people who live in big cities and in the rural area, by the level of education, the primary and secondary educated people rated above the Polish average.

In the context of Russia-Ukraine conflict, how do you think China's influence can contribute to peace negotiations?

of

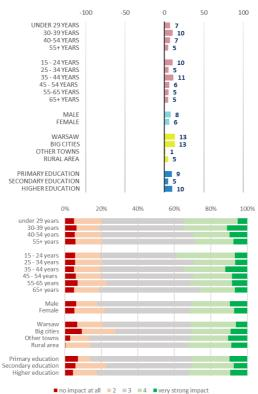
average value -100- not at all; +100- to a great extent distribution answers %



GKI - China-CEE Institute Nonprofit Ltd. survey

After the conflict, Polish think that China's contribution to the reconstruction of the war-torn areas with its economic construction capability might be slightly positive (+7). On the other hand, this value is under the CEE17 average (+12) and means the 12th place in rankings of the CEE17 countries. By age groups, the 30-39 years old group, by sex, the men, by township, the people who live in Warsaw and in big cities, by the level of education, the primary and the higher educated people rated above the Polish average.

After the conflict, with China's economic construction capability, how do you think China's contribution to the reconstruction of the war-torn areas? average value -100- no impact at all; +100- very strong impact distribution of answers %



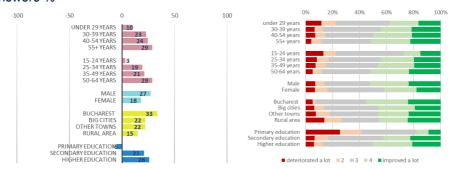
GKI - China-CEE Institute Nonprofit Ltd. survey

Romania

ROMANIA	2017	2018	2019	2020	2021	2022	
How has China's importance in the world changed over the last 5 years? -100-deteriorated a lot +100-improved a lot	56	59	58	51	48	23	+
How strong do you think the relationship between China and your country? - 100-very loose +100-very close	0	2	1	-5	-11	-10	++
How do you consider the possible impact of the Belt and Road Initiative in the next 5 years, which aims to strengthen trade and economic relations between China and your country? -100-no impact at all +100-very fruitful	26	29	33	22	22	17	++-0-
In the context of Russia-Ukraine conflict, how do you think China's influence can contribute to peace negotiations? -100-no impact at all +100-to a great extent						28	
After the conflict, with China's economic construction capability, how do you think China's contribution to the reconstruction of the war-torn areas? -100-no impact at all +100-very strong impact						26	

By the opinion of the Romanian people China's importance in the world improved over the last 5 years (+23, which is under the value +48 in 2021), and it is under the CEE17 average (+27), and which is the 10th place in rankings of the CEE17 countries. By age groups, the 40+ years old groups, by sex, the men, by township, the people who live in Bucharest, by the level of education, the higher educated people rated above the Romanian average.

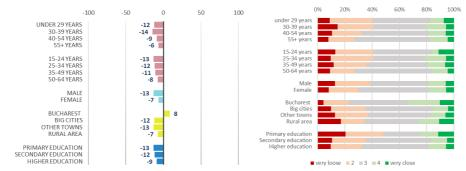
How has China's importance in the world changed over the last 5 years? average value -100- deteriorated a lot +100- improved a lot distribution of answers %



GKI - China-CEE Institute Nonprofit Ltd. survey

Inhabitants of Romania evaluate the relationship between China and Romania - on the scale of -100 and +100 – rather loose (-10), but slightly closer than in 2021 (-11). This value equals the CEE17 average (-10), and it means the 9th place in rankings of the CEE17 countries. By age groups, the 40+ years old groups, by sex, the women, by township, the people who live in Bucharest and in the rural area, by the level of education the higher educated people rated above the Romanian average.

How strong do you think the relationship between China and your country? average value -100-very loose; +100-very close distribution of answers %



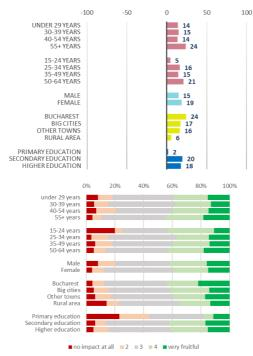
GKI - China-CEE Institute Nonprofit Ltd. survey

Romanians consider the possible impact of the Belt and Road Initiative - which aims to strengthen trade and economic relations between China and Romania - in the next 5 years positive (+17), which is under the value of 2021 (+22). On the other hand, this value is above the CEE17 average (+8) and means the 4th place in rankings of the CEE17 countries. By age groups, the 55+ years old group, by sex, the women, by township, the people who live in Bucharest, by the level of education, the secondary and the higher educated people rated above the Romanian average.

How do you consider the possible impact of the Belt and Road Initiative in the next 5 years, which aims to strengthen trade and economic relations between China and your country?

average value -100-no impact; +100-very fruitful answers %

distribution of

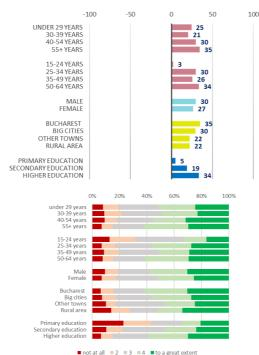


GKI - China-CEE Institute Nonprofit Ltd. survey

Romanian people think that in the context of Russia-Ukraine conflict China's influence can contribute to peace negotiations (+28). On the other hand, this value is above the CEE17 average (+8) and means the 1st place in rankings of the CEE17 countries. By age groups, the 40+ years old groups, by sex, the men, by township, the people who live in Bucharest and in big cities, by the level of education, the higher educated people rated above the Romanian average.

In the context of Russia-Ukraine conflict, how do you think China's influence can contribute to peace negotiations?

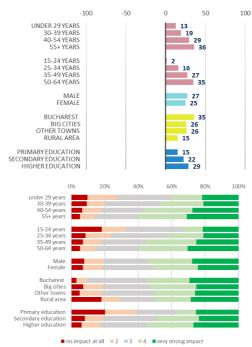
average value -100- not at all; +100- to a great extent distribution of answers %



GKI - China-CEE Institute Nonprofit Ltd. survey

After the conflict, Romanians think that China's contribution to the reconstruction of the war-torn areas with its economic construction capability might be positive (+26). On the other hand, this value is above the CEE17 average (+12) and means the 2nd place in rankings of the CEE17 countries. By age groups, the 40+ years old groups, by sex, the men, by township, the people who live in Bucharest, by the level of education, the higher educated people rated above the Romanian average.

After the conflict, with China's economic construction capability, how do you think China's contribution to the reconstruction of the war-torn areas? average value -100- no impact at all; +100- very strong impact distribution of answers %



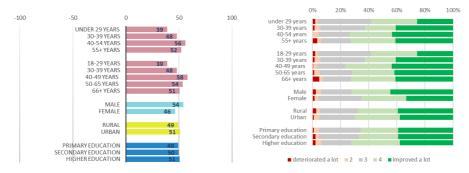
GKI - China-CEE Institute Nonprofit Ltd. survey

Serbia

SERBIA	2017	2018	2019	2020	2021	2022	
How has China's importance in the world changed over the last 5 years? -100-deteriorated a lot +100-improved a lot	59	61	59	68	63	50	+-+
How strong do you think the relationship between China and your country? - 100-very loose +100-very close	52	51	52	61	63	47	-+++-
How do you consider the possible impact of the Belt and Road Initiative in							
the next 5 years, which aims to strengthen trade and economic relations	31	42	41	45	47	34	+-++-
between China and your country? -100-no impact at all +100-very fruitful							
In the context of Russia-Ukraine conflict, how do you think China's influence							
can contribute to peace negotiations? -100-no impact at all +100-to a great						22	
extent							
After the conflict, with China's economic construction capability, how do you							
think China's contribution to the reconstruction of the war-torn areas? -100-						25	
no impact at all +100-very strong impact							

By the opinion of the Serbian people China's importance in the world improved over the last 5 years (+50, which means a decrease compared to the +63 in 2021), and it is far above the CEE17 average (+27), and which is the 1st place in rankings of the CEE17 countries. By age groups, the 40+ years old groups, by sex, the men, by township, the people who live in urban area, by the level of education, the higher educated people rated above the Serbian average.

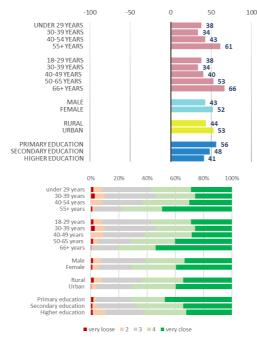
How has China's importance in the world changed over the last 5 years? average value -100- deteriorated a lot +100- improved a lot distribution of answers %



GKI - China-CEE Institute Nonprofit Ltd. survey

Inhabitants of Serbia evaluate the relationship between China and Serbia - on the scale of -100 and +100 – very close (+47), but looser than in 2021 (+63). This value is far above the CEE17 average (-10), and it means the 1st place in rankings of the CEE17 countries. By age groups, the 55+ years old, by sex, the women, by township, the people who live in urban area, by the level of education the primary educated people rated above the Serbian average.

How strong do you think the relationship between China and your country? average value -100-very loose; +100-very close distribution of answers %

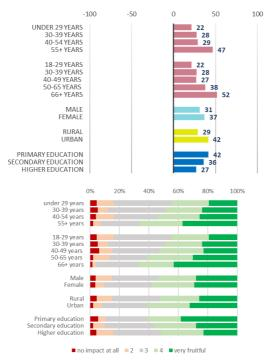


GKI - China-CEE Institute Nonprofit Ltd. survey

Serbians consider the possible impact of the Belt and Road Initiative - which aims to strengthen trade and economic relations between China and Serbia - in the next 5 years positive (+34), but it is under the value of 2021 (+47). On the other hand, this value is far above the CEE17 average (+8) and means the 2nd place in rankings of the CEE17 countries. By age groups, the people who are older than 55 years, by sex, the women, by township, the people who live in urban area, by the level of education, the primary and secondary educated people rated above the Serbian average.

How do you consider the possible impact of the Belt and Road Initiative in the next 5 years, which aims to strengthen trade and economic relations between China and your country?

average value -100-no impact; +100-very fruitful distribution of answers %

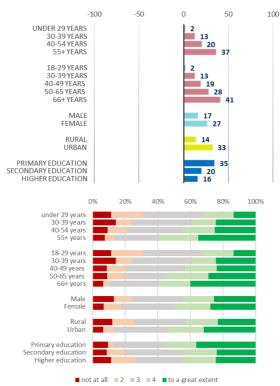


GKI - China-CEE Institute Nonprofit Ltd. survey

Serbian people think that in the context of Russia-Ukraine conflict China's influence can contribute to peace negotiations (+22). On the other hand, this value is above the CEE17 average (+8) and means the 2nd place in rankings of the CEE17 countries. By age groups, the 55+ years old group, by sex, the women, by township, the people who live in urban area, by the level of education, the primary educated people rated above the Serbian average.

In the context of Russia-Ukraine conflict, how do you think China's influence can contribute to peace negotiations?

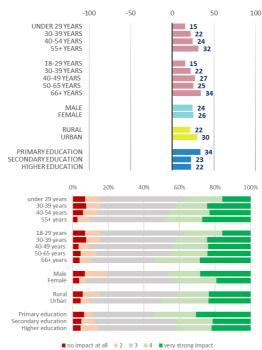
average value -100- not at all; +100- to a great extent distribution of answers %



GKI - China-CEE Institute Nonprofit Ltd. survey

After the conflict, Serbs think that China's contribution to the reconstruction of the war-torn areas with its economic construction capability might have a positive impact (+25). On the other hand, this value is above the CEE17 average (+12) and means the 3rd place in rankings of the CEE17 countries. By age groups, the 55+ years old groups, by sex the women, by township, the people who live in urban area, by the level of education, the primary educated people rated above the Serbian average.

After the conflict, with China's economic construction capability, how do you think China's contribution to the reconstruction of the war-torn areas? average value -100- no impact at all; +100- very strong impact distribution of answers %



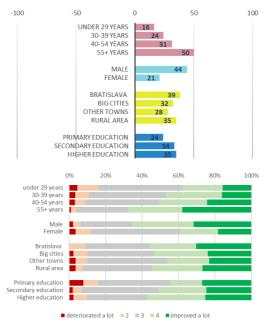
GKI - China-CEE Institute Nonprofit Ltd. survey

Slovakia

SLOVAKIA	2017	2018	2019	2020	2021	2022	
How has China's importance in the world changed over the last 5 years? -100-deteriorated a lot +100-improved a lot	52	51	51	45	46	33	-0-+-
How strong do you think the relationship between China and your country? - 100-very loose +100-very close	-9	-6	-4	-4	-16	-17	++0
How do you consider the possible impact of the Belt and Road Initiative in							
the next 5 years, which aims to strengthen trade and economic relations	20	24	23	26	15	15	+-+-0
between China and your country? -100-no impact at all +100-very fruitful							
In the context of Russia-Ukraine conflict, how do you think China's influence							
can contribute to peace negotiations? -100-no impact at all +100-to a great						3	
extent							
After the conflict, with China's economic construction capability, how do you							
think China's contribution to the reconstruction of the war-torn areas? -100-						15	
no impact at all +100-very strong impact							

By the opinion of the Slovakian people China's importance in the world improved over the last 5 years (+33, which is under the value +46 in 2021), and it is above the CEE17 average (+27), and which is the 5th place in rankings of the CEE17 countries. By age groups, the 55+ years old, by sex, the men, by township, the people who live in Bratislava and in the rural area, by the level of education, the secondary and the higher educated people rated above the Slovakian average.

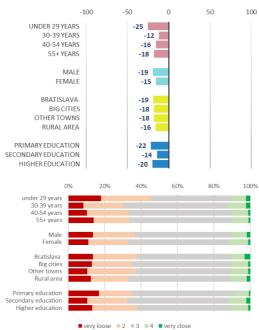
How has China's importance in the world changed over the last 5 years? average value -100- deteriorated a lot +100- improved a lot distribution of answers %



GKI - China-CEE Institute Nonprofit Ltd. survey

Inhabitants of Slovakia evaluate the relationship between China and Slovakia - on the scale of -100 and +100 – loose (-17), and a bit looser than in 2021 (-16). This value is under the CEE17 average (-10), and it means the 12th place in rankings of the CEE17 countries. By age groups, the 30-54 years old groups, by sex, the women, by township, the people who live in the rural area, by the level of education, the secondary educated people rated above the Slovakian average.

How strong do you think the relationship between China and your country? average value -100-very loose; +100-very close distribution of answers %



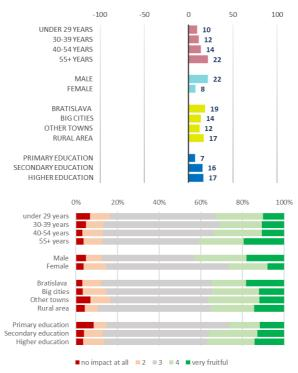
GKI - China-CEE Institute Nonprofit Ltd. survey

Slovakians consider the possible impact of the Belt and Road Initiative - which aims to strengthen trade and economic relations between China and Slovakia - in the next 5 years positive (+15), which is unchanged compared to 2021 (+15). On the other hand, this value is above the CEE17 average (+8) and means the 5th place in rankings of the CEE17 countries. By age groups, the 55+ years old, by sex, the men, by township, the people who live in Bratislava and in the rural area, by the level of education, the secondary and the higher educated people rated above the Slovakian average.

How do you consider the possible impact of the Belt and Road Initiative in the next 5 years, which aims to strengthen trade and economic relations between China and your country?

average value -100-no impact; +100-very fruitful answers %

distribution of

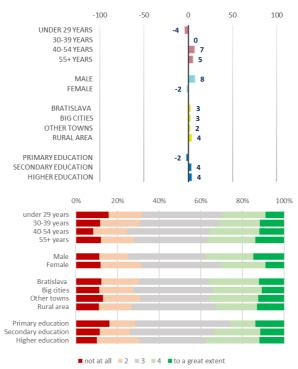


GKI - China-CEE Institute Nonprofit Ltd. survey

Slovakian people think that in the context of Russia-Ukraine conflict China's influence can slightly contribute to peace negotiations (+3). On the other hand, this value is under the CEE17 average (+8) and means the 12th place in rankings of the CEE17 countries. By age groups, the 40+ years old groups, by sex, the men, by township, the people who live in the rural area, by the level of education, the secondary and the higher educated people rated above the Slovakian average.

In the context of Russia-Ukraine conflict, how do you think China's influence can contribute to peace negotiations?

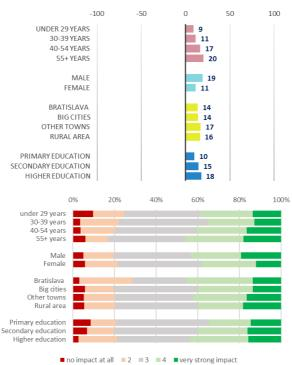
average value -100- not at all; +100- to a great extent distribution of answers %



GKI - China-CEE Institute Nonprofit Ltd. survey

After the conflict, Slovakians think that China's contribution to the reconstruction of the war-torn areas with its economic construction capability might be positive (+15). On the other hand, this value is above the CEE17 average (+12) and means the 6th place in rankings of the CEE17 countries. By age groups, the 40+ years old groups, by sex, the men, by township, the people who live in smaller towns and in the rural area, by the level of education, the higher educated people rated above the Slovakian average.

After the conflict, with China's economic construction capability, how do you think China's contribution to the reconstruction of the war-torn areas? average value -100- no impact at all; +100- very strong impact distribution of answers %



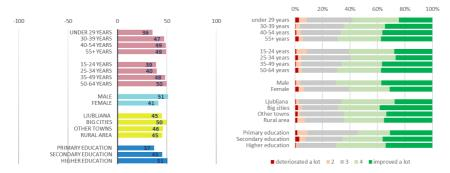
GKI - China-CEE Institute Nonprofit Ltd. survey

Slovenia

SLOVENIA	2017	2018	2019	2020	2021	2022	
How has China's importance in the world changed over the last 5 years? -100-deteriorated a lot +100-improved a lot	63	63	59	62	60	46	0-+
How strong do you think the relationship between China and your country? - 100-very loose +100-very close	-5	-2	-2	-4	-8	-10	+0
How do you consider the possible impact of the Belt and Road Initiative in							
the next 5 years, which aims to strengthen trade and economic relations	13	12	15	11	4	7	-++
between China and your country? -100-no impact at all +100-very fruitful							
In the context of Russia-Ukraine conflict, how do you think China's influence							
can contribute to peace negotiations? -100-no impact at all +100-to a great						14	
extent							
After the conflict, with China's economic construction capability, how do you							
think China's contribution to the reconstruction of the war-torn areas? -100-						29	
no impact at all +100-very strong impact							

By the opinion of the Slovenian people China's importance in the world improved over the last 5 years (+46, which is under the value +60 in 2021), and it is above the CEE17 average (+27), and which is the 2nd place in rankings of the CEE17 countries. By age groups, the 30+ years old, by sex, the men, by township, the people who live in big cities, by the level of education, the higher educated people rated above the Slovenian average.

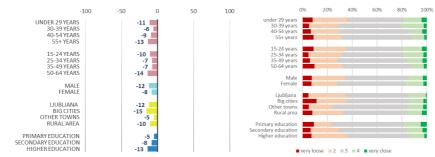
How has China's importance in the world changed over the last 5 years? average value -100- deteriorated a lot +100- improved a lot distribution of answers %



GKI - China-CEE Institute Nonprofit Ltd. survey

Inhabitants of Slovenia evaluate the relationship between China and Slovenia - on the scale of -100 and +100 – slightly loose (-10), a bit looser than in 2021 (-8). This value equals the CEE17 average (-10), and it means the 8th place in rankings of the CEE17 countries. By age groups, the 30-39 years old, by sex, the women, by township, the people who live in smaller towns, by the level of education, the primary and secondary educated people rated above the Slovenian average.

How strong do you think the relationship between China and your country? average value -100-very loose; +100-very close distribution of answers %



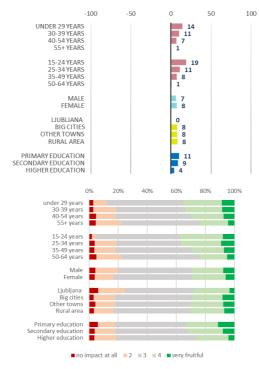
GKI - China-CEE Institute Nonprofit Ltd. survey

Slovenians consider the possible impact of the Belt and Road Initiative - which aims to strengthen trade and economic relations between China and Slovenia - in the next 5 years slightly positive (+7), which is above the value of 2021 (+4). On the other hand, this value is slightly under the CEE17 average (+8) and means the 9th place in rankings of the CEE17 countries. By age groups, the under 39 years old groups, by sex, the women, by township, the people who live outside the capital, by the level of education, the primary and secondary educated people rated above the Slovenian average.

How do you consider the possible impact of the Belt and Road Initiative in the next 5 years, which aims to strengthen trade and economic relations between China and your country?

average value -100-no impact; +100-very fruitful answers %

distribution of

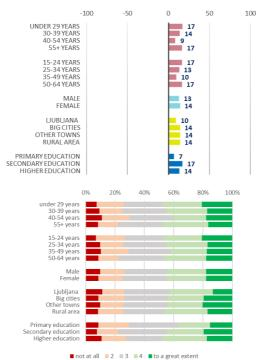


GKI - China-CEE Institute Nonprofit Ltd. survey

Slovenian people think that in the context of Russia-Ukraine conflict China's influence can contribute to peace negotiations (+14). On the other hand, this value is above the CEE17 average (+8) and means the 6th place in rankings of the CEE17 countries. By age groups, the younger than 29 and older than 55 years old groups, by the level of education, the secondary educated people rated above the Slovenian average.

In the context of Russia-Ukraine conflict, how do you think China's influence can contribute to peace negotiations?

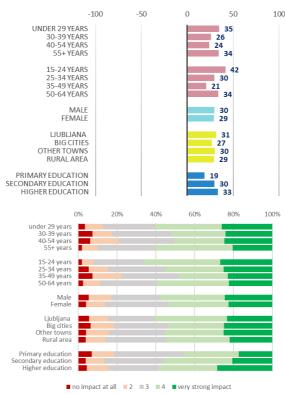
average value -100- not at all; +100- to a great extent distribution of answers %



GKI - China-CEE Institute Nonprofit Ltd. survey

After the conflict, Slovenians think that China's contribution to the reconstruction of the war-torn areas with its economic construction capability might be very positive (+29). On the other hand, this value is above the CEE17 average (+12) and means the 1st place in rankings of the CEE17 countries. By age groups, the younger than 29 and older than 55 years old groups, by sex, the men, by township, the people who live in Ljubljana and in smaller towns, by the level of education, the secondary and higher educated people rated above the Slovenian average.

After the conflict, with China's economic construction capability, how do you think China's contribution to the reconstruction of the war-torn areas? average value -100- no impact at all; +100- very strong impact distribution of answers %



GKI - China-CEE Institute Nonprofit Ltd. survey

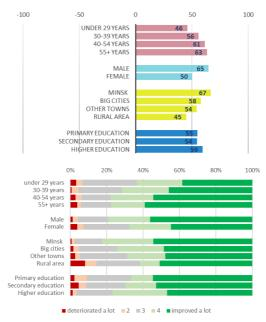
Belorussia

Belorussia is not involved in the CEE17 cooperation, but – as an observer country – has an important role in Chinese connections.

BELORUSSIA	2017	2018	2019	2020	2021	2022	
How has China's importance in the world changed over the last 5 years? -100- deteriorated a lot +100-improved a lot		67	72	64	69	57	+-+-
How strong do you think the relationship between China and your country? - 100-very loose +100-very close		42	38	30	24	31	+
How do you consider the possible impact of the new Silk Road Initiative in the next 5 years? -100-no impact at all +100-very fruitful		32	34	19	18	36	++
In the context of Russia-Ukraine conflict, how do you think China's influence can contribute to peace negotiations? -100-no impact at all +100-to a great extent						-1	
After the conflict, with China's economic construction capability, how do you think China's contribution to the reconstruction of the war-torn areas? -100-no impact at all +100-very strong impact						20	

By the opinion of the Belorussian people China's importance in the world improved significantly over the last 5 years (+57, which is under the value +69 in 2021), and it is above the CEE17+BY average (+28). By age groups, the 40+ years old groups, by sex, the men, by township, the people who live in Minsk and in big cities, by the level of education, the higher educated people rated above the Belorussian average.

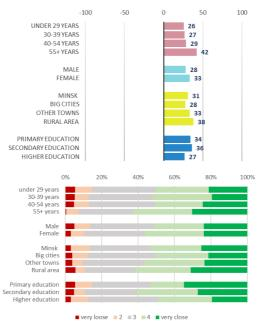
How has China's importance in the world changed over the last 5 years? average value -100- deteriorated a lot +100- improved a lot distribution of answers %



GKI - China-CEE Institute Nonprofit Ltd. survey

Inhabitants of Belorussia evaluate the relationship between China and Belorussia - on the scale of -100 and +100 – very close (+31), closer than in 2021 (+24). This value is far above the CEE17+BY average (-7). By age groups, the 55+ years old, by sex, the women, by township, the people who live in smaller towns and in the rural area, by the level of education the primary and the secondary educated people rated above the Belorussian average.

How strong do you think the relationship between China and your country? average value -100-very loose; +100-very close distribution of answers %



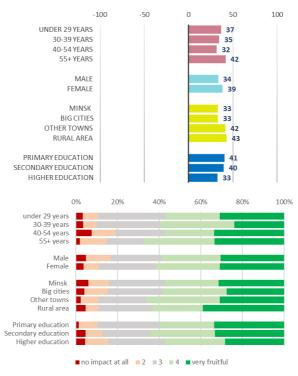
GKI - China-CEE Institute Nonprofit Ltd. survey

Belorussians consider the possible impact of the Belt and Road Initiative - which aims to strengthen trade and economic relations between China and Belorussia - in the next 5 years very positive (+36), which is above the value of 2021 (+24). On the other hand, this value is far above the CEE17+BY average (+9). By age groups, the 55+ years old, by sex, the women, by township, the people who live in smaller towns and in the rural area, by the level of education the primary and the secondary educated people rated above the Belorussian average.

How do you consider the possible impact of the Belt and Road Initiative in the next 5 years, which aims to strengthen trade and economic relations between China and your country?

average value -100-no impact; +100-very fruitful dis answers %

distribution of

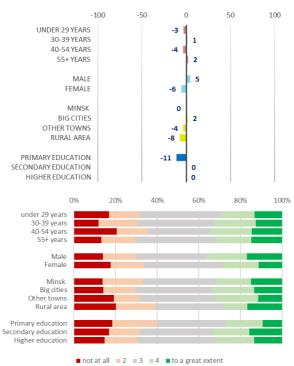


GKI - China-CEE Institute Nonprofit Ltd. survey

Belorussian people think that in the context of Russia-Ukraine conflict China's influence to peace negotiations is neutral (-1). On the other hand, this value is under the CEE17+BY average (+8). By age groups, the 30-39 and the 55+ years old groups, by sex, the men, by township, the people who live in Minsk and in big cities, by the level of education the secondary and higher educated people rated above the Belorussian average.

In the context of Russia-Ukraine conflict, how do you think China's influence can contribute to peace negotiations?

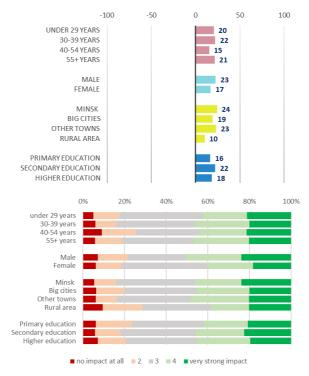
average value -100- not at all; +100- to a great extent distribution of answers %



GKI - China-CEE Institute Nonprofit Ltd. survey

After the conflict, Belorussians think that China's contribution to the reconstruction of the war-torn areas with its economic construction capability might be positive (+20). On the other hand, this value is above the CEE17+BY average (+12). By age groups, the 30-39 and the 55+ years old groups, by sex, the men, by township, the people who live in Minsk and in smaller towns, by the level of education the secondary educated people rated above the Belorussian average.

After the conflict, with China's economic construction capability, how do you think China's contribution to the reconstruction of the war-torn areas? average value -100- no impact at all; +100- very strong impact distribution of answers %



GKI - China-CEE Institute Nonprofit Ltd. survey

Appendix Nr. 1. - Technical reports

HUNGARY

Survey method: CAWI (online)

Total population

Number of inhabitants over the age of 18: 8142665

Quotas used in the sampling frame: GENDER, AGE, REGION, SETTLEMENT

REACHED SAMPLE IN COMPARISON TO THE STATISCTICS OF THE TOTAL POPULATION -HUNGARY

	Number of respondents in the sample before weighting, %	Number of respondents in the sample after the weighting, %	Statistics, %
TOTAL			100.0
GENDER*			
Male	46.8	47	46.8
Female	53.2	53	53.2
AGE*		A	
18 – 29	17.9	18.3	17.9
30 – 39	19.5	19.6	19.5
40 – 49	16.2	16.1	16.2
50 – 59	17.7	17.8	17.7
60 – x	28.7	28.1	28.7
R EGION*			
Central Hungary	30.6	30.1	30.6
Central Transdanubia	10.8	10.9	10.8
Western Transdanubia	9.5	10	9.5
Southern Transdanubia	9.3	9.4	9.3
Northern Hungary	11.9	11.9	11.9
Northern Great Plain	14.8	14.6	14.8

SETTLEMENT*

Capital city	18.4	19	18.4
County seat	18.3	17.8	18.3
Other cities	33.4	33	33.4
Municipality	29.9	30.2	29.9

Source: The data of the Central Statistical Office (KSH) from the population census of 2011.

SLOVAKIA, CZECHIA, ROMANIA, SLOVENIA, GREECE, BELARUS, BULGARIA, ESTONIA, LITHUANIA, LATVIA

Survey method: CAWI

Silk Road 2022	2										
field report											
Impetus Research L	_td										
Method	Online survey (CAWI)										
Sample pool	Online access panel										
Sampling method	Quota-random										
Field date	From 29.08. to 22.09.	2022.									
Field report											
						Czech					
		Slovakia	Slovenia	Romania	Greece	Republic	Bulgaria	Belarus	Estonia	Latvia	Lithuania
	Interview Started	1 240	1 269	1 287	1 277	1 457	1 337	1 161	1 449	1 389	1 549
	Screenouts	7	3	3	1	12	8	10	23	8	8
	Quotafulls	204	234	250	235	396	292	77	251	313	482
	Dropouts	27	22	32	39	39	27	44	155	48	56
	Completes	1 002	1 010	1 002	1 002	1 010	1 010	1 030	1 020	1 020	1 003
	Interviews in database	1 000	1 000	1 000	1 000	1 000	1 000	1 000	1 000	1 000	1 000

based o	n national census and completes					Demographic distribution	tion by
Slovakia			target	completes	diff	weighted completes	dif
Target:		Census	1000	1000	0	1000	0
I alget.	Male	51.5%	515	515	0	515	0
Gender	Female	48,5%	485	485	0	485	0
	18-29	17,8%	178	178	0	178	0
	30-39	20.4%	204	204	0	204	0
Alter	40-54	32,0%	320	320	0	320	0
	55-69	29.8%	298	298	0	298	0
	Bratislava Region	11.5%	115	122	7	115	0
	West Slovakia	34.6%	346	343	-3	346	0
Region	Central Slovakia	24,9%	249	246	-3 -3	249	0
					-3 -1		0
	Eastern Slovakia	29,0%	290	289	-1	290	0
Slovenia			target	completes	diff	perfect fit without weighting	3
Target:	18-69	Census	1000	1000	0		
Gender	Male	50,0%	500	500	0		
delidei	Female	50,0%	500	500	0		
	18-29	17,3%	173	173	0		
Alter	30-39	20,3%	203	203	0		
Aitei	40-65	32,5%	325	325	0		
	55-69	29,9%	299	299	0		
Region	East Slovenia	53,3%	533	533	0		
Region	West Slovenia	46,7%	467	467	0		
Romania			target	completes	diff	weighted completes	dif
Target:		Census	1000	1000	0	1000	0
	Male	50.1%	501	491	-10	501	0
Gender	Female	49.9%	499	509	10	499	0
	18-29	18,9%	189	189	0	189	0
	30-39	20.4%	204	204	0	204	0
Alter	40-54	32,7%	327	327	0	327	0
	55-69	28.0%	280	280	0	280	0
	NORD-VEST/north/west	13.0%	131	130	-1	131	0
	CENTRU/center	11.5%	114	116	2	114	0
	NORD-EST/notrh east	16,5%	167	161	-6	167	0
	SUD-EST	12,7%	129	123	-6	129	0
Region	SUD-MUNTENIA/south	15.6%	157	164	7	157	0
	BUCURESTI - ILFOV	11,3%	115	112	-3	115	0
	SUD-VEST OLTENIA/south west	10.3%	94	101	7	94	0
	VEST/west	9.1%	93	93	0	93	0

Gender	18-69	Census	target 1000	completes 1000	diff 0	weighted completes 1000	c
	Male	49,8%	498	482	-16	498	
_0	Female	50,2%	502	518	16	502	
	18-29	21,6%	216	215	-1	216	
	30-39	22,3%	223	223	0	223	
Age	40-54	31,6%	316	317	1	316	
	55-69	24,5%	245	245	0	245	
	North Aegen	1,8%	18	19	1	18	
	Attica	36,8%	368	365	-3	368	
	Crete and South Aegean	8,6%	86	88	2	86	
Region	Epirus and Western Macedonia	5,5%	55	55	0	55	
	Eastern Macedonia and Thrace, Central Macedonia	22,6%	226	227	1	226	
	Peloponnese, West Greece and Ionian Island	13,2%	132	133	1	132	
	Thessaly and Central Greece	11,5%	115	113	-2	115	
Bulgaria			target	completes	diff	weighted completes	C
Target: 1	18-69	Census	1000	1000	0	1000	
	Male	50,0%	500	500	0	500	
Gender	Female	50,0%	500	500	0	500	
	18-29	17,3%	173	173	0	173	
Alter	30-39	20,3%	203	203	0	203	
	40-54	32,5%	325	325	0	325	
	55-69	29,9%	299	299	0	299	
	North Central Region	11,7%	117	121	4	117	
	North Eastern Region	13,1%	131	133	2	131	
D	North Western Region	11,0%	110	112	2	110	
Region	South Central Region	20,0%	200	203	3	200	
	South Eastern Region	14,4%	144	130	-14	144	
	South Western Region	29,8%	298	301	3	298	
Czech R		,	target	completes	diff	weighted completes	C
Target:	18-69	Census	1000	1000	0	1000	<u>_</u>
rangec							
Gender	Male	50,6%	506	506	0	506	
	Female	49,4%	494	494	0	494	
	18-29	18,3%	183	177	-6	183	
Age	30-39	20,5%	205	212	7	205	
o-	40-54	33,8%	338	330	-8	338	
	55-69	27,4%	274	281	7	274	
	Praha	12,5%	125	125	0	125	
	Středočeský	12,8%	128	127	-1	128	
	Jihočeský	6,0%	60	60	0	60	
	Plzeňský	5,5%	55	55	0	55	
	Karlovarský	2,8%	28	28	0	28	
			77	76	-1	77	
	Ústecký	7,7%					
Region	Liberecký	4,1%	41	41	0	41	
	Královéhradecký	5,1%	51	52	1	51	
	Pardubický	4,9%	49	50	1	49	
	Vysočina	4,8%	48	48	0	48	
	Jihomoravský	11,1%	111	111	0	111	
	Olomoucký	5,9%	59	59	0	59	
	Zlínský	5,5%	55	55	0	55	
	Moravskoslezský	11,3%	113	113	0	113	
Belarus			target	completes	diff	weighted completes	C
Target: 1	18-69	Census	1000	1000	0	1000	
	Male	46,0%	460	517	57	460	
Gender	Female	54,0%	540	483	-57	540	
	18-29	23,0%	230	267	37	230	
	30-39						
Age	40-54		220	272	49		
		23,0%	230	272	42	230	
		29,0%	290	328	38	230 290	
	55-69	29,0% 25,0%	290 250	328 133	38 -117	230 290 250	
	55-69 Brest Region	29,0% 25,0% 15,0%	290 250 150	328 133 117	38 -117 -33	230 290 250 150	
	55-69 Brest Region Gomel Region	29,0% 25,0% 15,0% 15,0%	290 250 150 150	328 133 117 158	38 -117 -33 8	230 290 250 150	
	55-69 Brest Region Gomel Region Grodno Region	29,0% 25,0% 15,0% 15,0% 11,0%	290 250 150 150 110	328 133 117 158 112	38 -117 -33 8 2	230 290 250 150 150	
Region	55-69 Brest Region Gomel Region	29,0% 25,0% 15,0% 15,0%	290 250 150 150	328 133 117 158	38 -117 -33 8	230 290 250 150	
Region	55-69 Brest Region Gomel Region Grodno Region Minsk City	29,0% 25,0% 15,0% 15,0% 11,0% 19,0%	290 250 150 150 110 190	328 133 117 158 112 240	38 -117 -33 8 2 50	230 290 250 150 150 110	
Region	55-69 Brest Region Grodino Region Grodino Region Minsk City Minsk Region	29,0% 25,0% 15,0% 15,0% 11,0% 19,0%	290 250 150 150 110 190	328 133 117 158 112 240 142	38 -117 -33 8 2 50 -8	230 290 250 150 150 110 190	
Region	55-59 Breat Region Gomel Region Grodno Region Minsk City Minsk Region Mogliev Region	29,0% 25,0% 15,0% 15,0% 11,0% 19,0% 15,0%	290 250 150 150 110 190 150	328 133 117 158 112 240 142 104	38 -117 -33 8 2 50 -8 -16	230 290 250 150 150 110 190 150	
Region	55-69 Brest Region Grodino Region Grodino Region Minsk City Minsk Region	29,0% 25,0% 15,0% 15,0% 11,0% 19,0%	290 250 150 150 110 190	328 133 117 158 112 240 142	38 -117 -33 8 2 50 -8	230 290 250 150 150 110 190	
Region	55-59 Breat Region Gomel Region Grodno Region Minsk City Minsk Region Mogliev Region	29,0% 25,0% 15,0% 15,0% 11,0% 19,0% 15,0%	290 250 150 150 110 190 150	328 133 117 158 112 240 142 104	38 -117 -33 8 2 50 -8 -16	230 290 250 150 150 110 190 150	
	55-59 Breat Region Gomel Region Grodno Region Minsk City Minsk Region Mogliev Region	29,0% 25,0% 15,0% 15,0% 11,0% 19,0% 15,0%	290 250 150 150 110 190 150 120 130	328 133 117 158 112 240 142 104 127	38 -117 -33 8 2 50 -8 -16 -3	230 290 250 150 150 110 190 150 120 130	
Estonia	55-98 Breat Region Gomel Region Grotino Region Mirisk City Mirisk Region Moglev Region Vitebsk Region	29,0% 25,0% 15,0% 15,0% 11,0% 19,0% 15,0% 12,0%	290 250 150 150 110 190 150 120 130	328 133 117 158 112 240 142 104 127	38 -117 -33 8 2 50 -8 -16 -3	230 290 250 150 150 110 190 130 weighted completes	C
Estonia Target:	55-69 Brest Region Gomel Region Grodno Region Minisk City Minisk Region Moglev Region Vitebsk Region	29,0% 25,0% 15,0% 15,0% 11,0% 19,0% 12,0% 13,0%	290 250 150 150 110 190 150 120 130	328 133 117 158 112 240 142 104 127	38 -117 -33 8 2 50 -8 -16 -3	230 290 250 150 150 110 190 150 120 130 weighted completes	C
Estonia	55-69 Brest Region Gomel Region Grodno Region Minsk City Minsk Region Wogliev Region Vitebsk Region 18-69 Male	29,0% 25,0% 15,0% 15,0% 11,0% 19,0% 15,0% 12,0% 13,0%	290 250 150 150 110 190 150 120 130 target 1000 460	328 133 117 158 112 240 142 104 127 completes 1000 460	38 -117 -33 8 2 50 -8 -16 -3	230 290 250 150 150 110 190 150 120 120 130 weighted completes 1000 460	c
Estonia Target:	55-69 Brest Region Gomel Region Grodno Region Mirisk City Mirisk Region Moglev Region Vitebak Region Male Bresion Male Female	29,0% 25,0% 15,0% 15,0% 11,0% 19,0% 12,0% 13,0%	290 250 150 150 110 190 150 120 130 target 1000 460 540	328 133 117 158 112 240 142 104 127 completes 1000 460 540	38 -117 -33 8 2 50 -8 -16 -3 -3	230 280 250 150 150 110 190 150 120 130 weighted completes 1000 460 540	c
Estonia Target:	55-69 Brest Region Gomel Region Grodno Region Mirisk City Mirisk Region Vitebsik Region Vitebsik Region Male Female 18-69 Male	29,0% 25,0% 15,0% 15,0% 11,0% 19,0% 12,0% 13,0% Census 46,0% 54,0% 25,0%	290 250 150 150 110 190 150 120 130 target 1000 460 540 250	328 133 117 158 112 240 142 104 127 completes 1000 460 540	38 -117 -33 8 2 50 -8 -16 -3 diff 0	230 290 250 150 150 110 190 150 120 130 weighted completes 1000 460 540 250	c
Estonia Target: *	55-69 Brest Region Gomel Region Grotino Region Minsk City Minsk Region Moglev Region Vitebsk Region 19-69 Malia Female 18-29 30-39	29,0% 25,0% 15,0% 15,0% 11,0% 19,0% 12,0% 13,0% Census 46,0% 25,0% 20,0%	290 250 150 150 110 190 150 120 130 target 1000 460 540 250 200	328 133 117 158 112 240 142 104 127 completes 1000 460 540 261 212	38 -117 -33 -8 -2 -50 -8 -16 -3 diff 0 0 11 12	230 280 250 150 150 110 190 150 120 130 weighted completes 1000 460 540 250	c
Estonia Target:	55-69 Brest Region Grodin Region Mirsk Region Mirsk Region Mirsk Region Viebek Region Viebek Region Viebek Region 18-69 Male Female 18-29 30-39 40-54	29,0% 25,0% 15,0% 15,0% 11,0% 19,0% 15,0% 12,0% 46,0% 54,0% 25,0% 30,0%	290 250 150 150 110 190 150 120 130 130 140 460 540 250 200 300	328 133 117 158 112 240 142 104 127 completes 1000 460 540 261 212 281	38 -117 -33 8 2 50 -8 -16 -3 diff 0 0 11 12 -19	230 290 250 150 150 110 190 150 120 130 weighted completes 1000 460 250 200 300	c
Estonia Target: *	55-69 Brest Region Gomel Region Grodin Region Minsk City Minsk Region Moglev Region Vitebsk Region 19-69 Male Female 18-29 30-39 40-54 55-69	29,0% 25,0% 15,0% 15,0% 11,0% 19,0% 12,0% 13,0% 12,0% 25,0% 20,0% 30,0% 25,0% 25,0%	280 250 150 150 110 190 150 120 130 120 130 140 460 540 250 200 300 250	328 133 117 158 112 240 142 104 127 completes 1000 460 540 261 212 281 246	38 -117 -33 -8 2 50 -8 -16 -3 -3 -3 -111 -12 -19 -4	230 280 250 150 150 110 190 150 120 130 weighted completes 1000 460 540 250 300 300 256	c
Estonia Target: *	55-69 Brest Region Grodin Region Mirsk Region Mirsk Region Mirsk Region Viebek Region Viebek Region Viebek Region 18-69 Male Female 18-29 30-39 40-54	29,0% 25,0% 15,0% 15,0% 11,0% 19,0% 15,0% 12,0% 46,0% 54,0% 25,0% 30,0%	290 250 150 150 110 190 150 120 130 130 140 460 540 250 200 300	328 133 117 158 112 240 142 104 127 completes 1000 460 540 261 212 261 246 80	38 -117 -33 8 2 50 -8 -16 -3 diff 0 0 11 12 -19	230 290 250 150 150 110 190 150 120 130 weighted completes 1000 460 250 200 300	c
Estonia Target: *	55-69 Brest Region Gomel Region Grodin Region Minsk City Minsk Region Moglev Region Vitebsk Region 19-69 Male Female 18-29 30-39 40-54 55-69	29,0% 25,0% 15,0% 15,0% 11,0% 19,0% 12,0% 13,0% 12,0% 25,0% 20,0% 30,0% 25,0% 25,0%	280 250 150 150 110 190 150 120 130 120 130 140 460 540 250 200 300 250	328 133 117 158 112 240 142 104 127 completes 1000 460 540 261 212 281 246	38 -117 -33 -8 2 50 -8 -16 -3 -3 -3 -111 -12 -19 -4	230 280 250 150 150 110 190 150 120 130 weighted completes 1000 460 540 250 300 300 256	c
Estonia Target: Gender	55-69 Prest Region Gomel Region Grotino Region Mirisk City Mirisk Region Moglev Region Vitebak Region Vitebak Region 18-69 Male Female 18-29 30-39 40-54 55-69 Ida-Virumaa Kesk-Eesti	29,0% 25,0% 15,0% 11,0% 19,0% 12,0% 13,0% 25,0% 30,0% 25,0% 10,0%	280 250 150 150 110 190 150 120 130 130 target 1000 540 250 300 250 100	328 133 117 158 112 240 142 104 127 completes 1000 460 540 261 212 261 246 80	38 -117 -33 -8 2 50 -8 -16 -3 -3 diff 0 0 11 12 -19 -4 -20 -5	230 290 250 150 150 110 190 150 120 130 weighted completes 1000 460 540 250 200 300 250 100	c
Estonia Target: *	55-69 Brest Region Gomel Region Grodno Region Mirisk City Mirisk Region Mogliev Region Vitebsk Region Vitebsk Region 18-69 Male Female 18-29 30-39 40-54 55-69 Idia-Virumaa Kask-Eesti Llaine-Eesti	29,0% 25,0% 15,0% 15,0% 11,0% 15,0% 15,0% 12,0% 13,0% 20,0% 20,0% 30,0% 10,0% 10,0% 10,0%	280 250 150 150 150 150 110 190 150 120 130 target 1000 460 250 200 300 250 100 100 100	328 133 117 158 112 240 142 104 127 completes 1000 460 540 261 212 221 246 80 95	38 -117 -33 8 2 2 50 -8 16 -16 -3	230 290 250 150 150 110 190 150 120 130 weighted completes 1000 460 540 250 200 300 250 100 100	c
Estonia Target: Gender	55-69 Prest Region Gomel Region Grotino Region Mirisk City Mirisk Region Moglev Region Vitebsik Region Vitebsik Region 918-69 80-89	29,0% 25,0% 15,0% 15,0% 11,0% 19,0% 12,0% 13,0% 20,0% 20,0% 20,0% 10,0%	280 250 150 150 150 110 190 150 150 120 130 target 1000 460 250 200 300 100 100 100 130 230	328 133 117 158 112 240 142 104 127 completes 1000 460 540 261 212 281 246 80 95 138 233	38 -117 -33 8 2 50 -8 -16 -3 -3 -3 -16 -3 -3 -16 -4 -20 -5 -6 -7 -7 -7 -7 -7 -7 -7 -7 -7 -7 -7 -7 -7	230 290 250 150 150 1100 1100 120 130 weighted completes 1000 460 540 250 200 300 300 100 130 130	c
Estonia Target: Gender	55-69 Brest Region Gomel Region Grotino Region Mirisk City Mirisk Region Moglev Region Vitebak Region Vitebak Region 98-69 Male Female 18-29 30-39 40-54 55-69 Ida-Virumaa Keak-Eesti Lünna-Eesti Lünna-Eesti Lünna-Eesti Lünna-Eesti Lünna-Eesti	29,0% 25,0% 15,0% 15,0% 11,0% 19,0% 12,0% 13,0% 25,0% 20,0% 30,0% 25,0% 10,0% 13,0% 23,0% 14,0%	280 250 150 150 150 150 110 190 120 130 120 130 target 1000 460 250 200 100 100 130 230 140	328 133 117 158 112 240 1142 104 127 20 mpletes 1000 460 540 261 212 281 246 80 95 138 233	38 -117 -33 8 2 2 50 -8 16 -16 -3	230 280 280 250 150 150 110 190 150 120 130 weighted completes 1000 460 540 250 200 300 250 100 100 130 230 140	c
Estonia Target: Gender	55-69 Prest Region Gomel Region Grotino Region Mirisk City Mirisk Region Moglev Region Vitebsik Region Vitebsik Region 918-69 80-89	29,0% 25,0% 15,0% 15,0% 11,0% 19,0% 12,0% 13,0% 20,0% 20,0% 20,0% 10,0%	280 250 150 150 150 110 190 150 150 120 130 target 1000 460 250 200 300 100 100 100 130 230	328 133 117 158 112 240 142 104 127 completes 1000 460 540 261 212 281 246 80 95 138 233	38 -117 -33 8 2 50 -8 -16 -3 -3 -3 -16 -3 -3 -16 -4 -20 -5 -6 -7 -7 -7 -7 -7 -7 -7 -7 -7 -7 -7 -7 -7	230 290 250 150 150 1100 1100 120 130 weighted completes 1000 460 540 250 200 300 300 100 130 130	c
Estonia Target: Gender	55-69 Brest Region Gomel Region Grotino Region Mirisk City Mirisk Region Moglev Region Vitebak Region Vitebak Region 98-69 Male Female 18-29 30-39 40-54 55-69 Ida-Virumaa Keak-Eesti Lünna-Eesti Lünna-Eesti Lünna-Eesti Lünna-Eesti Lünna-Eesti	29,0% 25,0% 15,0% 15,0% 11,0% 19,0% 12,0% 13,0% 25,0% 20,0% 30,0% 25,0% 10,0% 13,0% 23,0% 14,0%	280 250 150 150 150 150 110 190 120 130 120 130 target 1000 460 250 200 100 100 130 230 140	328 133 117 158 112 240 1142 104 127 20 mpletes 1000 460 540 261 212 281 246 80 95 138 233	38 -117 -33 8 2 2 50 -8 16 -16 -3	230 280 280 250 150 150 110 190 150 120 130 weighted completes 1000 460 540 250 200 300 250 100 100 130 230 140	c
Estonia Target: Gender Age	55-69 Brest Region Gomel Region Grotino Region Mirisk City Mirisk Region Moglev Region Vitebak Region Vitebak Region 98-69 Male Female 18-29 30-39 40-54 55-69 Ida-Virumaa Keak-Eesti Lünna-Eesti Lünna-Eesti Lünna-Eesti Lünna-Eesti Lünna-Eesti	29,0% 25,0% 15,0% 15,0% 11,0% 19,0% 12,0% 13,0% 25,0% 20,0% 30,0% 25,0% 10,0% 13,0% 23,0% 14,0%	280 250 150 150 150 150 110 190 120 130 120 130 target 1000 460 250 200 100 100 130 230 140	328 133 117 158 112 240 1142 104 127 20 mpletes 1000 460 540 261 212 281 246 80 95 138 233	38 -117 -33 8 2 2 50 -8 16 -16 -3	230 280 280 250 150 150 110 190 150 120 130 weighted completes 1000 460 540 250 200 300 250 100 100 130 230 140	c
Estonia Target: Gender	55-69 Brest Region Gomel Region Grotino Region Mirisk City Mirisk Region Moglev Region Vitebak Region Vitebak Region 98-69 Male Female 18-29 30-39 40-54 55-69 Ida-Virumaa Keak-Eesti Lünna-Eesti Lünna-Eesti Lünna-Eesti Lünna-Eesti Lünna-Eesti	29,0% 25,0% 15,0% 15,0% 11,0% 19,0% 12,0% 13,0% 25,0% 20,0% 30,0% 25,0% 10,0% 13,0% 23,0% 14,0%	280 250 150 150 150 150 110 190 120 130 120 130 target 1000 460 250 200 100 100 130 230 140	328 133 117 158 112 240 1142 104 127 20 mpletes 1000 460 540 261 212 281 246 80 95 138 233	38 -117 -33 8 2 2 50 -8 16 -16 -3	230 280 280 250 150 150 110 190 150 120 130 weighted completes 1000 460 540 250 200 300 250 100 100 130 230 140	c
Estonia Target: Gender Age	55-69 Breat Region Gomel Region Mirisk Region Mirisk Region Mogliev Region Vitebsik Region Vitebsik Region Male Female 18-29 30-39 40-54 55-69 Ida Viruma Kesk-Eesti Lähre-Eesti Lähre-Eesti Lähre-Eesti Tallin	29,0% 25,0% 15,0% 15,0% 11,0% 19,0% 12,0% 13,0% 12,0% 13,0% 25,0% 20,0% 10,0% 10,0% 10,0% 10,0% 11,0%	290 250 150 150 150 150 150 170 180 180 180 180 180 180 180 180 180 18	328 133 117 158 112 240 142 104 127 completes 1000 460 540 540 221 212 281 246 80 95 138 233 146 308	38	230 280 280 250 150 150 110 110 130 120 130 weighted completes 1000 460 540 250 200 300 250 100 100 100 130 130 130 300 230 140 300	c
Estonia Target: Gender Age	55-69 Brest Region Gomel Region Grodin Region Minsk Region Minsk Region Minsk Region Vitebsk Region Vitebsk Region 18-69 Male Male 18-29 30-39 40-54 55-69 Ida-Vitruma Kesk-Eesti Lääne-Eesti Lääne-Eesti Lääne-Eesti Pühja-Eesti Tallrin	29,0% 25,0% 15,0% 15,0% 11,0% 19,0% 15,0% 12,0% 13,0% 25,0% 20,0% 25,0% 20,0% 21,0%	280 250 150 150 150 110 190 110 190 150 120 130 130 130 460 250 200 300 250 100 130 230 100 130 230 100 140 300	328 133 117 158 112 240 142 104 127 200 460 540 261 212 281 246 80 95 138 233 146 308	38 -117 -33 8 2 50 -8 -16 -3 -3 -4 0 0 0 0 11 12 -19 -4 -4 -20 -5 8 8	230 280 250 150 150 110 190 150 120 130 weighted completes 1000 460 540 250 300 250 100 100 130 230 140 300 460	c
Estonia Target: Gender Age	55-69 Breat Region Gomel Region Mirisk Region Mirisk Region Mogliev Region Vitebsik Region Vitebsik Region Male Female 18-29 30-39 40-54 55-69 Ida Viruma Kesk-Eesti Lähre-Eesti Lähre-Eesti Lähre-Eesti Tallin	29,0% 25,0% 15,0% 15,0% 11,0% 19,0% 12,0% 13,0% 12,0% 13,0% 25,0% 20,0% 10,0% 10,0% 10,0% 10,0% 11,0%	290 250 150 150 150 150 150 170 180 180 180 180 180 180 180 180 180 18	328 133 117 158 112 240 142 104 127 completes 1000 460 540 540 221 212 281 246 80 95 138 233 146 308	38	230 280 280 250 150 150 110 110 130 120 130 weighted completes 1000 460 540 250 200 300 250 100 100 100 130 130 130 300 230 140 300	c
Estonia Target: Gender Age	55-69 Brest Region Gomel Region Grodin Region Minsk Region Minsk Region Minsk Region Vitebsk Region Vitebsk Region 18-69 Male Male 18-29 30-39 40-54 55-69 Ida-Vitruma Kesk-Eesti Lääne-Eesti Lääne-Eesti Lääne-Eesti Pühja-Eesti Tallrin	29,0% 25,0% 15,0% 15,0% 11,0% 19,0% 15,0% 12,0% 13,0% 25,0% 20,0% 25,0% 20,0% 21,0%	280 250 150 150 150 110 190 110 190 150 120 130 130 130 460 250 200 300 250 100 130 230 100 130 230 100 140 300	328 133 117 158 112 240 142 104 127 200 460 540 261 212 281 246 80 95 138 233 146 308	38 -117 -33 8 2 50 -8 -16 -3 -3 -4 0 0 0 0 11 12 -19 -4 -4 -20 -5 8 8	230 280 250 150 150 110 190 150 120 130 weighted completes 1000 460 540 250 300 250 100 100 130 230 140 300 460	c
Estonia Target: Gender Age Region Latvia Gender	55-69 Prest Region Gomel Region Grodin Region Minsk Region Minsk Region Minsk Region Vitebak Region Vitebak Region Vitebak Region Vitebak Region Vitebak Region 18-69 Maia Female 18-29 30-39 40-54 55-69 Ida-Vitruma Kesk-Eest Lääm-Eesti Ebüng-Eesti Eläme-Eesti Elüma-Eesti Põhja-Eesti Tällinn	29,0% 25,0% 15,0% 15,0% 11,0% 11,0% 12,0% 13,0% 12,0% 46,0% 54,0% 20,0% 30,0% 46,0% 10,0% 13,0% 14,0% 30,0%	280 280 150 150 150 110 180 180 180 180 180 180 180 180 18	328 133 117 158 112 240 142 104 127 completes 1000 460 540 261 212 281 246 80 95 138 233 148 308	38 -1117 -333 8 2 50 -8 -16 -3 -3 -4 0 0 0 0 11 12 -19 -4 -20 -5 8 8 8	230 280 280 250 150 150 110 110 110 150 120 130 weighted completes 1000 460 540 250 300 300 250 100 100 130 230 140 300 460 540 540 540 540 540 540 540 540 540 54	c
Estonia Target: Gender Age	55-69 Brest Region Gomel Region Grodno Region Minsk Region Minsk Region Minsk Region Vitebak Region Vitebak Region Vitebak Region 18-69 18-29 18-29 18-40 15-69 18-10 1	29.0% 15.0% 15.0% 15.0% 15.0% 15.0% 15.0% 15.0% 15.0% 15.0% 10.0% 12.0% 13.0% Consus 46.0% 54.0% 54.0% 54.0% 54.0% 54.0% 54.0% 54.0%	290 250 150 150 150 150 150 110 190 120 130 130 460 540 250 200 100 100 130 230 140 300	328 133 117 158 112 240 104 127 200 460 540 261 212 221 246 80 95 138 233 146 308	38 -1117 -33 8 8 2 50 8 -16 -3 -3 -3 -4 -17 -20 -5 8 3 6 8	230 280 280 250 150 110 190 150 120 130 weighted completes 1000 460 540 250 100 100 130 250 100 140 300 460 540 250 100 100 100 150 250 100 100 1100 1	ć
Estonia Target: Gender Age Region Latvia Gender	55-69 Breat Region Gomel Region Grotino Region Minisk City Minisk Region Minisk Region Vitebalk Region Vitebalk Region Vitebalk Region Vitebalk Region Vitebalk Region Vitebalk Region Vitebalk Region Male Female 18-29 10-30-30 10-3	29.0% (15	290 250 150 150 150 150 150 170 180 180 180 180 180 180 180 180 180 18	328 133 117 158 112 240 142 104 127 261 100 540 540 541 212 281 248 80 95 138 233 146 309	38	230 280 280 250 150 150 110 110 110 110 120 130 weighted completes 1000 460 540 250 300 300 100 1100 130 230 140 300 460 540 540 150 100 1130 130 140 130 1310	C
Estonia Target: Gender Age Region Latvia Gender	55-69 Shreat Region Gomel Region Grodno Region Minsk Region Minsk Region Minsk Region Vitebak Region Vitebak Region Vitebak Region 18-69 Ida-Vitrimaa Kesk-Easti Lääne-Easti Lääne-Easti Läüne-Easti Tallinn Male Female 18-29 30-39 40-54 55-69 Ida-Vitrimaa Kesk-Easti Läüne-Easti Läüne-Easti Tallinn	29.0% 15.0% 15.0% 15.0% 15.0% 15.0% 15.0% 15.0% 12.0% 12.0% 12.0% 12.0% 13.0% 12.0% 13.0% 12.0% 13.0% 14.0% 10.0%	290 250 150 150 150 150 150 110 190 120 130 130 250 250 250 250 250 250 250 250 250 25	328 133 117 158 112 240 1142 104 127 200 460 540 261 212 281 246 80 95 138 233 146 308	38 -117 -33 8 8 2 50 -8 -16 -3 -3 -4 0 0 0 0 111 122 -19 -4 -20 -5 8 3 6 8	230 280 280 250 150 1150 110 190 150 120 130 weighted completes 1000 460 540 250 100 100 130 230 140 300 460 540 250 1100 130 230 140 300	c
Estonia Target: Gender Age Region Latvia Gender	55-69 Peret Region Gomel Region Grotino Region Minsk Region Minsk Region Minsk Region Minsk Region Vitebsik Region 18-69 Male Female 18-29 30-39 40-54 55-69 Idal-Vitunaa Kesk-Eesti Lääne-Eesti Lääne-Eesti Lääne-Eesti Pohja-Eesti Tallirin Male Female 18-29 30-39 40-54 55-69 50-69 Center (Periga)	20.0% (15	290 250 150 150 150 150 150 110 1190 150 120 130 130 130 250 250 100 100 130 230 140 300 460 250 100 250 100 130 130 140 1300	328 133 117 158 112 240 142 104 127 261 261 212 281 246 80 95 138 233 146 308	38	230 290 250 150 150 1100 1100 1150 120 130 weighted completes 1000 460 540 250 200 300 300 250 100 130 460 540 250 1100 130 230 140 300 540 540 550 150 150 150 150 150 150 150 150 15	c
Estonia Target: Gender Age Region Latvia Gender	55-69 Brest Region Gomel Region Grodino Region Minsk City Minsk Region Moglev Region Vitebsk Region Vitebsk Region Vitebsk Region 19-59 Mala Fermale 18-29 30-39 40-54 55-69 Ida Vitruma Kesk-Eesti Lääne-Eesti Lääne-Eesti Põhja-Eesti Tallinn Male Fermale 18-29 30-39 40-54 55-69 Corter (Pieriga) East (Laigale)	29.0% 15.0% 15.0% 15.0% 15.0% 11.0% 15.0% 12.0% 12.0% 12.0% 12.0% 13.0% 12.0% 13.0% 12.0% 13.0% 12.0% 13.0% 12.0% 13.0% 12.0% 13.0% 12.0% 13.0% 14.0% 15.0% 16.0% 16.0% 16.0% 16.0% 16.0% 16.0%	290 250 150 150 150 150 110 190 110 190 120 130 130 130 250 200 200 200 250 200 300 250 100 300 250 100 300 250 100 100 130 230 140 300 460 540 250 200 100 100 130 250 160 160 160	328 133 117 158 112 240 142 104 127 281 1000 460 540 261 212 281 248 80 95 138 233 146 308	38	230 280 280 280 250 150 110 110 150 120 130 weighted completes 1000 460 540 250 100 100 130 230 140 300 240 540 540 540 540 540 540 540 540 540 5	c
Estonia Target: Gender Age	55-69 Breat Region Gomel Region Grotino Region Minsk Region Minsk Region Minsk Region Minsk Region Vitebak Region Vitebak Region Vitebak Region Vitebak Region Vitebak Region Male Famale 18-29 30-39 40-54 55-69 Idal-Viturnaa Kesk-Eesti Lähine-Eesti Lühine-Eesti Pühja-Eesti Tallirin Male Famale 18-29 30-39 40-54 55-69 Contert (*Periga) East (Lalgable) North (Vidzeme)	20.0% (5.0% (1.0%	290 250 150 150 150 150 150 110 110 1190 150 120 130 130 250 250 100 100 130 230 140 250 250 100 100 130 230 140 250 150 160 160 170 180 180 180 180 180 180 180 180 180 18	328 133 117 158 119 240 142 104 127 completes 1000 460 540 261 212 281 246 80 95 138 233 146 80 95 138 233 146 308	38	230 280 280 280 150 150 110 110 110 110 110 120 130 weighted completes 1000 460 540 250 200 300 300 300 100 130 460 540 250 180 310 250 180 180 180 180 180 180 180 180 180 18	
Estonia Target: Gender Age Region Latvia Gender	55-69 Breat Region Gomel Region Grodino Region Minisk City Minisk Region Moglev Region Vitebsk Region Vitebsk Region Vitebsk Region 19-59 Mala Fermale 18-29 30-39 40-54 55-69 Ida Vitroma Kessk-Eesti Lääne-Eesti Lääne-Eesti Lääne-Eesti Põhja-Eesti Tallim Male Fermale 18-29 30-39 40-54 55-69 Center (Pierīga) East (Laīgale) North (Vidzene) Firga	29.0% 15.0% 15.0% 15.0% 11.0% 11.0% 12.0% 12.0% 13.0% 12.0% 46.0% 46.0% 52.0% 46.0% 54.0% 52.0% 54.0% 54.0% 54.0% 55.0% 56.0%	280 280 150 150 150 110 190 110 190 120 130 130 130 130 130 130 140 150 140 150 140 150 150 150 160 160 160 170 180 180 180 180 180 180 180 180 180 18	328 133 117 158 112 240 142 104 127 281 1000 460 540 261 212 281 248 80 95 138 233 146 308	38 -1117 -333 8 8 2 50 -8 -16 -3 -3 -3 -4 -10 -20 -5 -5 8 3 6 8	230 280 280 250 150 150 110 190 150 120 130 460 540 250 100 100 130 230 148 300 460 540 250 100 130 230 148 300 148 300	c
Estonia Target: Gender Age	55-69 Breat Region Gomel Region Grotino Region Minsk Region Minsk Region Minsk Region Minsk Region Vitebak Region Vitebak Region Vitebak Region Vitebak Region Vitebak Region Male Famale 18-29 30-39 40-54 55-69 Idal-Viturnaa Kesk-Eesti Lähine-Eesti Lühine-Eesti Pühja-Eesti Tallirin Male Famale 18-29 30-39 40-54 55-69 Contert (*Periga) East (Lalgable) North (Vidzeme)	20.0% (5.0% (1.0%	290 250 150 150 150 150 150 110 110 1190 150 120 130 130 250 250 100 100 130 230 140 250 250 100 100 130 230 140 250 150 160 160 170 180 180 180 180 180 180 180 180 180 18	328 133 117 158 119 240 142 104 127 completes 1000 460 540 261 212 281 246 80 95 138 233 146 80 95 138 233 146 308	38	230 280 280 280 150 150 110 110 110 110 110 120 130 weighted completes 1000 460 540 250 200 300 300 300 100 130 460 540 250 180 310 250 180 180 180 180 180 180 180 180 180 18	

Lithuania			target	completes	diff	weighted completes	diff
Target: 1	18-69	Census	1000	1000	0	1000	0
Gender	Male	45,0%	450	457	7	450	0
Gender	Female	55,0%	550	543	-7	550	0
	18-29	21,3%	213	214	1	213	0
Age	30-39	18,5%	185	185	0	185	0
40-54	30,4%	304	303	-1	304	0	
	55-69	29,8%	298	298	0	298	0
	Vilniaus Apskritis	27,0%	270	271	1	270	0
	Kauno Apskritis	20,0%	200	202	2	200	0
	Klaipedos Apskritis	11,0%	110	110	0	110	0
	Siauliu Apskritis	10,0%	100	100	0	100	0
Region	Panevezio Apskritis	8,0%	80	79	-1	80	0
negion	Alytaus Apskritis	5,0%	50	49	-1	50	0
	Marijampoles Apskritis	5,0%	50	51	1	50	0
	Taurages Apskritis	4,0%	40	40	0	40	0
	Telsiu Apskritis	5,0%	50	48	-2	50	0
	Utenos Apskritis	5.0%	50	50	0	50	0

Latvia			target	completes	diff	weighted completes	diff
Target: 1	18-69	Census	1000	1000	0	1000	0
Gender	Male	46,0%	460	460	0	460	0
	Female	54,0%	540	540	0	540	0
Age	18-29	25,0%	250	277	27	250	0
	30-39	19,0%	190	216	26	190	0
	40-54	31,0%	310	315	5	310	0
	55-69	25,0%	250	192	-58	250	0
Region	Center (Pierīga)	16,0%	160	121	-39	160	0
	East (Latgale)	16,0%	160	113	-47	160	0
	North (Vidzeme)	11,0%	110	133	23	110	0
	Rīga	32,0%	320	353	33	320	0
	South (Zemgale)	12,0%	120	128	8	120	0
	West (Kurzeme)	13.0%	130	152	22	130	0

CROATIA

Survey method: CAPI (face-to-face)

Total population

Number of inhabitants aged 16+: 3626496

Quatas used in the sampling frame: GENDER, AGE, REGION, SETTLEMENT

REACHED SAMPLE IN COMPARISON TO THE STATISCTICS OF THE TOTAL POPULATION

	Number of respondents in the sample before weighting, %	Number of respondents in the sample after the weighting, %	
TOTAL	100	100	
GENDER			
Male	46,6	47,6	
Female	53,4	52,4	
AGE	O		
16 - 24	10,9	12,3	
25 - 34	14,1	13,9	
35 - 44	16,3	17,1	
45 - 54	16,3	13,3	
55 - 64	20,1	19,3	
65 +	22,3	23,9	
REGION	(ya a a a a a a a a a a a a a a a a a a		
Zagreb region	30,3	27,4	
Northern Croatia	16,5	16,9	
Slavonia	15,1	15,3	
Lika and Banovina	8,2	7,6	

Hrvatsko Primorje and Istra	12,2	12,2
Dalmatia	17,7	20,5

SETTLEMENT

Urban	64,3	61,9
Rural	35,7	38,1

MONTENEGRO

Survey method: CAPI (face-to-face)

Total population

Number of inhabitants aged 18+: 474903

Quatas used in the sampling frame: GENDER, AGE, REGION, SETTLEMENT

REACHED SAMPLE IN COMPARISON TO THE STATISCTICS OF THE TOTAL POPULATION -MONTENEGRO

	Number of respondents in the sample before weighting, %	Number of respondents in the sample after the weighting, %
TOTAL	1006	1006
GENDER*		
Male	50.6	49.0
Female	49.4	51.0
AGE*		
18 - 29	19.4	22.0
30 - 44	27.8	26.9
45 - 59	26.5	27.1
60+	26.2	24.0

North	26.9	28.6
Central	48.3	47.2
South	24.8	24.0

SETTLEMENT*

Urban	64.6	63.9
Rural	35.4	36.1

Source: MONSTAT, Statistical office of Montenegro, https://www.monstat.org/eng/index.php

NORTH MACEDONIA

Survey method: CAPI (face-to-face)

Total population

Number of inhabitants aged 18+: 1497013

Quatas used in the sampling frame: GENDER, AGE, NATIONALITY, REGION, SETTLEMENT

REACHED SAMPLE IN COMPARISON TO THE STATISCTICS OF THE TOTAL POPULATION -NORTH MACEDONIA

	Number of respondents in the sample before weighting, %	Number of respondents in the sample after the weighting, %
TOTAL		
GENDER*		
Male	50.9	49.8
Female	49.1	50.2
AGE*		A
18 – 29	15.5	25.3
30 – 49	35.4	39.3
50 - 64	27.5	20.9
65+	21.7	14.4
NATIONALITY*		
Macedonian	79.6	67.5
Albanian	13.1	22.0
Other nationality	6.9	10.0
REGION*		Ocument (1990) (
Skopje	34.3	29.2
Northwest + Kumanovo	20.7	24.3
Southwest	19.0	21.1
East + Central	26.0	25.4
SETTLEMENT*		
Capital city	27.2	24.0
Other cities	38.6	39.3
Rural area	34.3	36.8

 $Source: State\ Statistical\ Of fice\ of\ Republic\ of\ North\ Macedonia.$

POLAND

Survey method: CAPI (face-to-face)

Total population

Number of inhabitants aged 18+: 31311200

Quatas used in the sampling frame: GENDER, AGE, REGION, SETTLEMENT

REACHED SAMPLE IN COMPARISON TO THE STATISCTICS OF THE TOTAL POPULATION –

POPULATION –			
	Number of respondents in the sample before	Number of respondents in the sample after the	Statistics, %
	weighting, %	weighting, %	
GENDER*			
Male	47,90	47,69	47,69
Female	52,10	52,31	52,31
AGE*			
18-24	8,31	8,59	8,59
25-34	14,97	16,68	16,68
35-44	21,03	20,12	20,12
45-54	14,87	15,89	15,89
55-64	20,00	15,98	15,98
65+	20,82	22,74	22,74
REGION*			
dolnoslaskie	7,90	7,46	7,64
kujawsko-pomorskie	5,23	5,38	5,40
lubelskie	5,54	5,32	5,51
lubuskie	2,36	2,61	2,64
lodzkie	5,95	5,88	6,46
malopolskie	9,03	9,06	8,81
mazowieckie	14,77	14,58	13,97
opolskie	2,46	2,64	2,62
podkarpackie	4,92	5,13	5,55
podlaskie	3,08	3,17	3,09
pomorskie	6,05	6,27	6,01
slaskie	11,90	11,91	11,88

swietokrzyskie	3,38	3,15	3,27
warminsko-mazurskie	3,79	3,65	3,70
wielkopolskie	9,13	9,32	8,99
zachodniopomorskie	4,51	4,47	4,46
SETTLEMENT*			
Rural /village	39,90	39,58	39,48
towns do 20 tys.	12,72	12,97	12,85
towns 20-50 tys.	13,85	11,25	10,93
towns 50-100 tys.	5,74	8,07	8,27
cities 100-200 tys.	8,20	8,74	9,36
cities 200-500 tys.	8,10	7,59	7,47

11,80

11,64

Source: The data of the Central Statistical Office (GUS) 2022

11,49

BOSNIA-HERZEGOVINA

cities >500 tys.

Survey method: CAPI (face-to-face)

Total population

Number of inhabitants aged 18+: 2838458

Quotas used in the sampling frame: GENDER, AGE, REGION, SETTLEMENT TYPE

REACHED SAMPLE IN COMPARISON TO THE STATISTICS OF THE TOTAL POPULATION -BOSNIA AND HERZEGOVINA

	Number of respondents in the sample before weighting, %	Number of respondents in the sample after the weighting, %	Statistics, %
TOTAL	1050	1050	100.0
GENDER*		·	
Male	42.9	48.3	48.5
Female	57.1	51.7	51.5
AGE*			

18-24 10.5 11.4 11.3 25-34 16.0 17.8 17.8 35-44 15.5 17.2 17.3 45-54 17.9 18.9 18.9 55-64 18.3 16.9 16.9 65+ 21.8 17.7 17.8 NATIONALITY* Bosniacs 47.8 47.5 50.1 Croats 12.5 15.4 15.4 Serbs 29.8 30.8 30.7 Other nationality 10.0 6.3 3.6 REGION* Federation B&H 64.8 62.2 62.2 Republic Srpska 33.2 35.4 35.5 District Brcko 2.0 2.4 2.4 SETTLEMENT* Rural area 41.0 43.7 43.7 Urban area 59.0 56.3 56.3				
35 - 44 15.5 17.2 17.3 45 - 54 17.9 18.9 18.9 55 - 64 18.3 16.9 16.9 65 + 21.8 17.7 17.8 NATIONALITY* Bosniacs 47.8 47.5 50.1 Croats 12.5 15.4 15.4 Serbs 29.8 30.8 30.7 Other nationality 10.0 6.3 3.6 REGION* Federation B&H 64.8 62.2 62.2 Republic Srpska 33.2 35.4 35.5 District Brcko 2.0 2.4 2.4 SETTLEMENT* Rural area 41.0 43.7 43.7	18 - 24	10.5	11.4	11.3
45 - 54 17.9 18.9 18.9 55 - 64 18.3 16.9 16.9 65 + 21.8 17.7 17.8 NATIONALITY* Bosniacs 47.8 47.5 50.1 Croats 12.5 15.4 15.4 Serbs 29.8 30.8 30.7 Other nationality 10.0 6.3 3.6 REGION* Federation B&H 64.8 62.2 62.2 Republic Srpska 33.2 35.4 35.5 District Brcko 2.0 2.4 2.4 SETTLEMENT* Rural area 41.0 43.7 43.7	25 - 34	16.0	17.8	17.8
55 - 64 18.3 16.9 16.9 65 + 21.8 17.7 17.8 NATIONALITY* Bosniacs 47.8 47.5 50.1 Croats 12.5 15.4 15.4 Serbs 29.8 30.8 30.7 Other nationality 10.0 6.3 3.6 REGION* Federation B&H 64.8 62.2 62.2 Republic Srpska 33.2 35.4 35.5 District Brcko 2.0 2.4 2.4 SETTLEMENT* Rural area 41.0 43.7 43.7	35 - 44	15.5	17.2	17.3
65 + 21.8 17.7 17.8 NATIONALITY* Bosniacs 47.8 47.5 50.1 Croats 12.5 15.4 15.4 Serbs 29.8 30.8 30.7 Other nationality 10.0 6.3 3.6 REGION* Federation B&H 64.8 62.2 62.2 Republic Srpska 33.2 35.4 35.5 District Brcko 2.0 2.4 2.4 SETTLEMENT* Rural area 41.0 43.7 43.7	\$\$-	17.9	18.9	18.9
NATIONALITY* Bosniacs 47.8 47.5 50.1 Croats 12.5 15.4 15.4 Serbs 29.8 30.8 30.7 Other nationality 10.0 6.3 3.6 REGION* Federation B&H 64.8 62.2 62.2 Republic Srpska 33.2 35.4 35.5 District Brcko 2.0 2.4 2.4 SETTLEMENT* Rural area 41.0 43.7 43.7		18.3		16.9
Bosniacs 47.8 47.5 50.1 Croats 12.5 15.4 15.4 Serbs 29.8 30.8 30.7 Other nationality 10.0 6.3 3.6 REGION* Federation B&H 64.8 62.2 62.2 Republic Srpska 33.2 35.4 35.5 District Brcko 2.0 2.4 2.4 SETTLEMENT* Rural area 41.0 43.7 43.7	65 +	21.8	17.7	17.8
Croats 12.5 15.4 15.4 Serbs 29.8 30.8 30.7 Other nationality 10.0 6.3 3.6 REGION* Federation B&H 64.8 62.2 62.2 Republic Srpska 33.2 35.4 35.5 District Brcko 2.0 2.4 2.4 SETTLEMENT* Rural area 41.0 43.7 43.7	NATIONALITY*			
Serbs 29.8 30.8 30.7 Other nationality 10.0 6.3 3.6 REGION* Federation B&H 64.8 62.2 62.2 Republic Srpska 33.2 35.4 35.5 District Brcko 2.0 2.4 2.4 SETTLEMENT* Rural area 41.0 43.7 43.7	Bosniacs	47.8	47.5	50.1
Other nationality 10.0 6.3 3.6 REGION* Federation B&H 64.8 62.2 62.2 Republic Srpska 33.2 35.4 35.5 District Brcko 2.0 2.4 2.4 SETTLEMENT* Rural area 41.0 43.7 43.7	Croats	12.5	15.4	15.4
REGION* Federation B&H 64.8 62.2 62.2 Republic Srpska 33.2 35.4 35.5 District Brcko 2.0 2.4 2.4 SETTLEMENT* Rural area 41.0 43.7 43.7	Serbs	29.8	30.8	30.7
Federation B&H 64.8 62.2 62.2 Republic Srpska 33.2 35.4 35.5 District Brcko 2.0 2.4 2.4 SETTLEMENT* Rural area 41.0 43.7 43.7	Other nationality	10.0	6.3	3.6
Republic Srpska 33.2 35.4 35.5 District Brcko 2.0 2.4 2.4 SETTLEMENT* Rural area 41.0 43.7 43.7	REGION*			1,,,,,,,,,,,,,,,,,,,,,,,,,,,,,,,,,,,,,,
District Brcko 2.0 2.4 2.4	Federation B&H	64.8	62.2	62.2
SETTLEMENT* Rural area 41.0 43.7 43.7	Republic Srpska	33.2	35.4	35.5
Rural area 41.0 43.7 43.7	District Brcko	2.0	2.4	2.4
TJ./	SETTLEMENT*			
Urhan area 59.0 56.3 56.2	Rural area	41.0	43.7	43.7
30.5	Urban area	59.0	56.3	56.3

Source: Census of Bosnia and Herzegovina (2013.)

SERBIA

Survey method: CAPI (face-to-face)

Total population

Number of inhabitants aged 18+: 5801993

Quatas used in the sampling frame: GENDER, AGE, REGION, SETTLEMENT

REACHED SAMPLE IN COMPARISON TO THE STATISCTICS OF THE TOTAL POPULATION – SERBIA

	Number of	Number of	
	respondents in	respondents in	
	the sample	the sample after	Statistics, %
	before	the	
	weighting, %	weighting, %	
TOTAL			100.0
-			

GENDER*

Male	47.7	47.6	48.1
Female	52.3	52.4	51.9
AGE*			
18 - 29	17.3	18.8	16.8
30 - 39	15.5	17.1	16.8
40 - 49	15.6	16.2	16.6
50 - 65	24.5	27.3	27.9
66+	27.2	20.6	21.9
R EGION*			
Beograd	24.6	23.1	24.0
Vojvodina	26.4	26.5	26.6
Ssumadija / Zapadna	27.5	27.7	27.6
Juzna / Istocna	21.5	22.7	21.8
SETTLEMENT*			
Urban	61.0	58.5	60.1
Rural	39.0	41.5	39.9

Source:

RZS Republički zavod za statistiku, /Statistical office of Republic of Serbia, http://www.stat.gov.rs/en-US/

ALBANIA

Survey method: CAPI (face-to-face)

Number of inhabitants aged 18+: 2060324

Quatas used in the sampling frame: GENDER, AGE, REGION, SETTLEMENT

REACHED SAMPLE IN COMPARISON TO THE STATISCTICS OF THE TOTAL POPULATION -Albania

	Number of respondents in the sample before weighting, %	Number of respondents in the sample after the weighting, %
TOTAL		
GENDER*		
Male	55.7	52.1
Female	44.3	47.9
AGE*		
18 - 29	17.2	16.5
30 - 44	28	25.6
45 - 59	20.6	21.8
60+	34.3	36.1
REGION*		
North	51.2	50.4
Center	17.6	17.4
South	31.2	32.2
SETTLEMENT*		
Urban area	59.5	56.9
Rural area	40.5	43.1

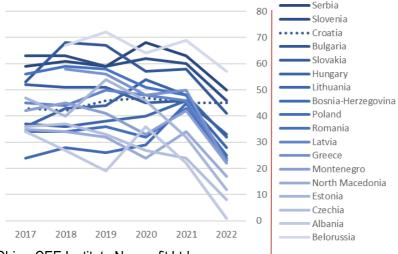
Source: INSTAT

Appendix Nr. 2. – Measuring changes in 2022

In the case of the three questions asked during the six years of the survey, there have been significant changes that have not been realized since the beginning of the survey. In case of Q1², measuring China's importance in the world only one country could keep its 2021 value (dotted line on the chart below), the others deteriorated significantly. In case of Q2³, measuring the strength of the relationship with China, four countries saw development (dotted lines), while twelve saw distancing. In case of Q3⁴, measuring the possible impact of the Belt and Road Initiative in the next 5 years, four countries saw strengthening (dotted lines), while twelve saw deteriorating opportunity. All this means that the opinion of the population of the CEE region has changed very similarly on these issues.

How has China's importance in the world changed over the last 5 years? 2017-2022





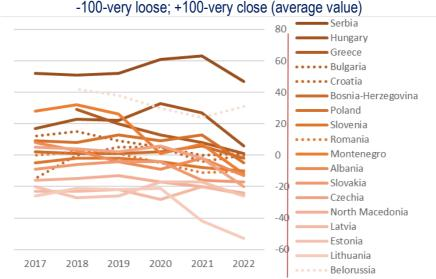
GKI - China-CEE Institute Nonprofit Ltd. survey

³ How strong do you think the relationship between China and your country?

 $^{^{\}rm 2}$ How has China's importance in the world changed over the last 5 years?

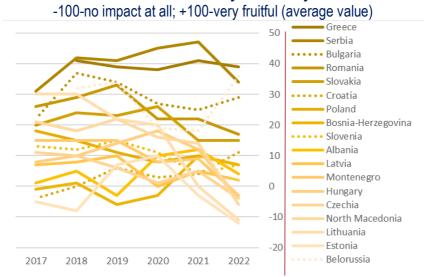
⁴ How do you consider the possible impact of the Belt and Road Initiative in the next 5 years, which aims to strengthen trade and economic relations between China and your country?

How strong do you think the relationship between China and your country?



GKI - China-CEE Institute Nonprofit Ltd. survey

How do you consider the possible impact of the Belt and Road Initiative in the next 5 years, which aims to strengthen trade and economic relations between China and your country?

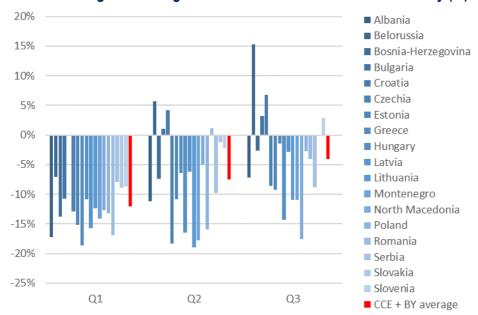


GKI - China-CEE Institute Nonprofit Ltd. survey

The graph below shows the relative changes between 2021 and 2022 in terms of the questions Q1, Q2 and Q3. In terms of Q1 the relative changes are scattering between 0 (Croatia) and -19% (Greece) with CEE + BY average of 12%. In terms

of Q2 the standard deviation of means is larger, the range of changes is between +6% (Belorussia) and -19% (Lithuania) with the region's average of -8%. Finally in terms of Q3 the range of changes is between +15% (Belorussia) and -15% (North Macedonia) with the CEE + BY average of -4%.

Relative changes in averages between 2021 and 2022 in each country (%)

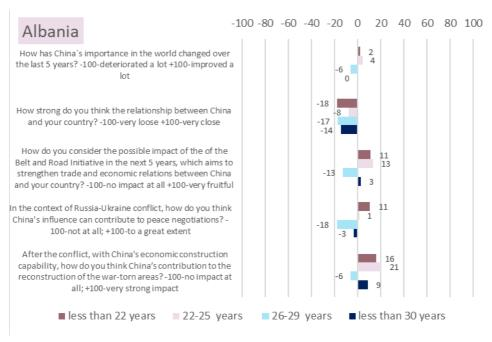


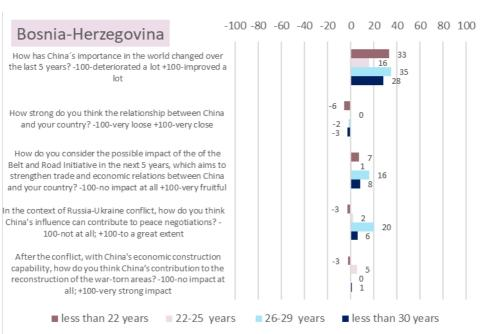
GKI - China-CEE Institute Nonprofit Ltd. survey

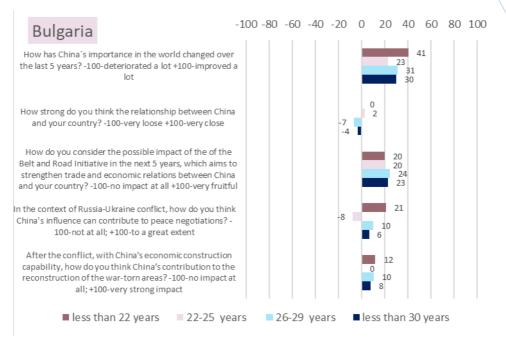
In the background of these sudden and more significant changes compared to the previous years there may be the changing assessment of China in considering the political and economic events of the past few months since the beginning of the war between Russia and Ukraine. The global fear of war escalation, the communication of the certain governments and opposition of some countries using this situation for political reasons, the influence of global and local media, all play a role in the direction of thinking. In these tense circumstances, China's role with its policy of neutrality in judging the parties responsible for the war, on the other hand the increasing tension on its own shores, which further escalates global tensions can carry messages in people's thinking which may weaken China's global role on the one hand and erode cooperation with European countries on the other. In some of the European countries (mainly the Baltic states) US influence is increasing and also other tensions can be read for example between Lithuania and China. Critical voices became louder in connection with Belt and Road projects because of overpricing and debt sustainability concerns. All these processes together worsen

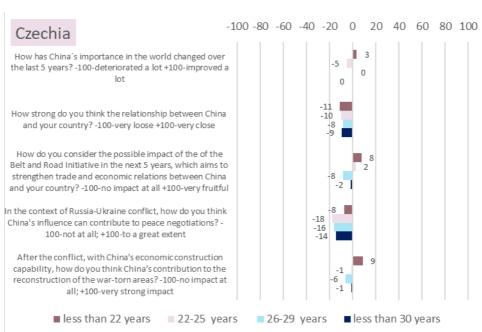
the perception of China on the one hand as a whole and on the other hand in terms of the relationship with the CEE countries.

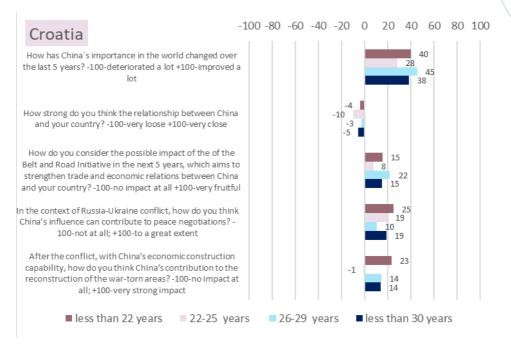
Appendix Nr. 3. – Comparing the answers of the under 30 years old age group

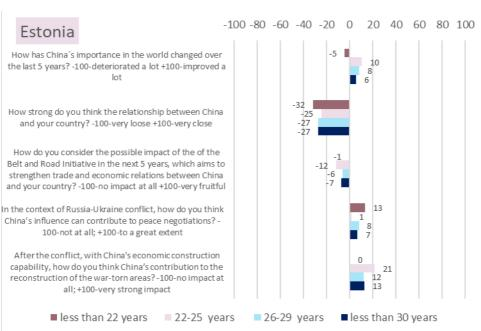


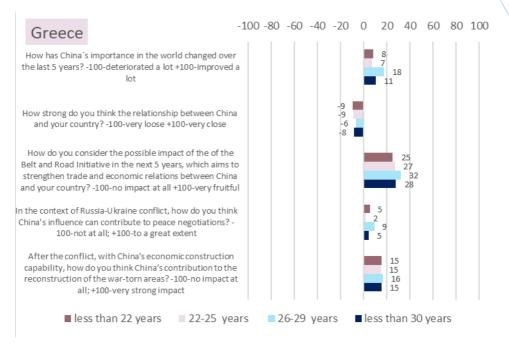


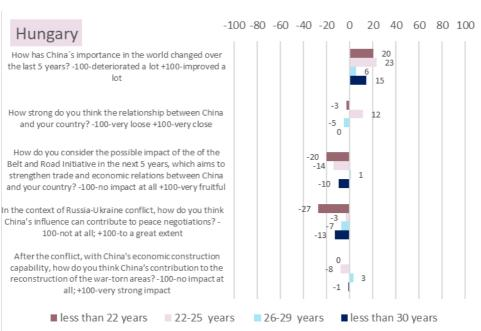


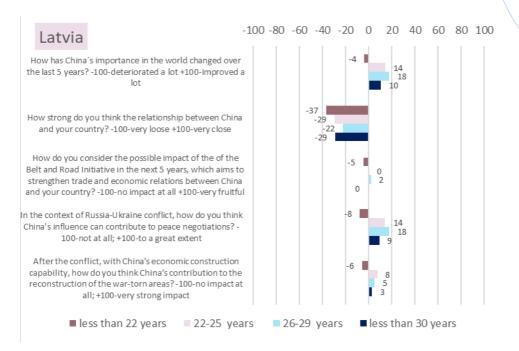


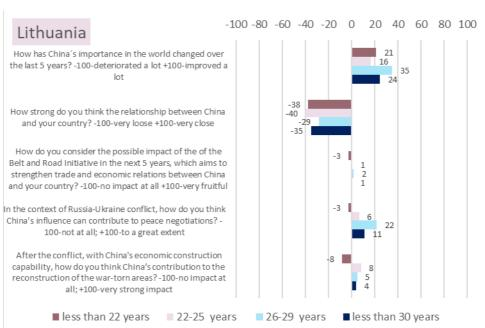


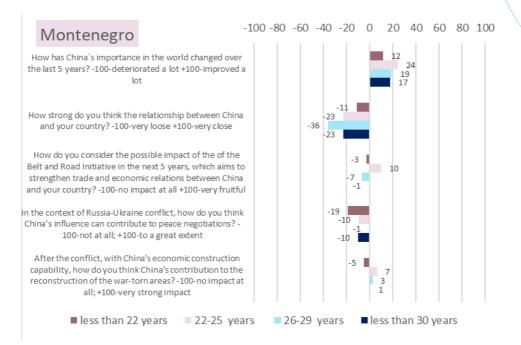


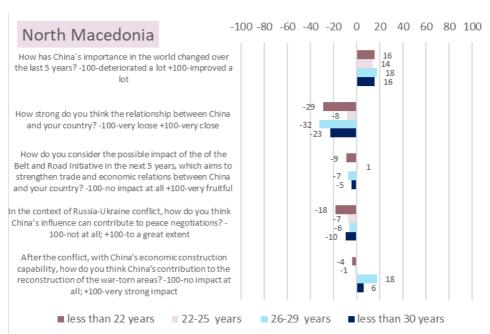


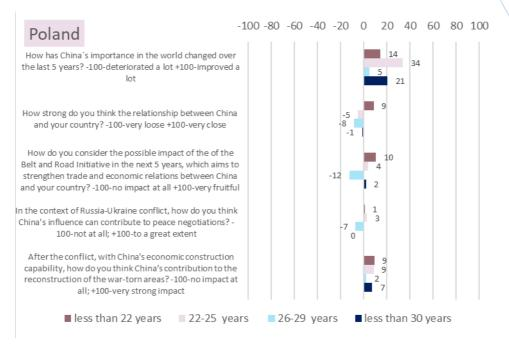


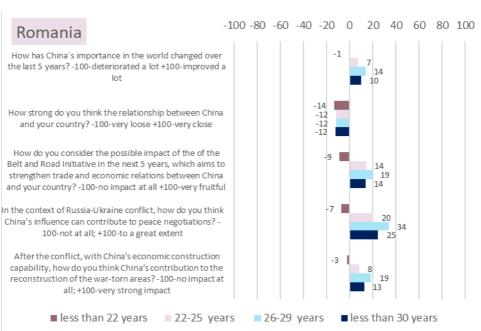


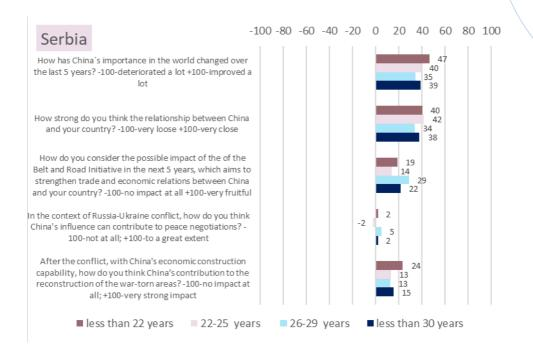














How has China's importance in the world changed over the last 5 years? -100-deteriorated a lot +100-improved a lot

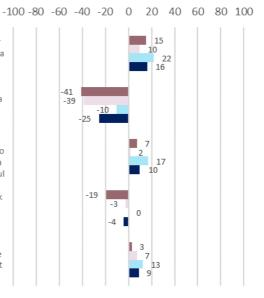
How strong do you think the relationship between China and your country? -100-very loose +100-very close

How do you consider the possible impact of the of the Belt and Road Initiative in the next 5 years, which aims to strengthen trade and economic relations between China and your country? -100-no impact at all +100-very fruitful

In the context of Russia-Ukraine conflict, how do you think China's influence can contribute to peace negotiations? -100-not at all; +100-to a great extent

After the conflict, with China's economic construction capability, how do you think China's contribution to the reconstruction of the war-torn areas? -100-no impact at all; +100-very strong impact





■ less than 30 years

26-29 years

